



US00D552006S

(12) **United States Design Patent**
Philcox et al.

(10) **Patent No.:** **US D552,006 S**

(45) **Date of Patent:** **** Oct. 2, 2007**

(54) **JEWELRY PIN**

(76) Inventors: **Brian Philcox**, 250 Scarborough Golf Club Road, Toronto, Ontario (CA), M1J 3G8; **Bonnie Buxton**, 250 Scarborough Golf Road, Toronto, Ontario (CA), M1J 3G8

(**) **Term:** **14 Years**

(21) **Appl. No.:** **29/160,806**

(22) **Filed:** **May 17, 2002**

(51) **LOC (8) Cl.** **40-01**

(52) **U.S. Cl.** **D11/40**

(58) **Field of Classification Search** D11/40-49,
D11/51-53, 55-56, 60, 63-70, 75-78, 89-91,
D11/3-5, 27; 63/3, 12-13, 14.1, 20, 26-28,
63/32

See application file for complete search history.

(56) **References Cited**

U.S. PATENT DOCUMENTS

D8,786 S * 11/1875 Beam D11/75
D120,611 S * 5/1940 Boucher D11/74
D129,851 S * 10/1941 Philippe D11/77

D164,954 S * 10/1951 Philippe D11/77
D169,607 S * 5/1953 Katz D11/77
D285,501 S * 9/1986 Kirk D11/40
D295,027 S * 4/1988 Malone D11/75
D335,104 S * 4/1993 Coleman D11/79
D378,904 S * 4/1997 Sciuto D11/66
D394,822 S * 6/1998 Swenson et al. D11/77
D428,354 S * 7/2000 Olofsson D11/40

* cited by examiner

Primary Examiner—Cathy Anne MacCormac

(74) *Attorney, Agent, or Firm*—Cynthia J. Ledgley

(57) **CLAIM**

The ornamental design for a jewelry pin, as shown and described.

DESCRIPTION


FIG. 1 is a perspective view of a jewelry pin showing our new design; and,

FIG. 2 is a front view thereof.

The top, bottom, sides and back are not being claimed.

The broken lines shown in FIGS. 1 and 2 are for environmental purposes only and form no part of the claimed design.

1 Claim, 1 Drawing Sheet



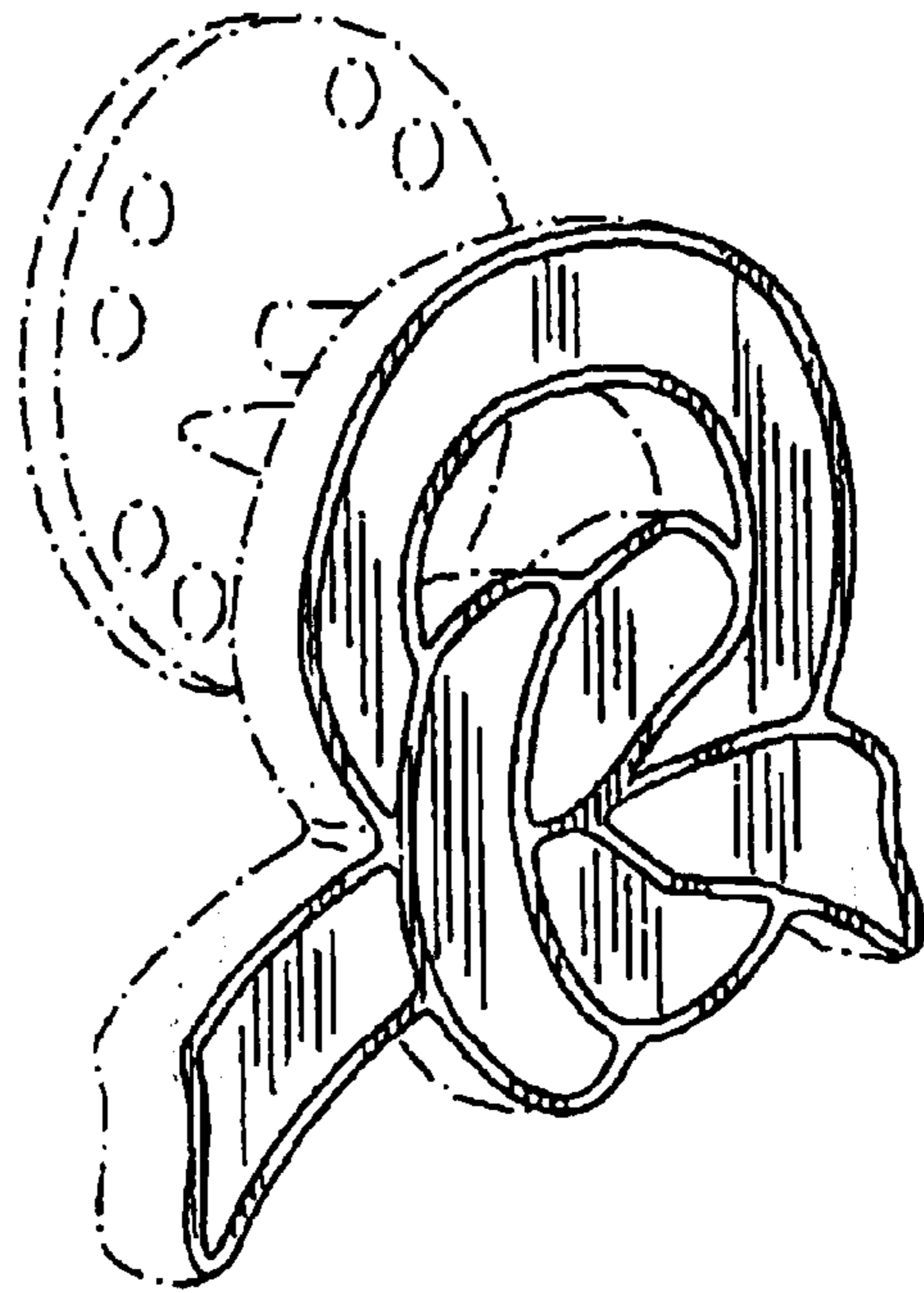


FIG. 1

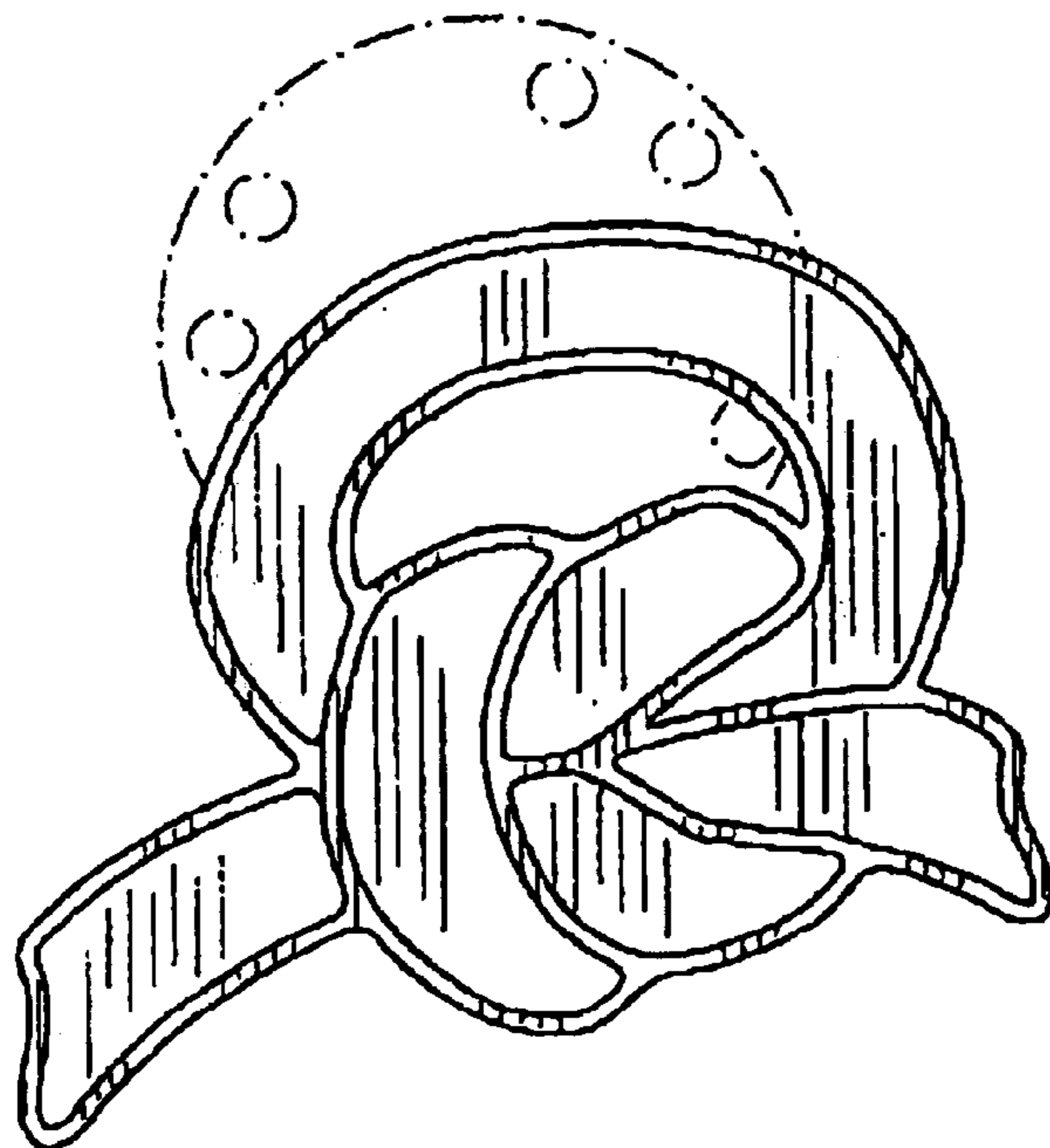


FIG. 2