



US00D549724S

(12) **United States Design Patent**
Niijima

(10) **Patent No.:** **US D549,724 S**

(45) **Date of Patent:** **** Aug. 28, 2007**

(54) **COMPUTER GENERATED IMAGE FOR A DISPLAY PANEL OR SCREEN**

(75) Inventor: **Makoto Niijima**, Tokyo (JP)

(73) Assignee: **Sony Corporation**, Tokyo (JP)

(**) Term: **14 Years**

(21) Appl. No.: **29/242,410**

(22) Filed: **Nov. 10, 2005**

(51) **LOC (8) Cl.** **14-04**

(52) **U.S. Cl.** **D14/491; D14/495**

(58) **Field of Classification Search** D14/485-95;
D18/24-33; D19/6; D20/11, 25, 31; 715/700-867,
715/973-7

See application file for complete search history.

(56) **References Cited**

U.S. PATENT DOCUMENTS

D270,271 S *	8/1983	Steele	D18/27
4,876,657 A *	10/1989	Saito et al.	715/753
D396,456 S *	7/1998	Bier	D14/489
D422,990 S *	4/2000	Bright et al.	D14/493
D424,041 S	5/2000	Tambata		
6,169,544 B1 *	1/2001	Onoda	715/723
D444,794 S	7/2001	Nashida et al.		
D453,167 S	1/2002	Hasegawa et al.		
D463,445 S *	9/2002	Hoxie et al.	D14/495
6,788,987 B2 *	9/2004	Slechta et al.	700/106
6,931,288 B1 *	8/2005	Lee et al.	700/86
D512,726 S *	12/2005	Hernandez et al.	D14/489

2002/0051009 A1 *	5/2002	Ida et al.	345/723
2003/0202004 A1 *	10/2003	Lin	345/716
2004/0113944 A1 *	6/2004	Kawamura	345/744
2005/0166154 A1 *	7/2005	Wilson et al.	715/751

FOREIGN PATENT DOCUMENTS

EM 000415286-0011 * 11/2005

* cited by examiner

Primary Examiner—Robin Webster

Assistant Examiner—Karen E. Kearney

(74) *Attorney, Agent, or Firm*—Rader, Fishman & Grauer PLLC

(57) **CLAIM**

The ornamental design for a computer generated image for a display panel or screen, as shown and described.

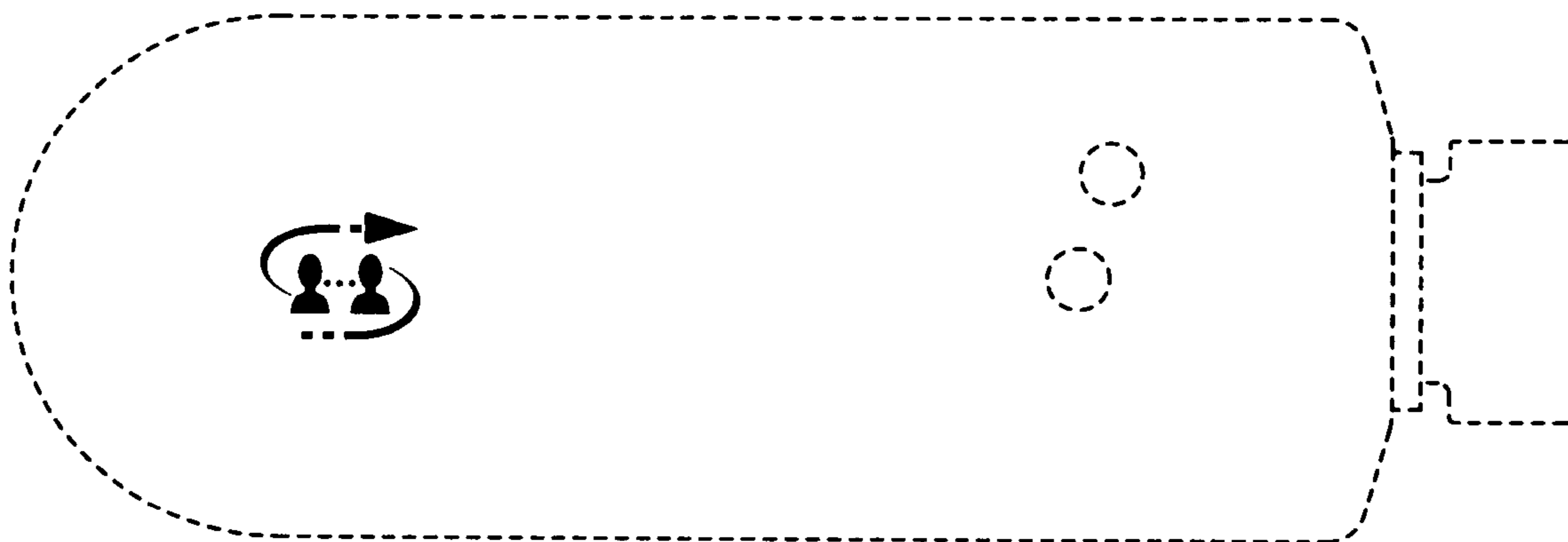
DESCRIPTION

FIG. 1 is a front elevational view of a computer generated image for a display panel or screen showing my new design; FIG. 2 is a front elevational view of a second image thereof; FIG. 3 is a front elevational view of a third image thereof; and,

FIG. 4 is a front elevational view of a fourth image thereof.

The broken line showing of a portion of a display panel or screen is for illustrating environmental structure and forms no part of the claimed design.

1 Claim, 4 Drawing Sheets



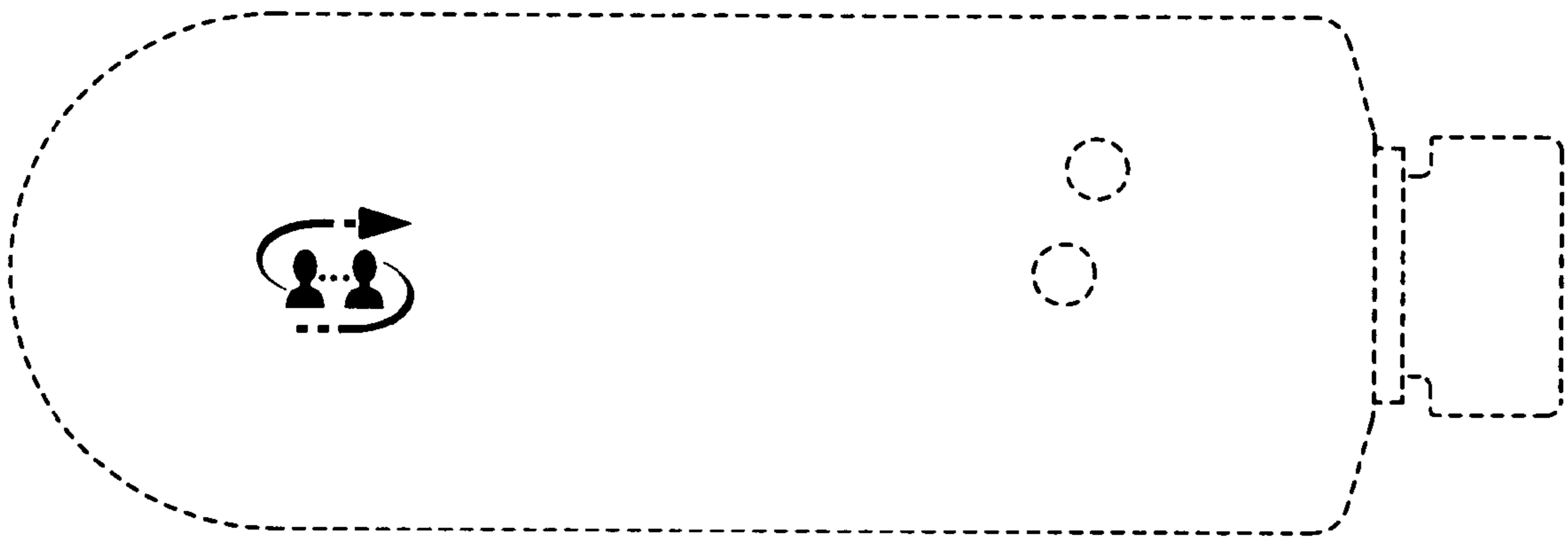


FIG. 1

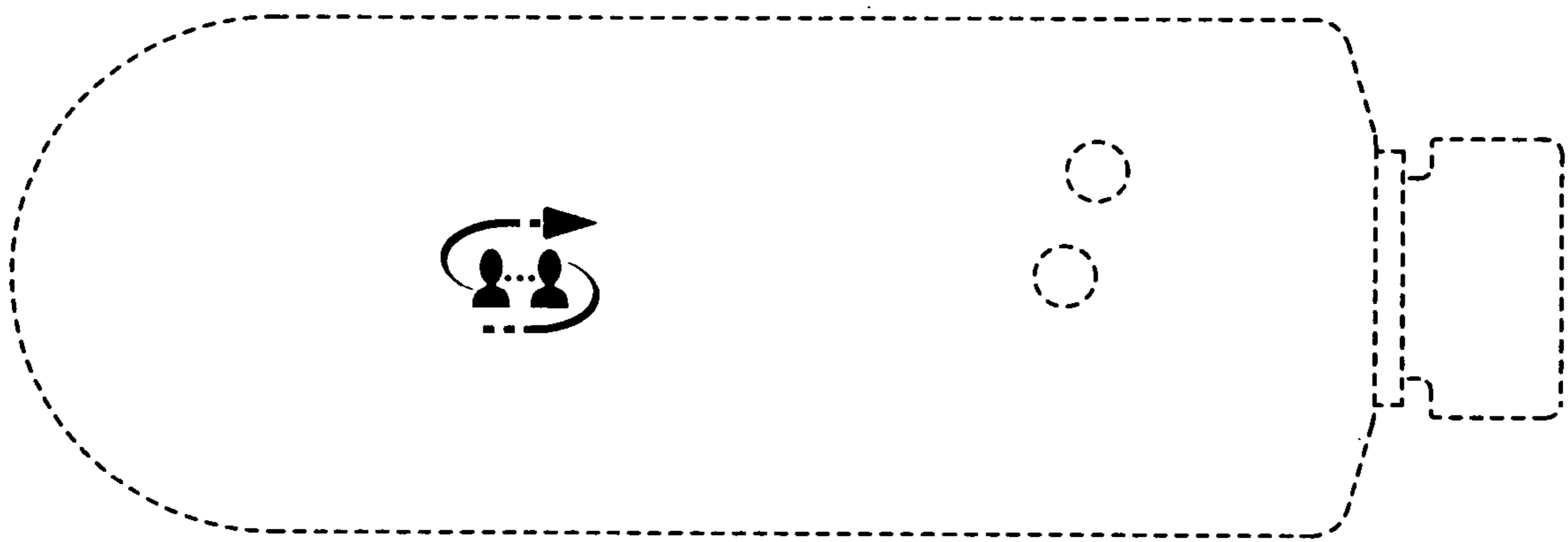


FIG. 2

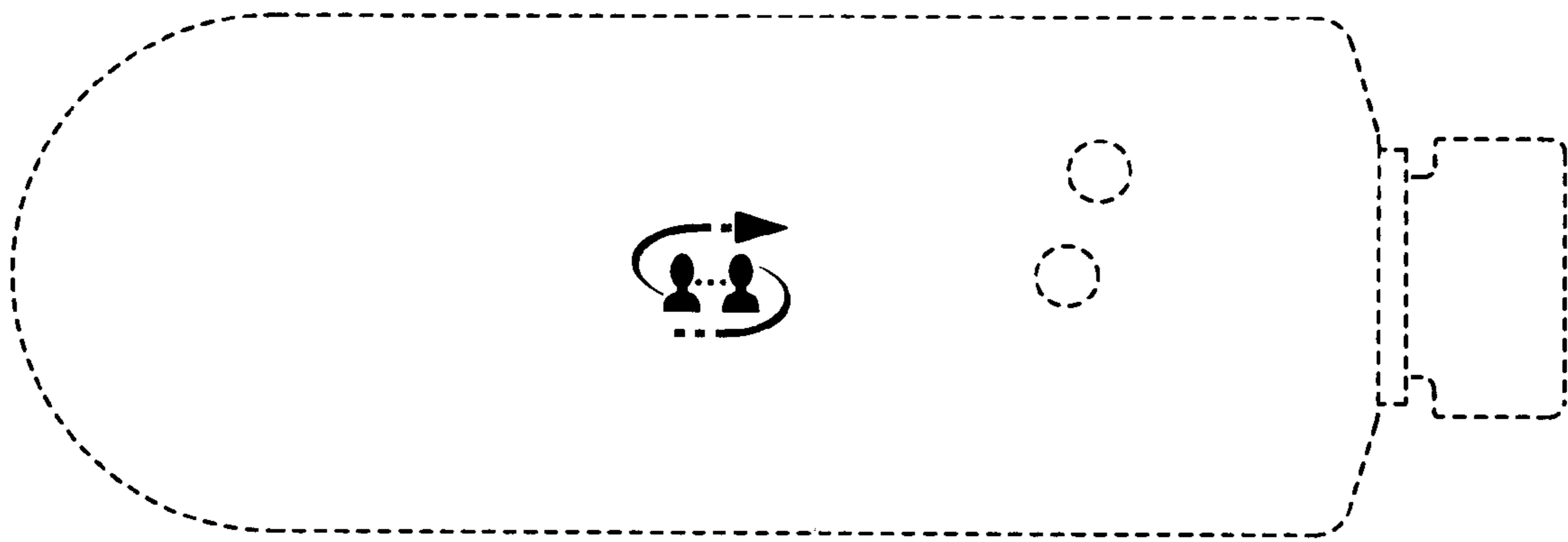


FIG. 3




FIG. 4