



US00D544792S

(12) **United States Design Patent**
Camarella

(10) **Patent No.:** **US D544,792 S**

(45) **Date of Patent:** **** Jun. 19, 2007**

(54) **BAG HOLDER**

(76) Inventor: **Peter Camarella**, 811 Hall St.,
Mamaroneck, NY (US) 10543

(**) Term: **14 Years**

(21) Appl. No.: **29/275,666**

(22) Filed: **Jan. 3, 2007**

(51) **LOC (8) Cl.** **09-07**

(52) **U.S. Cl.** **D9/434; D9/455**

(58) **Field of Classification Search** D9/455,
D9/434; D8/356, 315, 300; D3/201; 294/159,
294/158, 137; 224/925; D22/149

See application file for complete search history.

(56) **References Cited**

U.S. PATENT DOCUMENTS

D356,261 S *	3/1995	Miceli, Jr.	D9/455
D423,348 S *	4/2000	Le Roux	D9/434
D466,014 S *	11/2002	Le Roux	D9/434
D483,668 S *	12/2003	Le Roux	D9/434
D523,515 S *	6/2006	Hacker	D22/149

* cited by examiner

Primary Examiner—Robert M. Spear

Assistant Examiner—Susan Bennett Hattan

(74) *Attorney, Agent, or Firm*—Lilling & Lilling, PLLC

(57) **CLAIM**

The ornamental design for a bag holder, as shown and described.

DESCRIPTION

FIG. 1 is a perspective view of my new and novel design of a bag holder;

FIG. 2 is a front view of my new and novel design of a bag holder, the back view being a mirror image thereof;

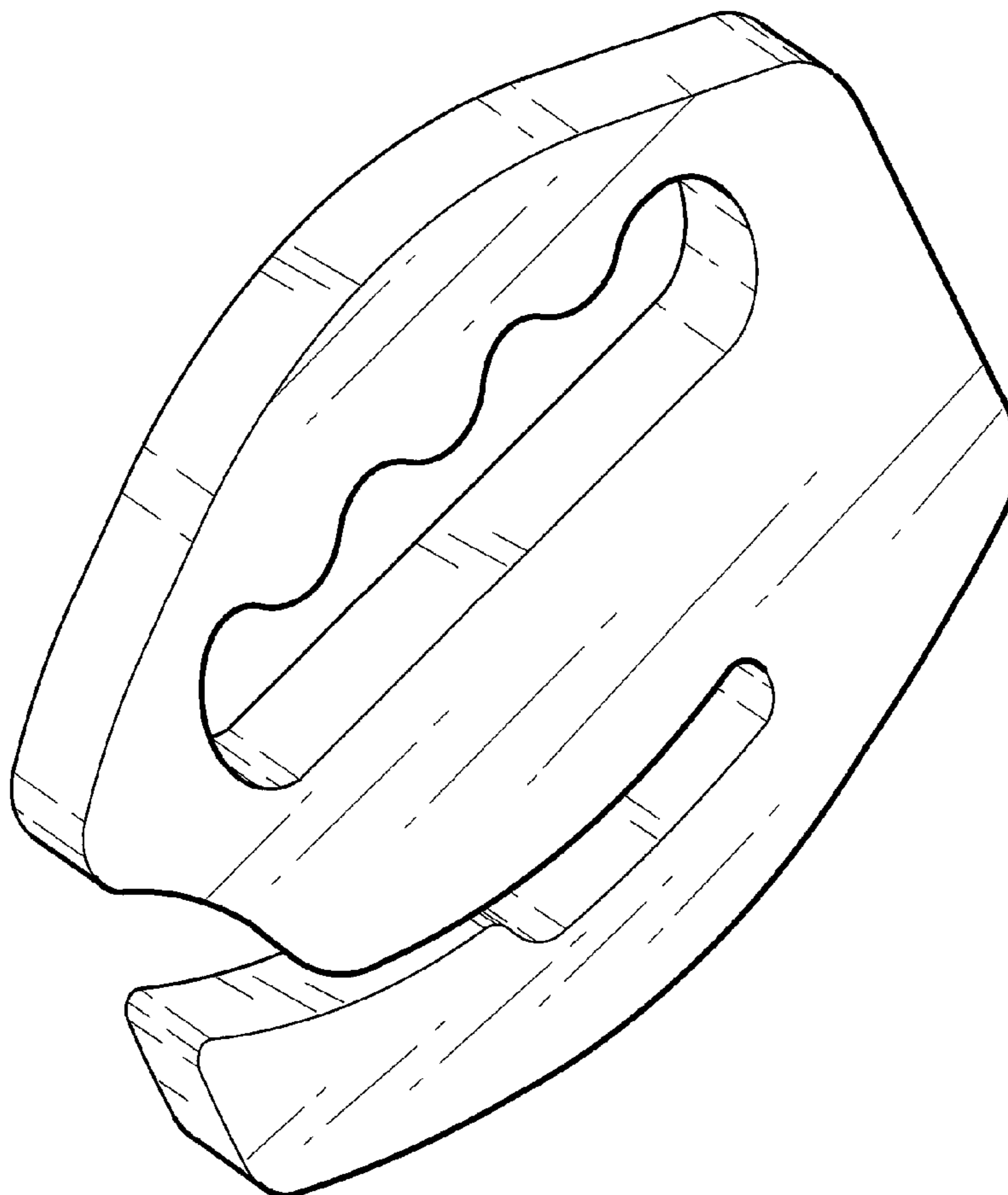
FIG. 3 is a top view of my new and novel design of a bag holder;

FIG. 4 is a left side view of my new and novel design of a bag holder;

FIG. 5 is a right side view of my new and novel design of a bag holder; and,

FIG. 6 is a bottom view of my new and novel design of a bag holder.

1 Claim, 2 Drawing Sheets



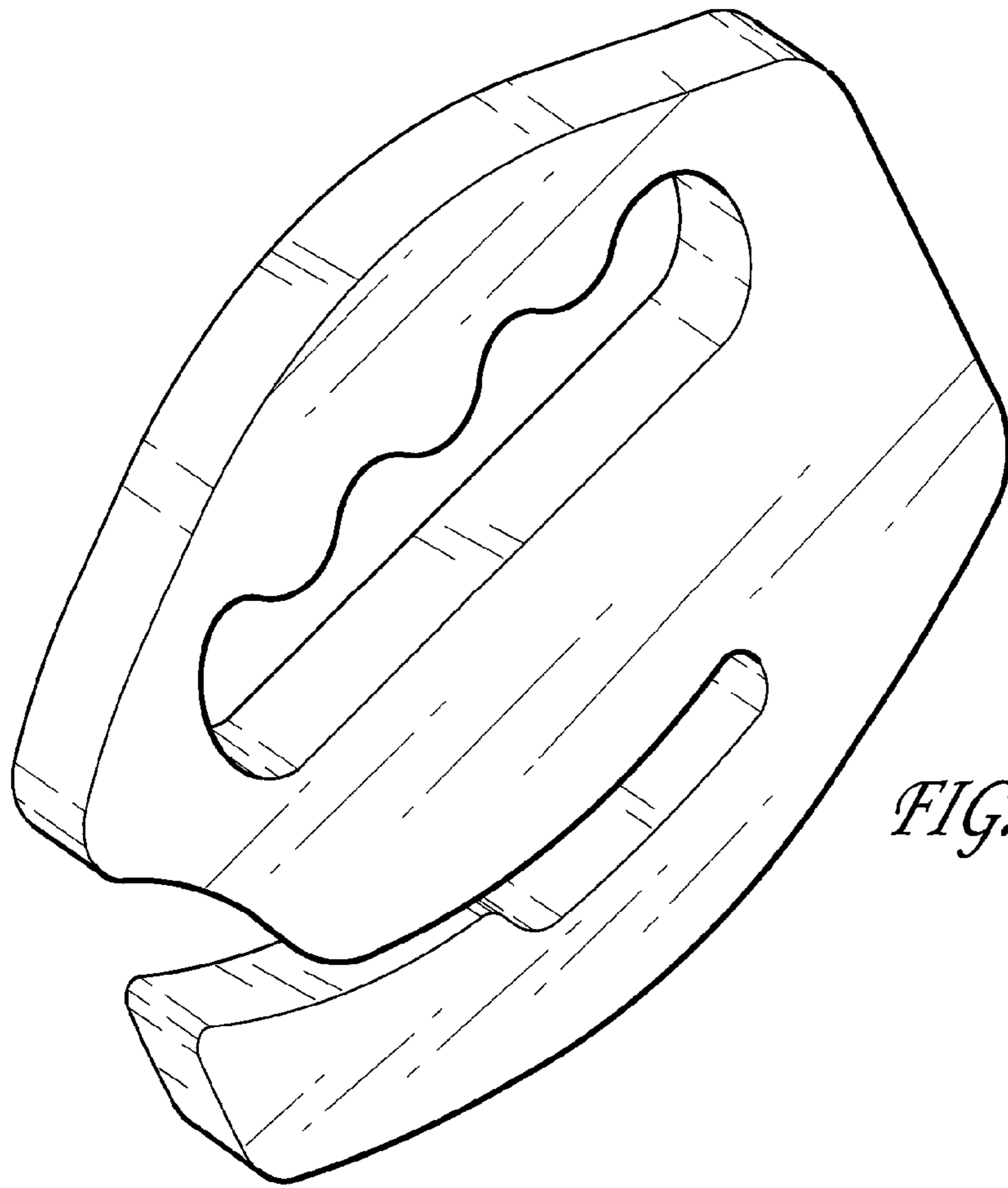


FIG. 1

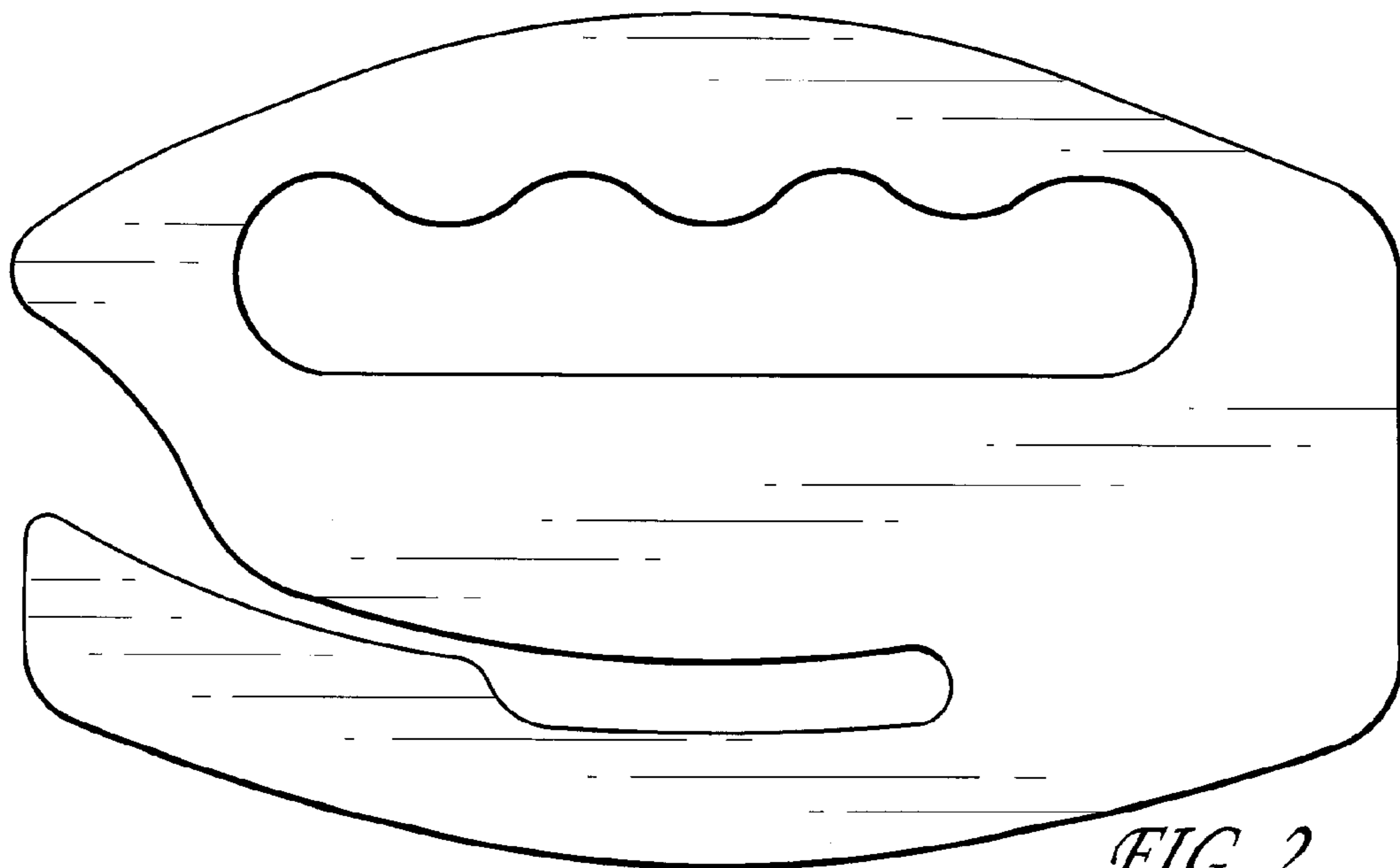


FIG. 2

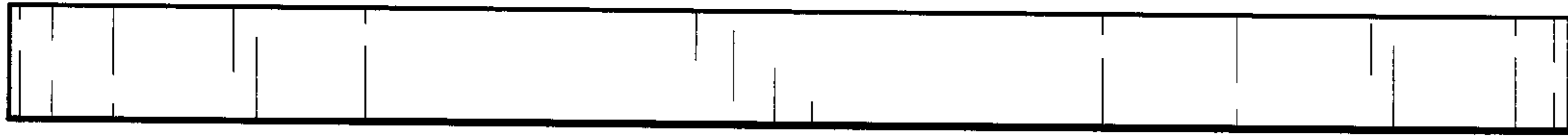


FIG. 3




FIG. 4

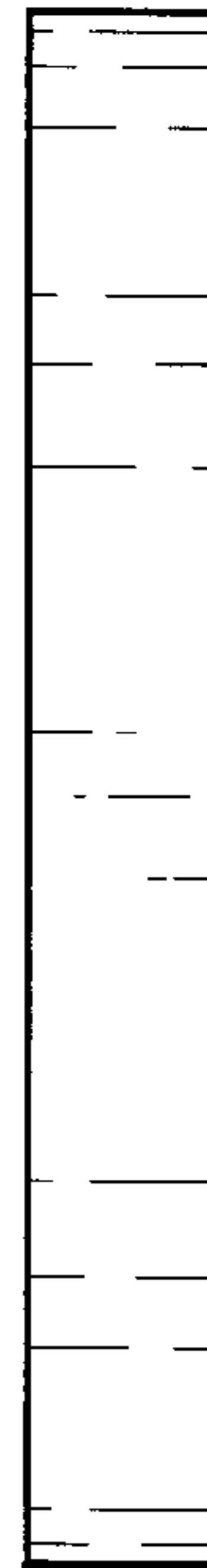


FIG. 5



FIG. 6