



US00D544787S

(12) **United States Design Patent**  
**Dash**

(10) **Patent No.:** **US D544,787 S**

(45) **Date of Patent:** **\*\* Jun. 19, 2007**

(54) **CAR-SHAPED CLIP**

(75) Inventor: **Jeffrey Dash**, Elmwood Park, NJ (US)

(73) Assignee: **Direct Medical Resources, Inc.**,  
Clifton, NJ (US)

(\*\*) Term: **14 Years**

(21) Appl. No.: **29/268,841**

(22) Filed: **Nov. 13, 2006**

(51) **LOC (8) Cl.** ..... **08-08**

(52) **U.S. Cl.** ..... **D8/395**

(58) **Field of Classification Search** ..... D8/356,  
D8/371, 394-396; D19/65; 24/22, 67 R,  
24/20 S, 115 R, 546, 563, 910, 343, 67.9;  
248/74.2, 215, 227.1, 49, 300, 301, 316.7,  
248/51, 489

See application file for complete search history.

(56) **References Cited**

**U.S. PATENT DOCUMENTS**

- D292,595 S \* 11/1987 Tanaka ..... D12/417
- D405,808 S \* 2/1999 Bankier ..... D15/78
- D412,343 S \* 7/1999 Offenauer ..... D19/65
- D445,834 S \* 7/2001 Huang ..... D8/395

- D477,364 S \* 7/2003 Tsai ..... D8/395
- D478,628 S \* 8/2003 Sheldon et al. .... D8/395
- D497,183 S \* 10/2004 Chiu ..... D19/65
- D528,902 S \* 9/2006 Mandel ..... D8/395

\* cited by examiner

*Primary Examiner*—Louis S. Zarfes

*Assistant Examiner*—John Windmuller

(74) *Attorney, Agent, or Firm*—Carr & Ferrell LLP

(57) **CLAIM**

The ornamental design for a car-shaped clip, as shown and described.

**DESCRIPTION**

FIG. 1 is a top front right perspective view of a car-shaped clip showing my new design;

FIG. 2 is a top plan view thereof;

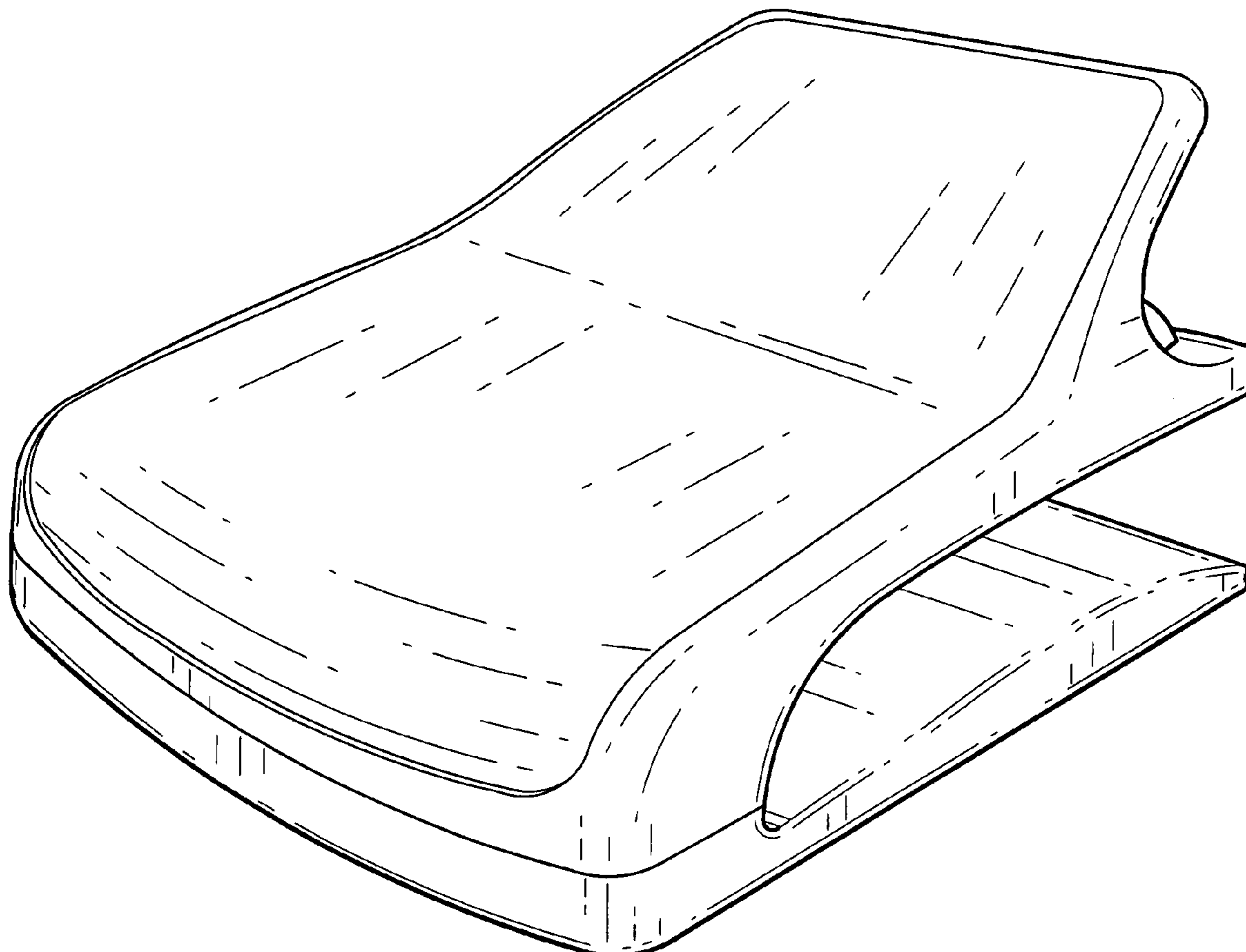
FIG. 3 is a bottom plan view thereof;

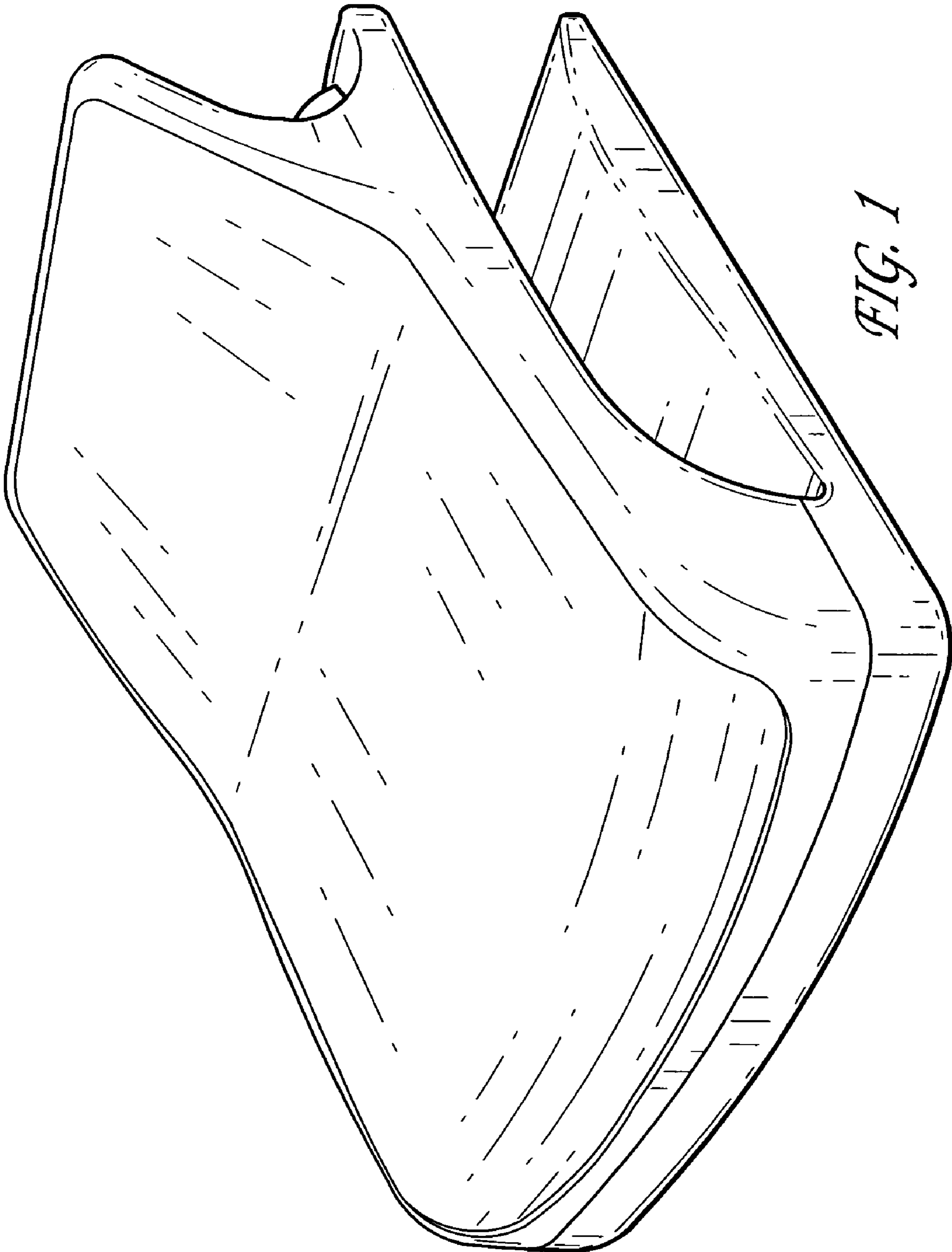
FIG. 4 is a front elevational view thereof;


FIG. 5 is a rear elevational view thereof; and,

FIG. 6 is a right side elevational view thereof, the left side elevational view being a mirror image thereof.

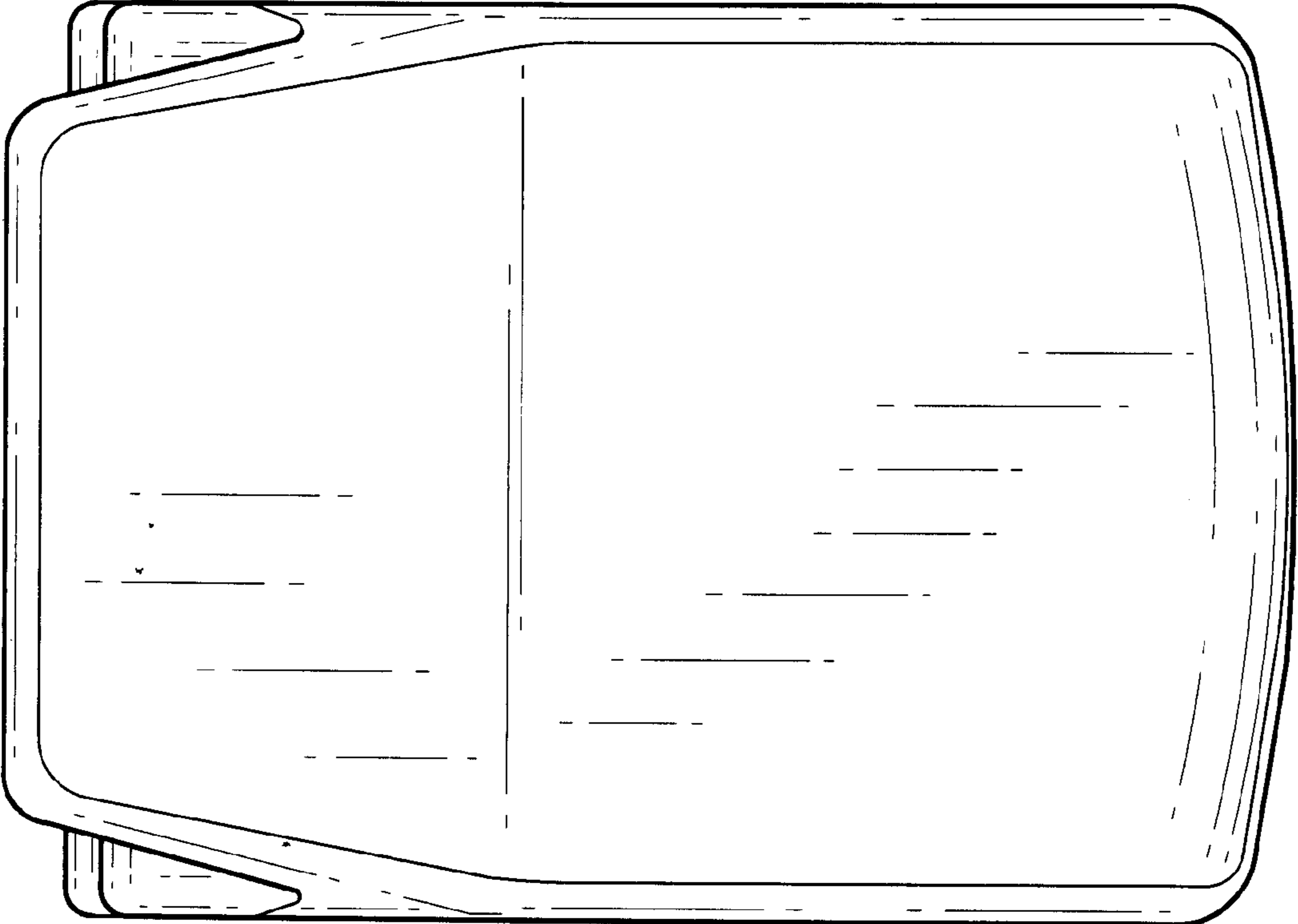
**1 Claim, 3 Drawing Sheets**



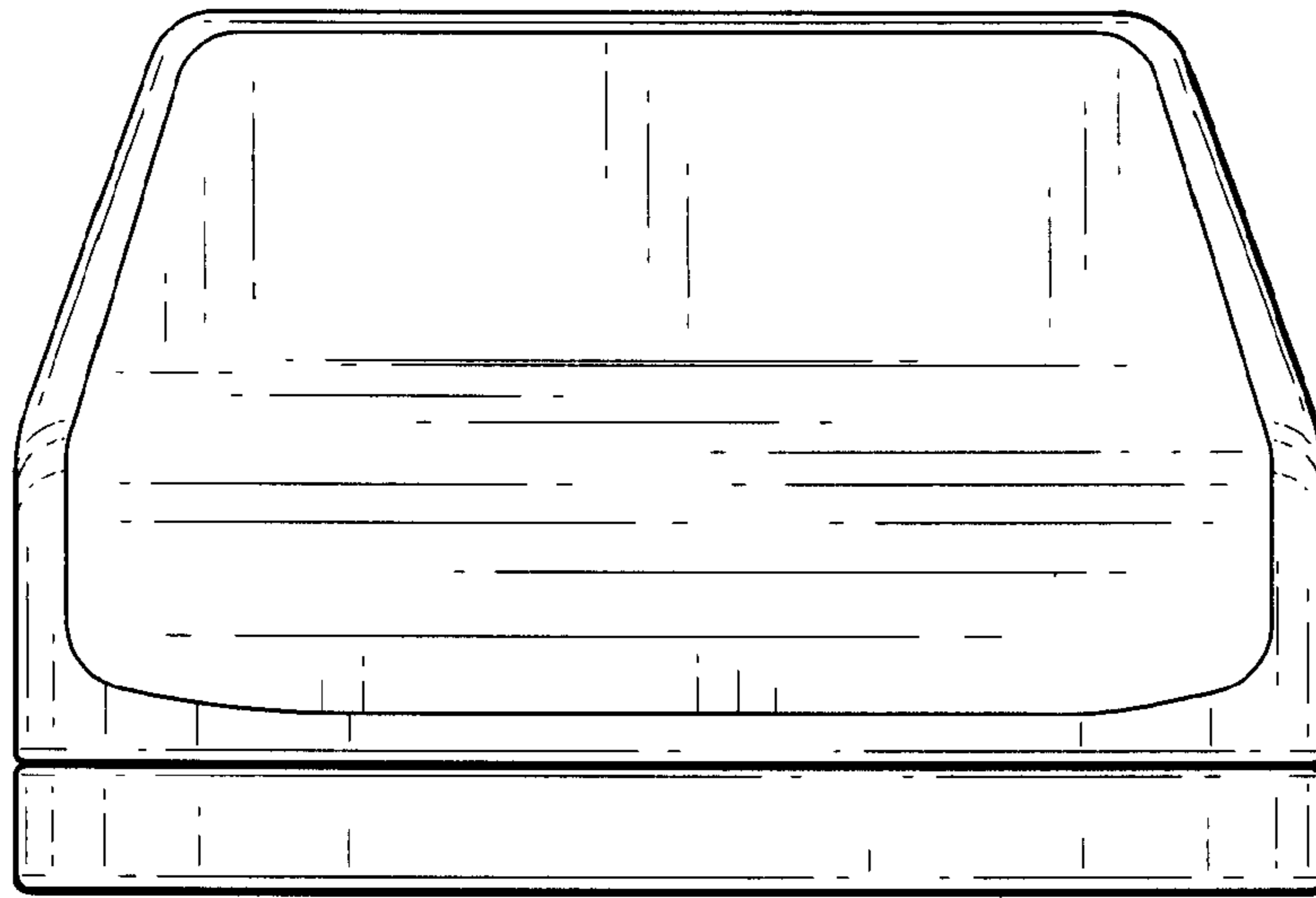




*FIG. 3*



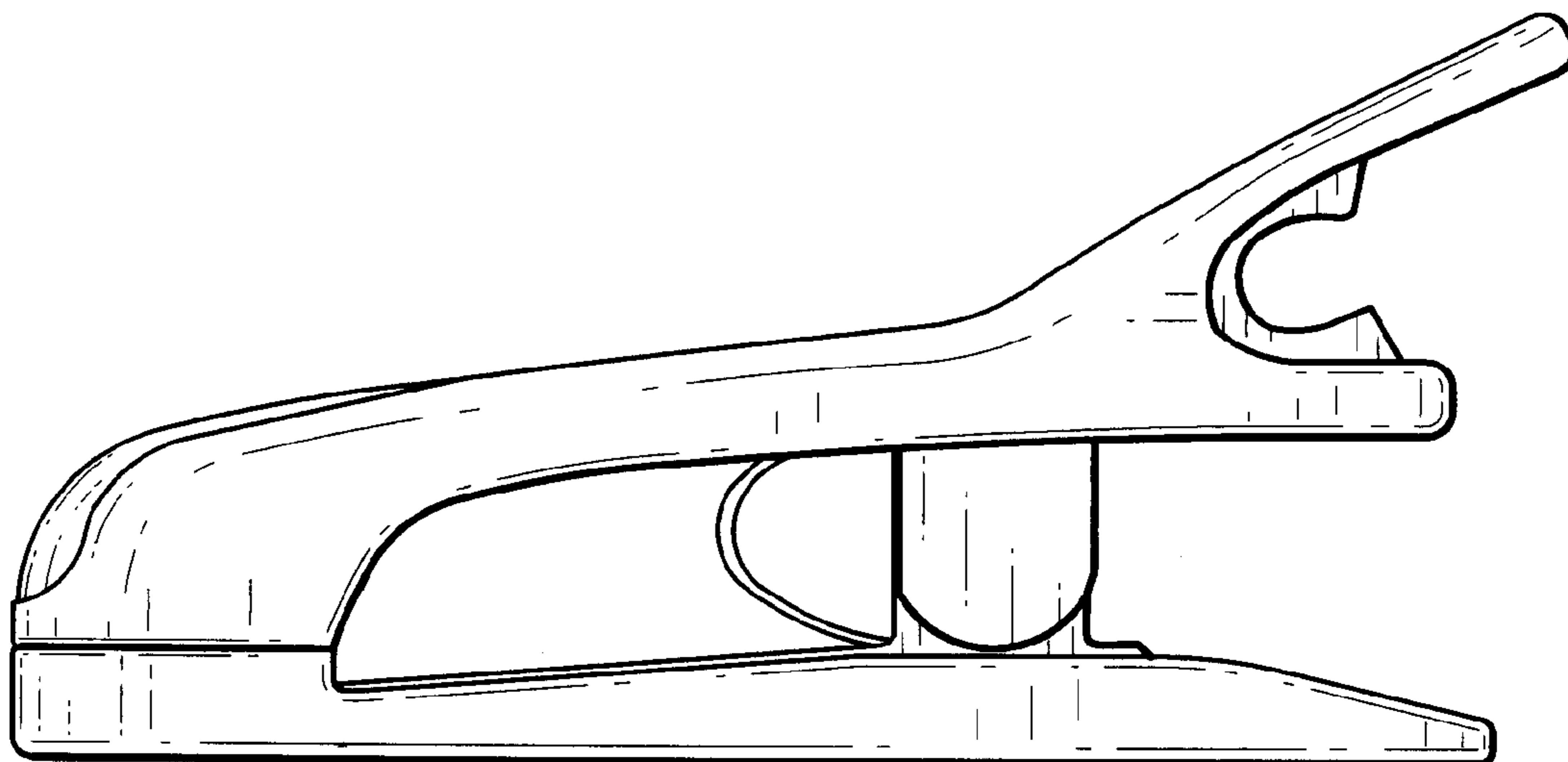
*FIG. 2*



*FIG. 4*



*FIG. 5*



*FIG. 6*