

US00D543479S

(12) **United States Design Patent**
Schumacher

(10) **Patent No.:** **US D543,479 S**

(45) **Date of Patent:** **** May 29, 2007**

(54) **JEWELRY SETTING**

(76) Inventor: **Bernard R. Schumacher**, 806 Munich Dr., Bismarck, ND (US) 58504

(**) Term: **14 Years**

(21) Appl. No.: **29/238,033**

(22) Filed: **Sep. 12, 2005**

Related U.S. Application Data

(62) Division of application No. 29/196,814, filed on Jan. 7, 2004, now Pat. No. Des. 527,672.

(51) **LOC (8) Cl.** **11-01**

(52) **U.S. Cl.** **D11/91**

(58) **Field of Classification Search** D11/1,
D11/2, 6-12, 16, 26-28, 34-43, 47, 75, 79,
D11/89-83; 63/1.11-14, 0.1, 20, 22, 23, 26-33
See application file for complete search history.

(56) **References Cited**

U.S. PATENT DOCUMENTS

- 53,578 A * 4/1866 Godfrey 54/42.1
- D67,081 S * 4/1925 Grossman D11/35
- D74,105 S * 12/1927 Gaertner D11/90

- D79,278 S * 8/1929 Blanchard D11/35
- D115,300 S * 6/1939 Reich D11/31
- 5,437,167 A * 8/1995 Ambar 63/32
- D415,977 S * 11/1999 Itzkowitz D11/34
- D436,883 S * 1/2001 Versace D11/26

* cited by examiner

Primary Examiner—Doris Clark

Assistant Examiner—Michael Pratt

(74) *Attorney, Agent, or Firm*—McGuireWoods LLP

(57) **CLAIM**

I claim the ornamental design for a jewelry setting, as shown.

DESCRIPTION

FIG. 1 is a side elevation view of a jewelry setting showing my new design;

FIG. 2 is a front elevation view thereof;


FIG. 3 is a top plan view thereof;

FIG. 4 is a bottom plan view thereof; and,

FIG. 5 is a perspective view thereof.

The subject matter shown with dashed lines or not shown in the below described Figures, including interior surfaces, forms no part of the claimed invention.

1 Claim, 1 Drawing Sheet



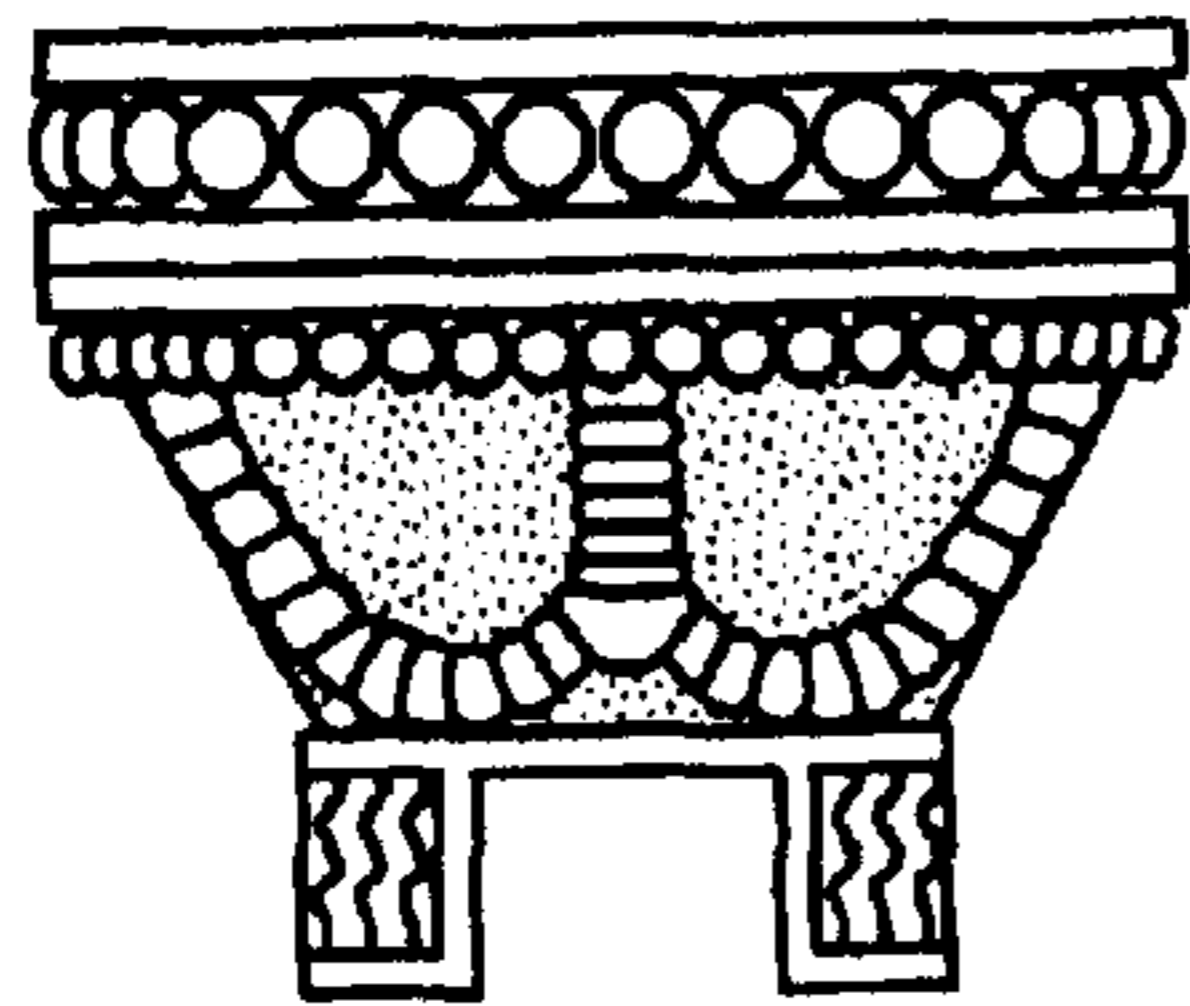


FIG. 1

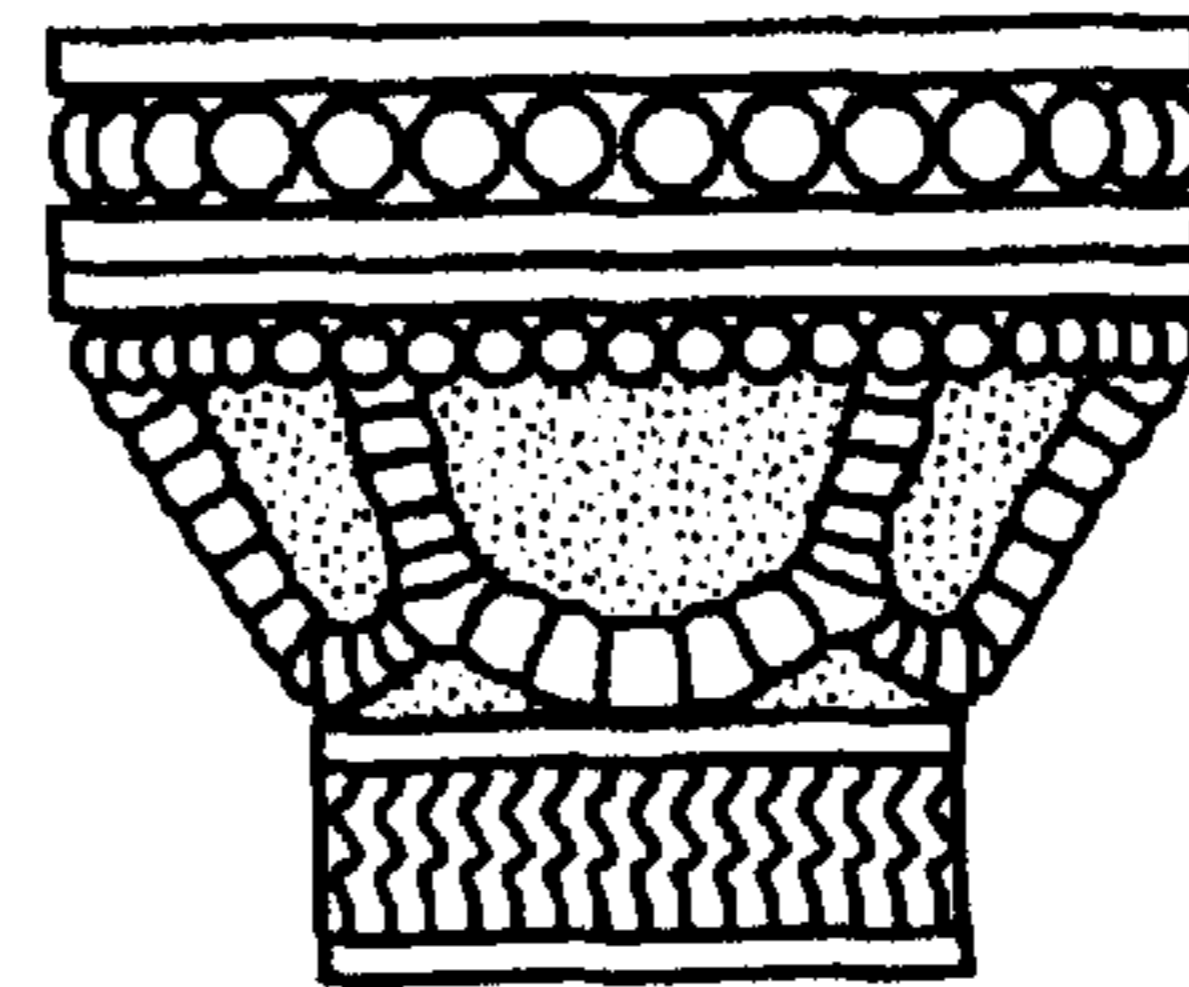


FIG. 2

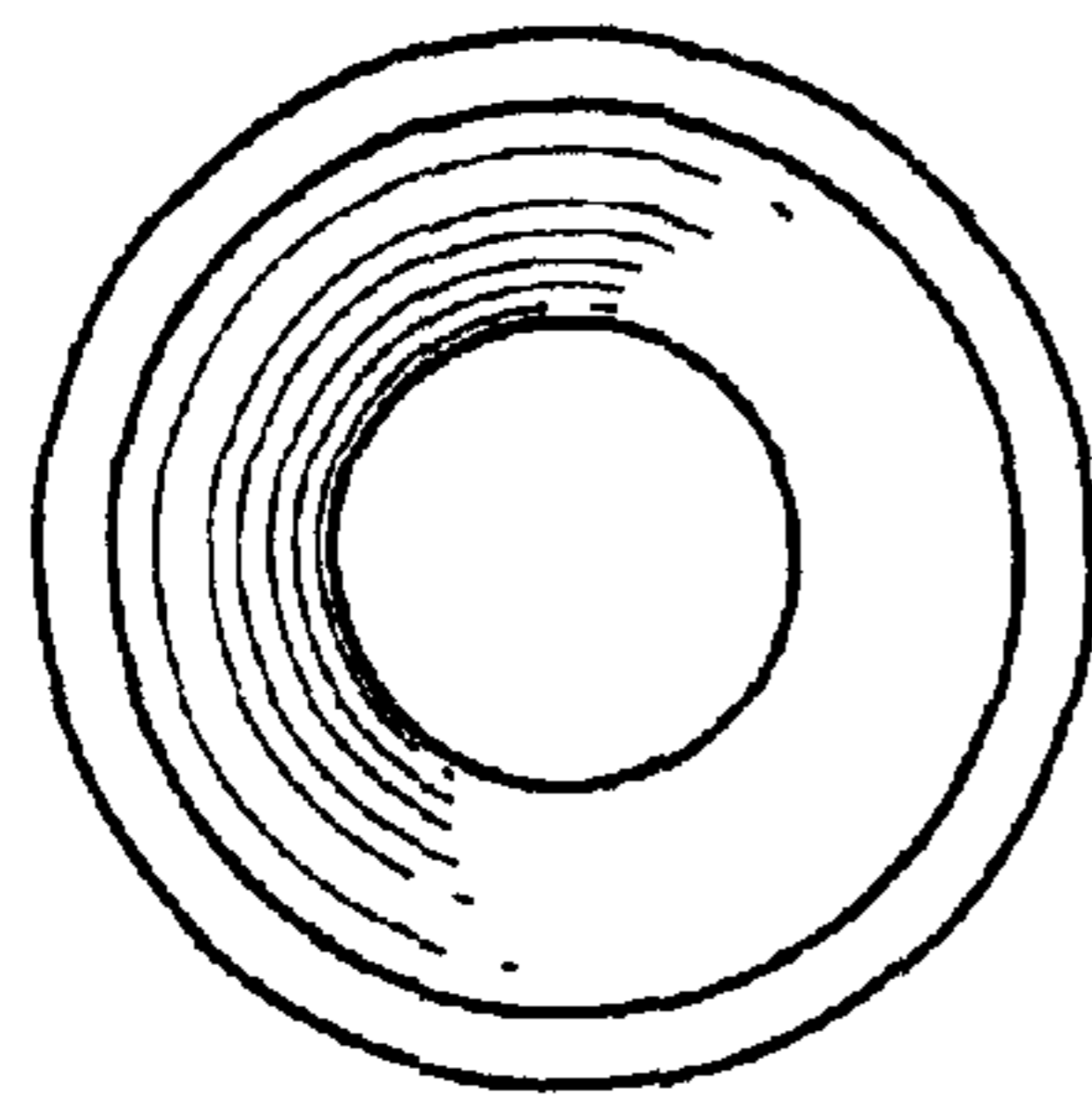


FIG. 3

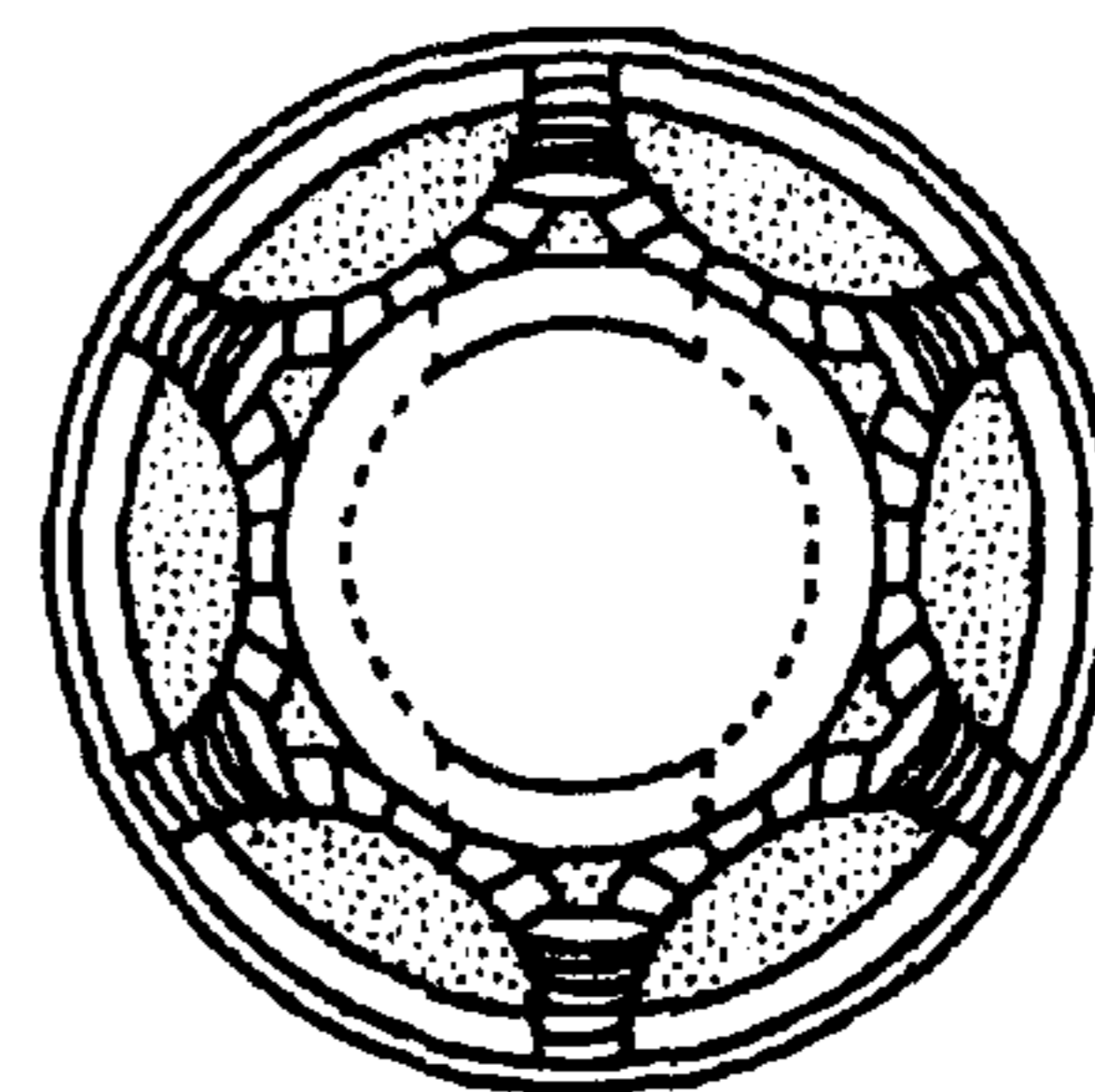


FIG. 4




FIG. 5