

US00D543130S

(12) **United States Design Patent**
Allin

(10) **Patent No.:** **US D543,130 S**

(45) **Date of Patent:** **** May 22, 2007**

(54) **PENDANT**

(75) Inventor: **Miyuki Allin**, Paris (FR)

(73) Assignee: **Cartier International, B.V.**,
Amsterdam (NL)

(**) Term: **14 Years**

(21) Appl. No.: **29/240,739**

(22) Filed: **Oct. 17, 2005**

(30) **Foreign Application Priority Data**

Apr. 22, 2005 (EM) 000329222-0003

(51) **LOC (8) Cl.** **11-01**

(52) **U.S. Cl.** **D11/79**

(58) **Field of Classification Search** D11/1-2,
D11/7, 40-44, 46-49, 53, 56-57, 59-61,
D11/63, 65, 79-83, 86-87, 89-90, 99, 91-92,
D11/101, 106, 114-116, 200-201; 63/1.11,
63/18-20; D3/207-211

See application file for complete search history.

(56) **References Cited**

U.S. PATENT DOCUMENTS

D157,581 S * 3/1950 Frank D11/81

D227,295 S * 6/1973 Patterson et al. D11/80

D230,762 S * 3/1974 Patterson et al. D11/80

D245,239 S * 8/1977 Miller D11/79

D367,151 S * 2/1996 Bonucci D1/106

D415,446 S * 10/1999 Kattan D11/43

D417,636 S * 12/1999 Ambar D11/40

D498,696 S * 11/2004 Hardy D11/79

D510,539 S * 10/2005 Turner D11/79

* cited by examiner

Primary Examiner—Ralf Seifert

(74) *Attorney, Agent, or Firm*—Kalow & Springut LLP

(57) **CLAIM**

The ornamental design of a pendant, as shown and described.

DESCRIPTION

FIG. 1 is a perspective view of the pendant.

FIG. 2 is a front view of the pendant.

FIG. 3 is a rear view of the pendant.

FIG. 4 is a bottom view of the pendant.

FIG. 5 is a top view of the pendant.

FIG. 6 is a left side view of the pendant; and,

FIG. 7 is a right side view of the pendant.

1 Claim, 1 Drawing Sheet

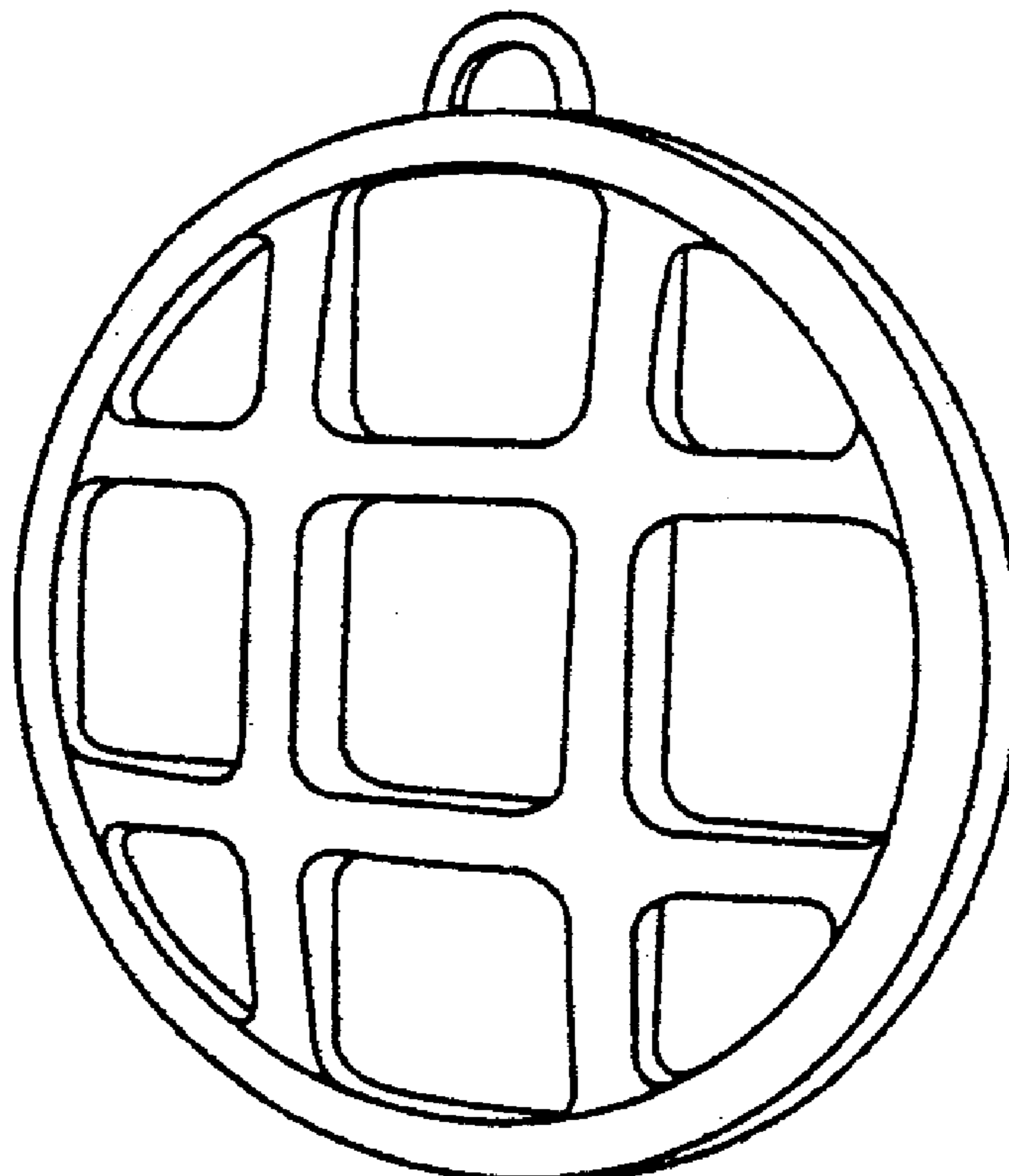


Fig. 1

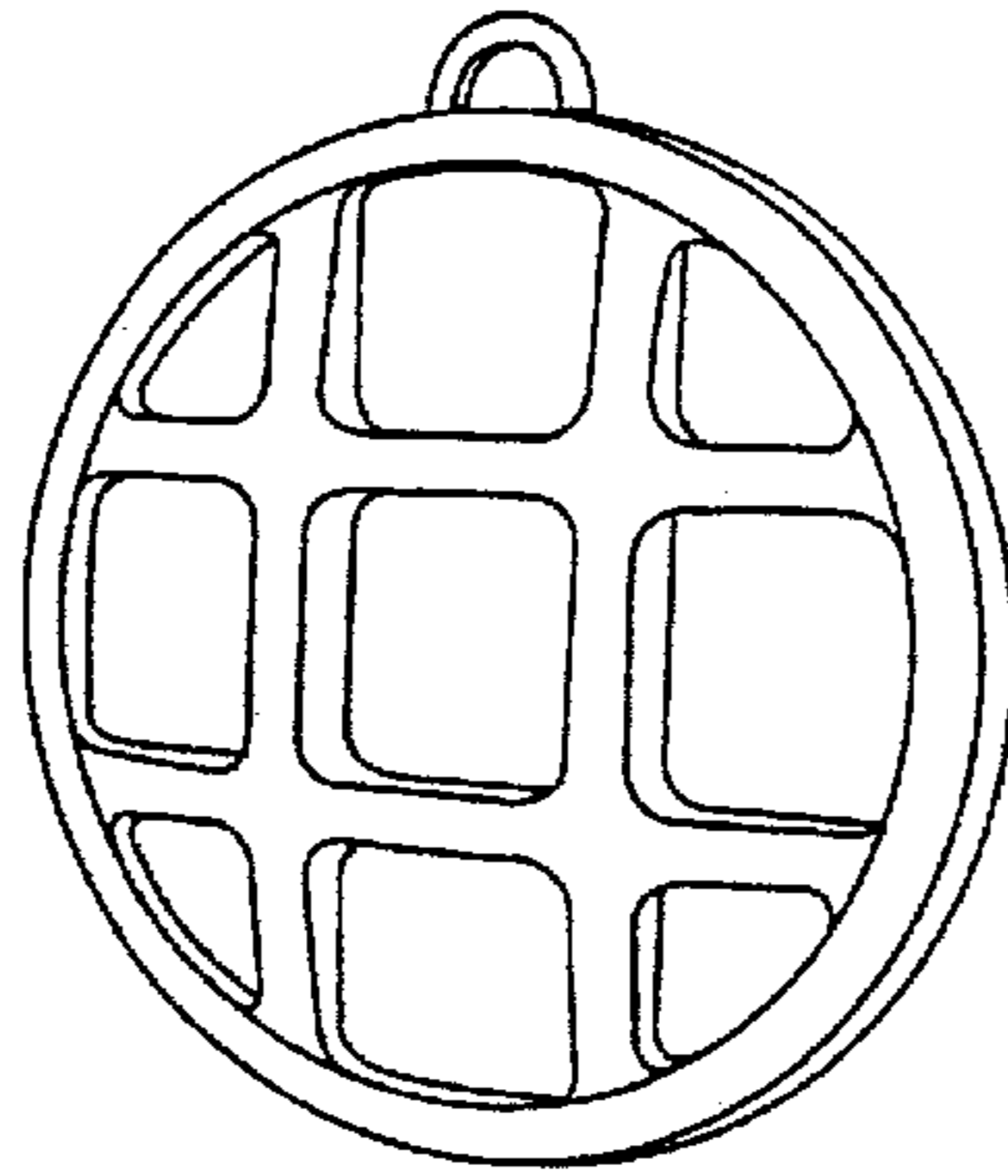


Fig. 2

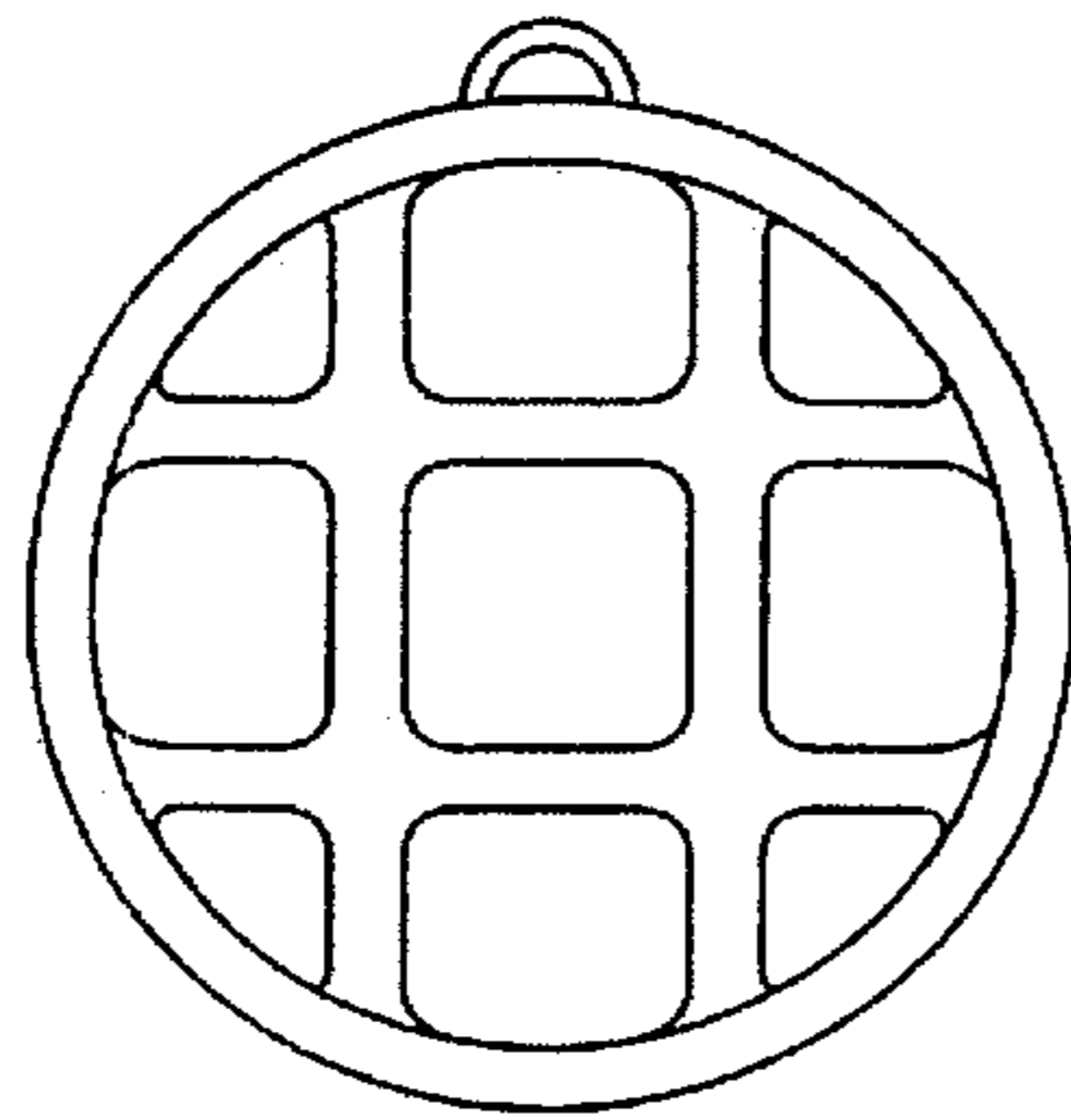


Fig. 3




Fig. 4




Fig. 5



Fig. 6

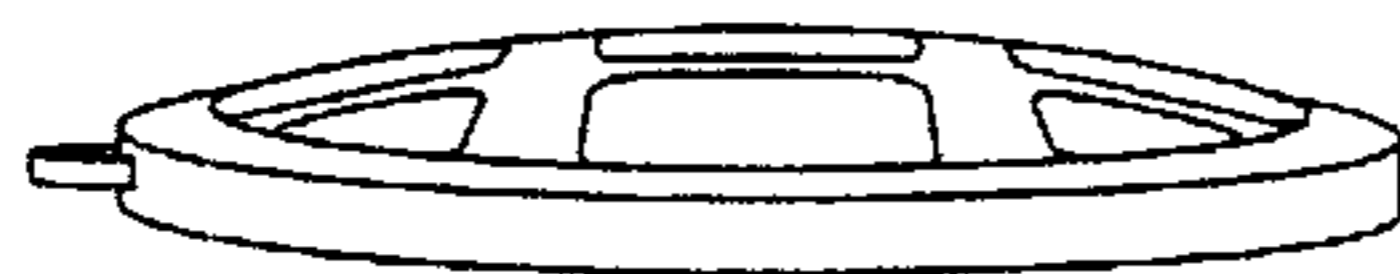


Fig. 7

