

US00D542862S

(12) **United States Design Patent**
Slessor

(10) **Patent No.:** **US D542,862 S**

(45) **Date of Patent:** **** May 15, 2007**

(54) **WEATHER-PROTECTIVE COVER FOR CHILDREN'S TOYS**

(76) Inventor: **Cary L. Slessor**, 911 N. Forge Rd., Apt. B, Palmyra, PA (US) 17078

(**) Term: **14 Years**

(21) Appl. No.: **29/218,888**

(22) Filed: **Dec. 9, 2004**

(51) **LOC (8) Cl.** **21-02**

(52) **U.S. Cl.** **D21/561**

(58) **Field of Classification Search** D21/760,
D21/763, 764, 771; D2/904, 905, 907, 909,
D2/910, 911; 36/1.5, 2 R, 7.1 R, 7.2-7.4,
36/72 R, 72 A; 280/811

See application file for complete search history.

(56) **References Cited**

U.S. PATENT DOCUMENTS

D146,929 S	*	6/1947	Silver	D2/910
3,713,232 A	*	1/1973	Bohmann	36/7.3
D237,991 S	*	12/1975	Famolare	D21/763
D255,954 S	*	7/1980	Foote	D2/911
4,715,646 A		12/1987	Goffi et al.		
4,722,143 A	*	2/1988	Everett	36/7.1 R
5,067,260 A	*	11/1991	Jenkins, Jr.	36/7.1 R
D349,185 S	*	8/1994	Cooper	D2/911
D360,448 S	*	7/1995	Wing, Jr.	D21/764
D368,792 S	*	4/1996	Cavitt et al.	D2/910
D388,145 S	*	12/1997	Lee	D21/763
5,729,915 A	*	3/1998	Khoo et al.	36/7.1 R

D399,184 S		10/1998	Butler et al.		
D404,189 S	*	1/1999	Watson	D2/910
5,915,399 A		6/1999	Yang		
6,185,845 B1	*	2/2001	Gordon	36/7.1 R
6,263,648 B1		7/2001	Carlson		
D447,320 S	*	9/2001	Chute	D2/909
6,412,851 B1		7/2002	Burks et al.		
D483,553 S	*	12/2003	Kacian	D2/911
D512,816 S	*	12/2005	Hall	D2/909
6,973,742 B2	*	12/2005	Gordon	36/7.1 R
D516,278 S	*	3/2006	Murray et al.	D2/909
D519,721 S	*	5/2006	Castillo	D2/909
2001/0035666 A1		11/2001	Allen		

* cited by examiner

Primary Examiner—Holly H. Baynham

Assistant Examiner—Cynthia Chin


(57) **CLAIM**

The ornamental design for a weather-protective cover for children's toys, as shown and described.

DESCRIPTION

FIG. 1 is a right side elevational view of a weather-protective cover for children's toys showing my new design; FIG. 2 is a rear elevational view thereof; FIG. 3 is a front elevational view thereof; FIG. 4 is a top plan view thereof; and, FIG. 5 is a bottom plan view thereof. The broken lines are for illustrative purposes only and form no part of the claimed design.

1 Claim, 3 Drawing Sheets



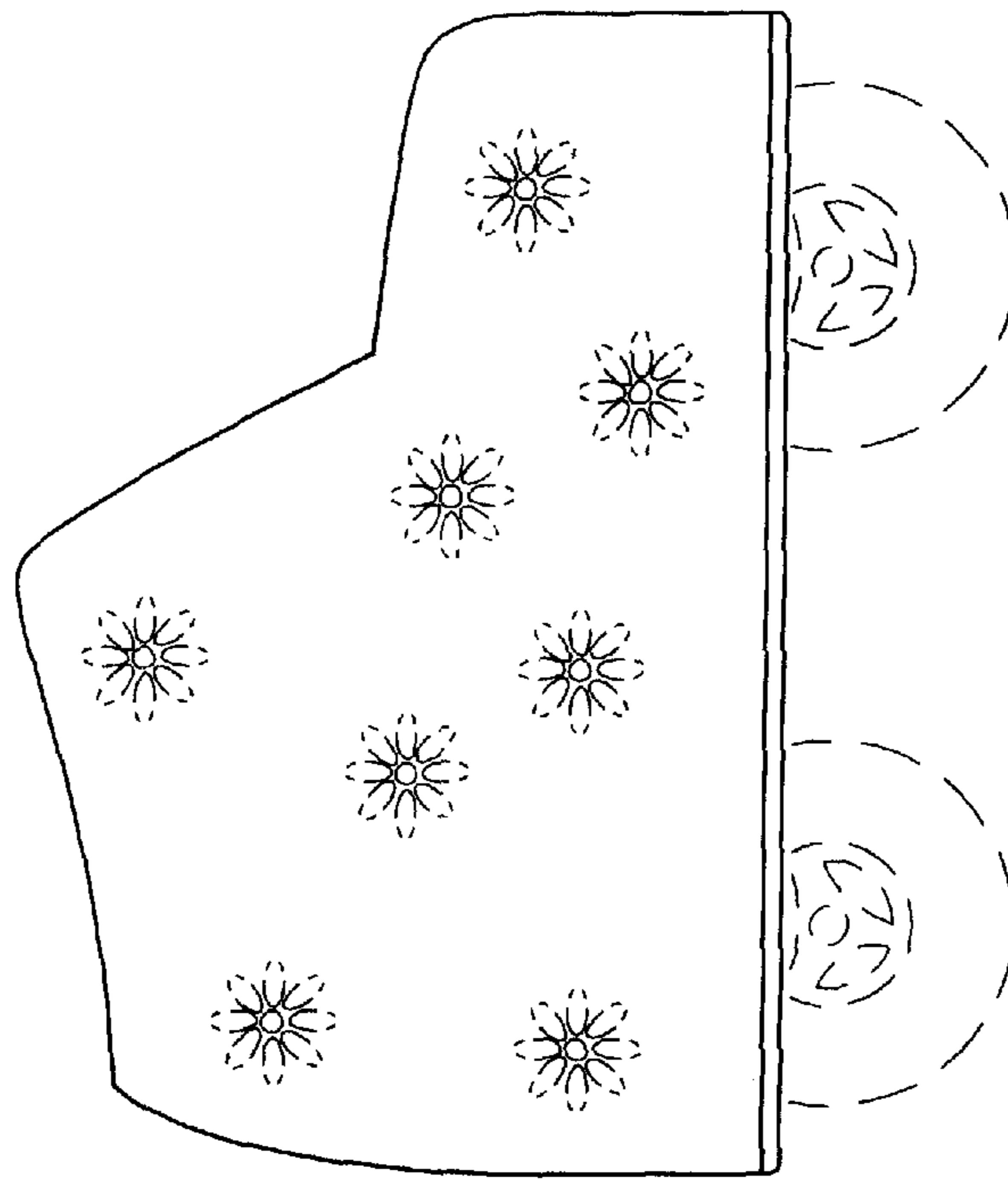


FIG. 1

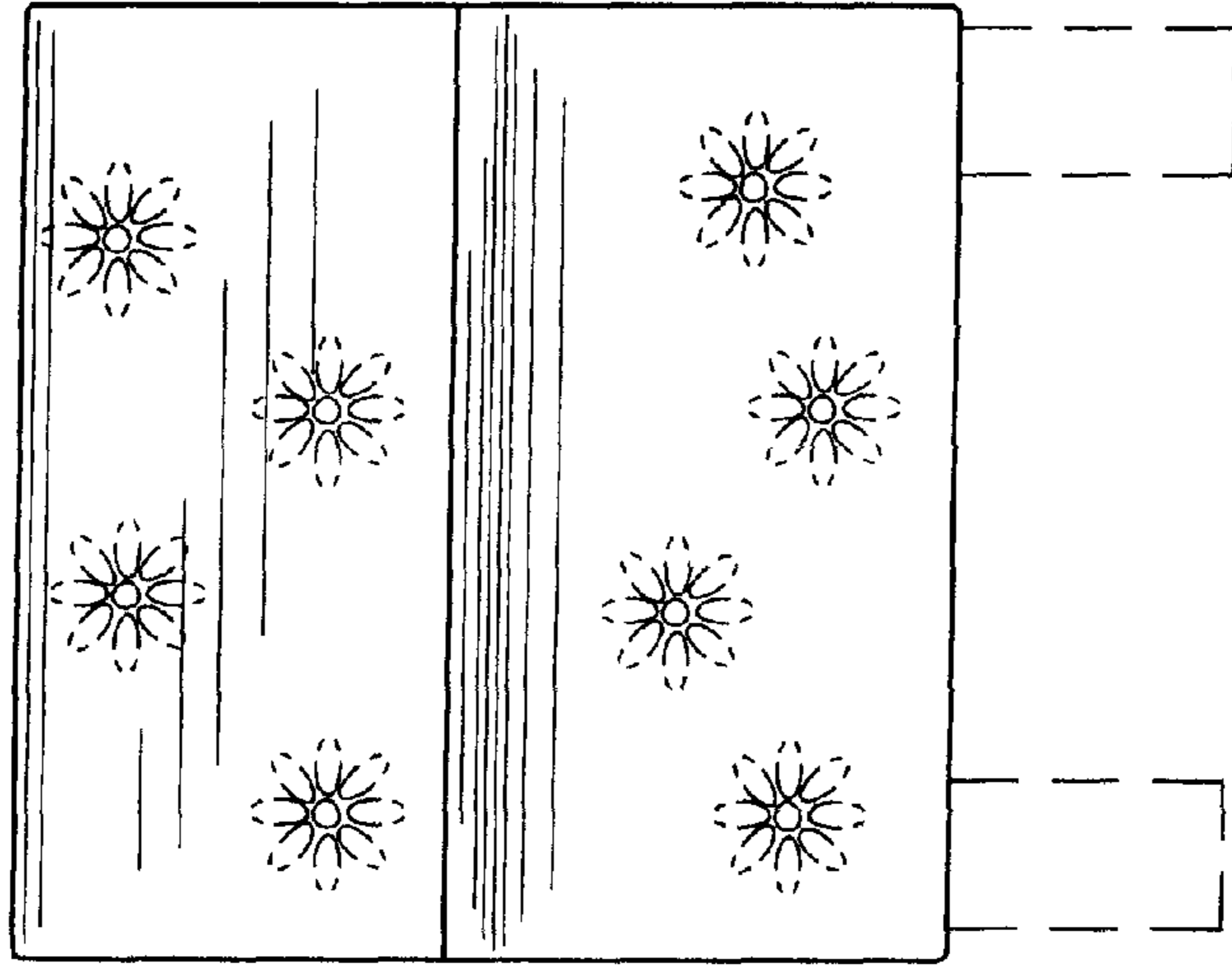


FIG. 2

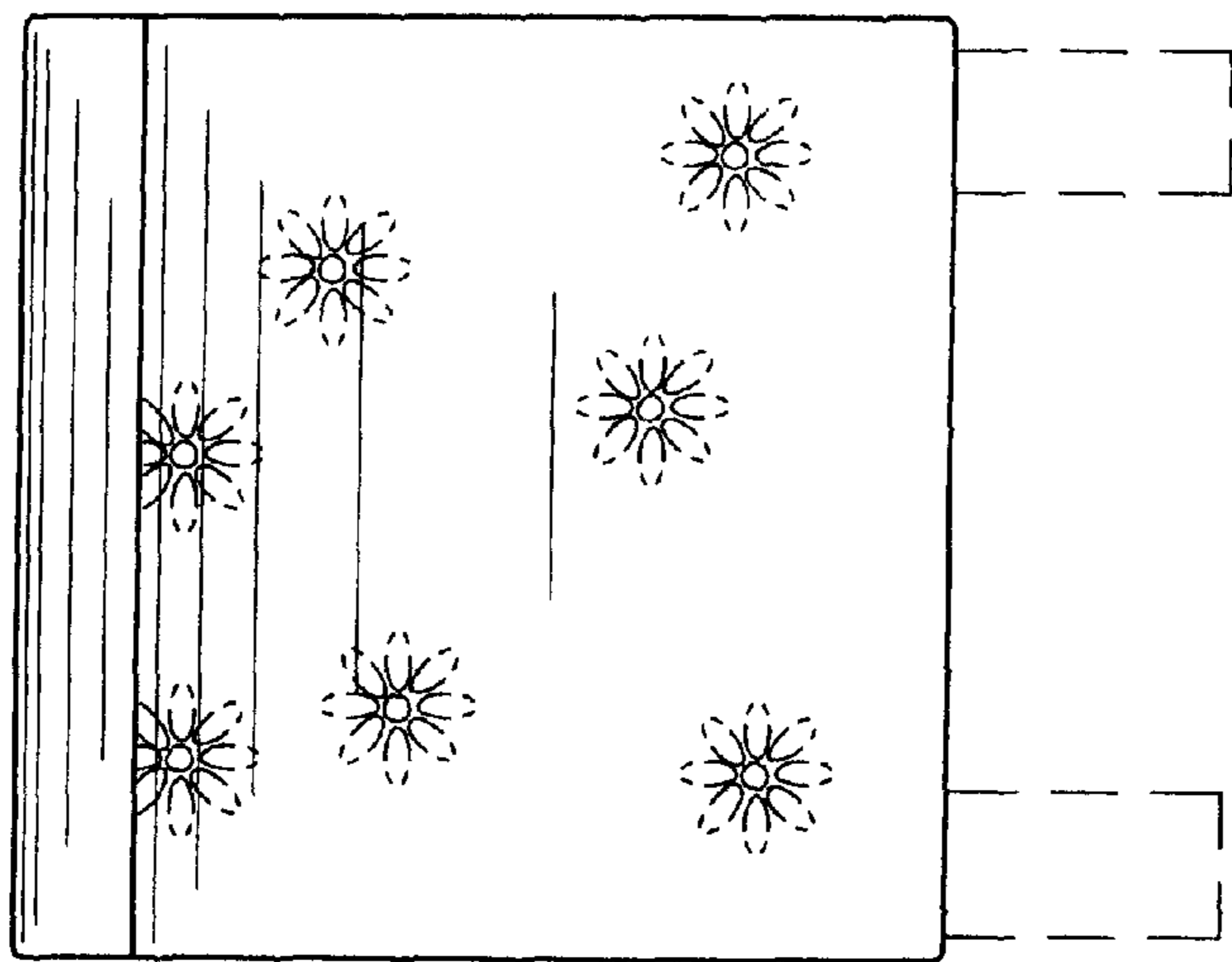


FIG. 3




FIG. 4

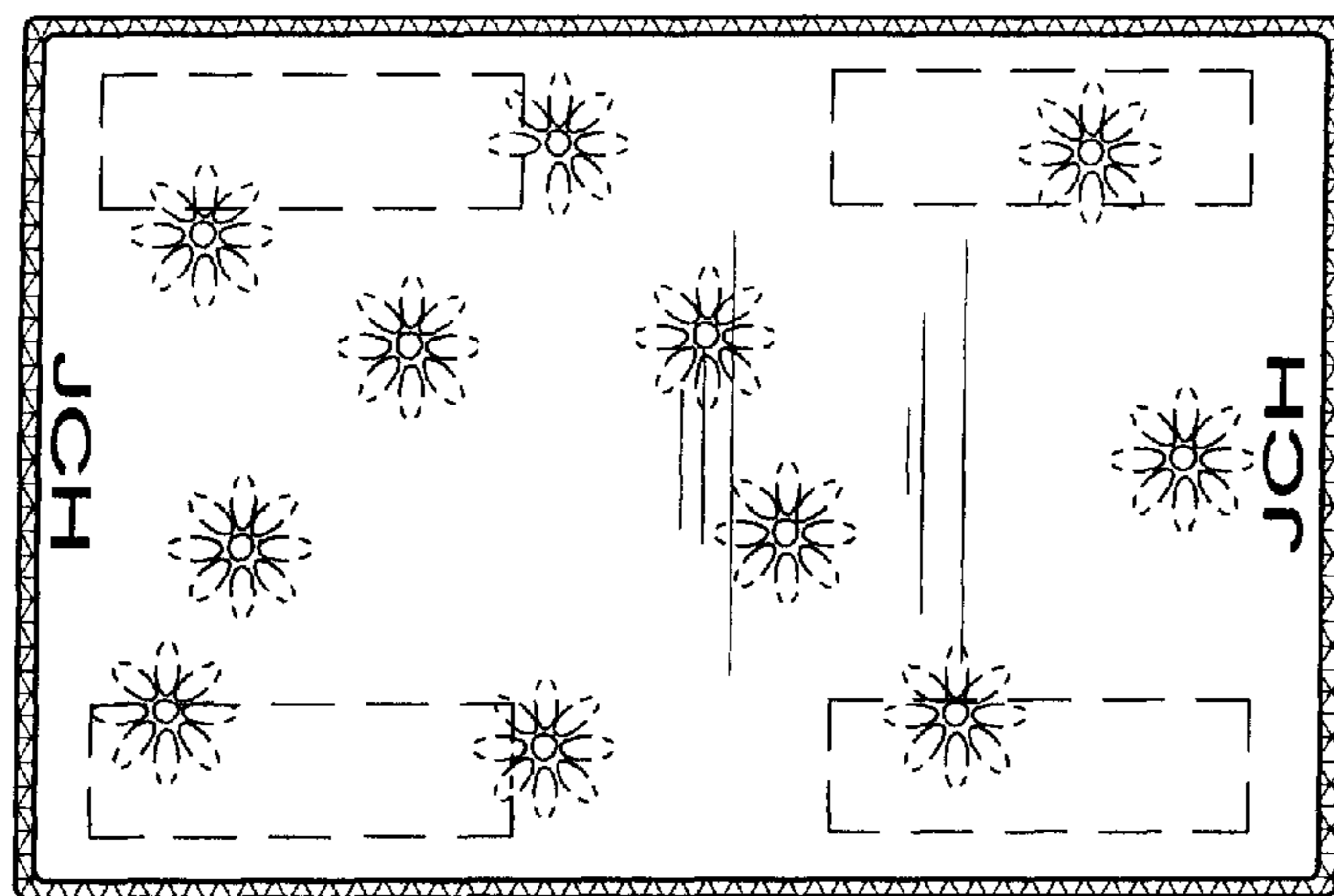


FIG. 5