



US00D542424S

(12) **United States Design Patent**
Baglioni

(10) **Patent No.:** **US D542,424 S**

(45) **Date of Patent:** **** May 8, 2007**

(54) **MODIFIED BULLNOSE TILE**

(76) **Inventor:** **Guy Baglioni**, 8334 Philadelphia Rd.,
Baltimore, MD (US) 21237

(**) **Term:** **14 Years**

(21) **Appl. No.:** **29/221,565**

(22) **Filed:** **Jan. 18, 2005**

(51) **LOC (8) Cl.** **25-01**

(52) **U.S. Cl.** **D25/138**

(58) **Field of Classification Search** D25/138,
D25/48-49, 58, 163, 123; 52/36.5, 36.6;
312/132; 160/98, 113, 115, 87

See application file for complete search history.

(56) **References Cited**

U.S. PATENT DOCUMENTS

4,438,613 A	3/1984	Hintsa et al.	52/484
5,111,627 A	5/1992	Brown	52/126.5
D355,617 S	2/1995	Clark	D10/64
6,258,190 B1	7/2001	Sciarrino et al.	156/71

6,354,058 B1	3/2002	Lewis	52/749.11
D487,521 S	* 3/2004	Link	D25/138
D491,285 S	* 6/2004	Mock	D25/138
D511,390 S	* 11/2005	Schuberth	D25/138
D530,835 S	* 10/2006	Rosine et al.	D25/138
2001/0031336 A1	10/2001	Born	428/167

* cited by examiner

Primary Examiner—Catherine R. Oliver

(74) *Attorney, Agent, or Firm*—Lawrence J. Gibney, Jr.

(57) **CLAIM**

The ornamental design for a modified bullnose tile, as shown and described.

DESCRIPTION

FIG. 1 is a top view of the device.

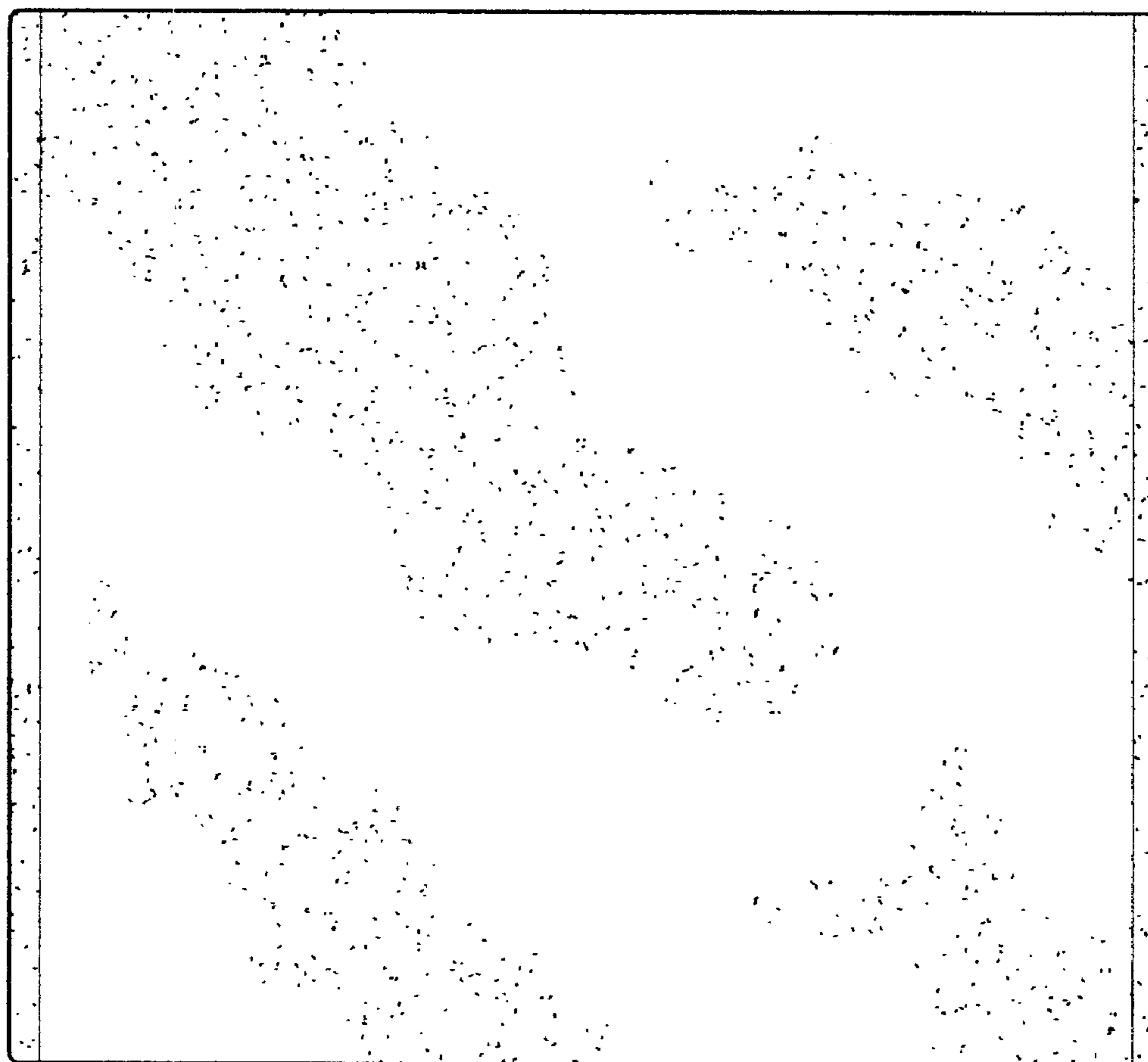
FIG. 2 is a bottom view of the device.

FIG. 3 is a side view of the device.

FIG. 4 is a front view of the device; and,

FIG. 5 is a perspective view of the device.

1 Claim, 2 Drawing Sheets



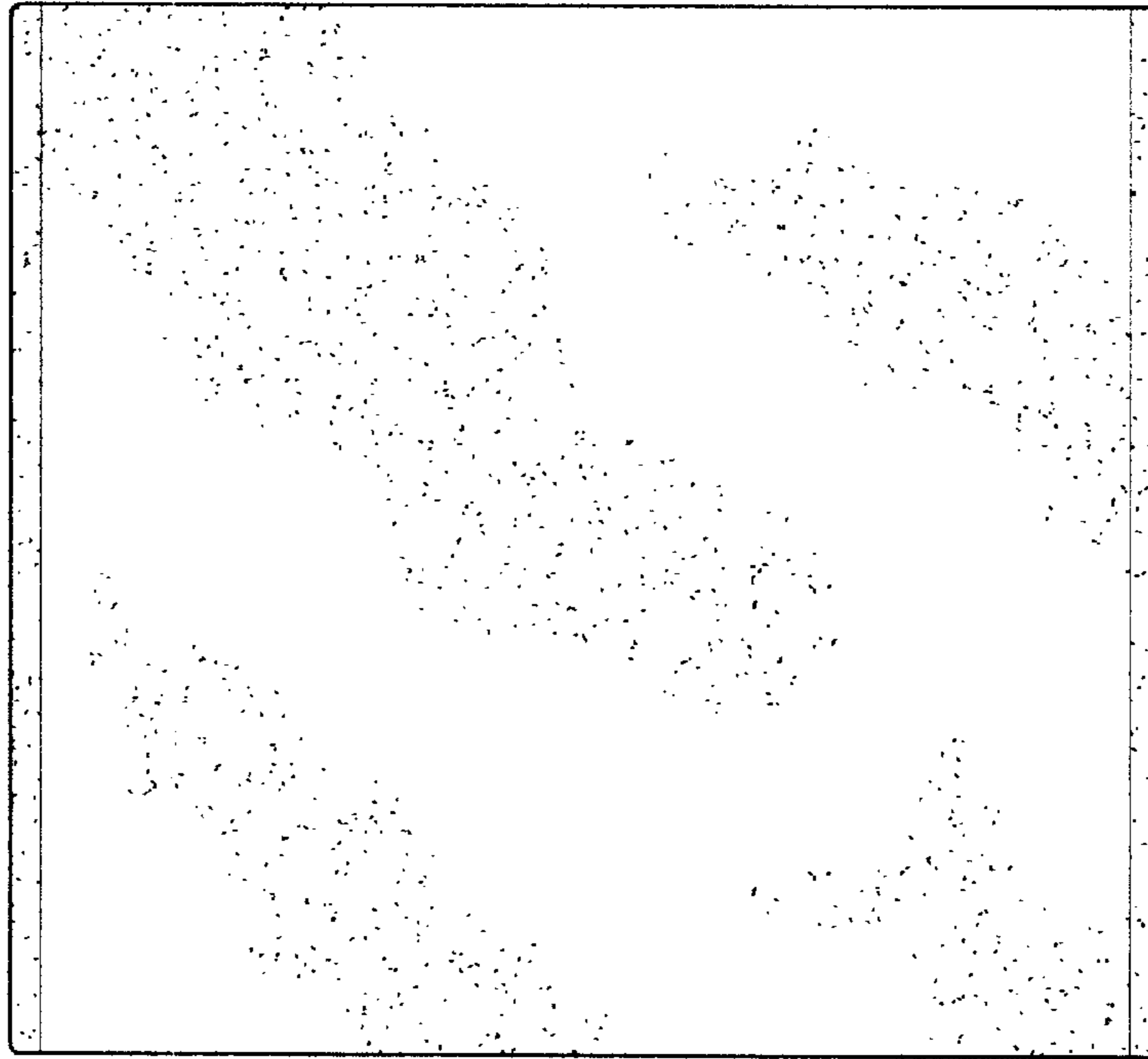


FIG. 1

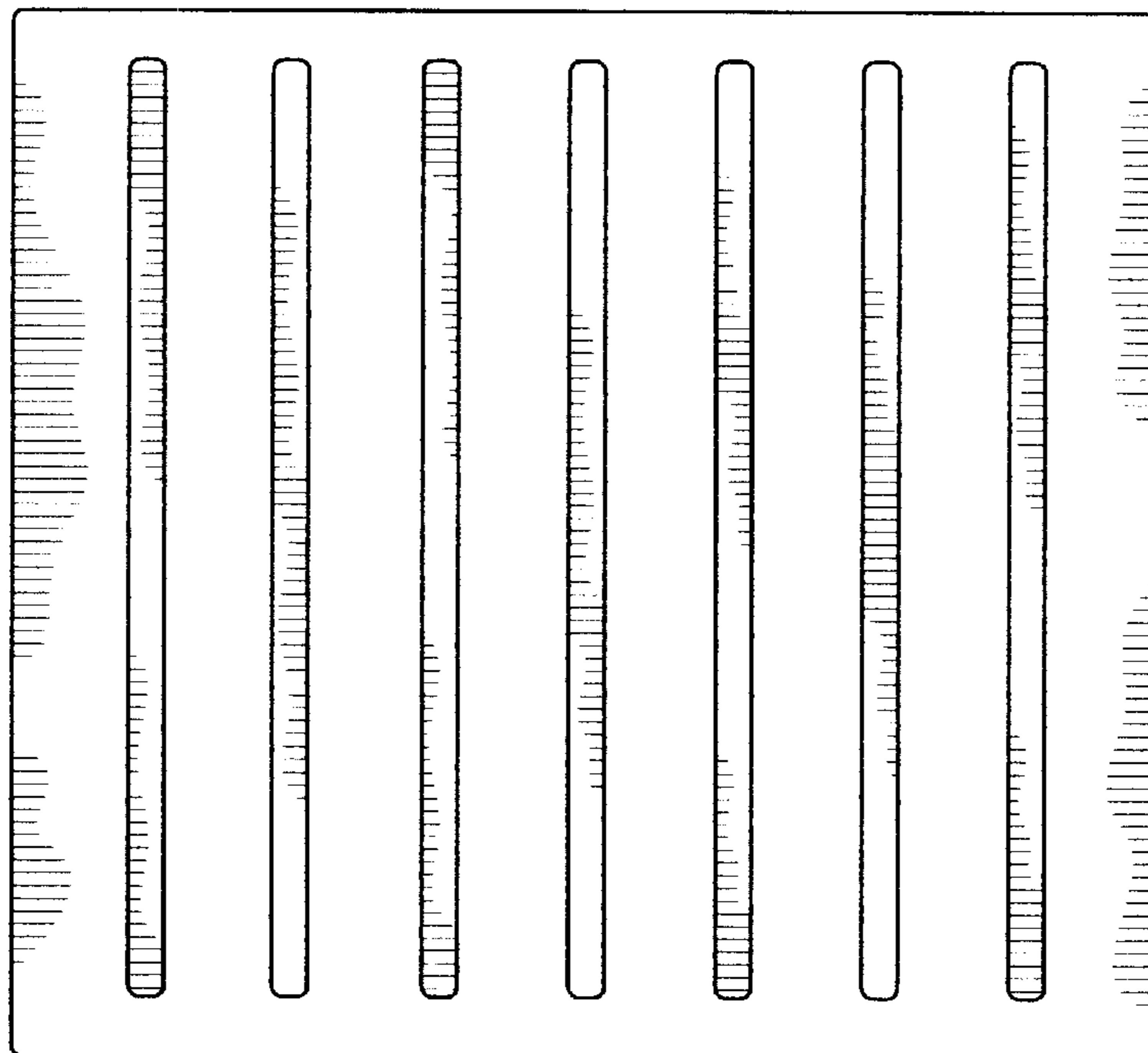


FIG. 2




FIG. 3



FIG. 4

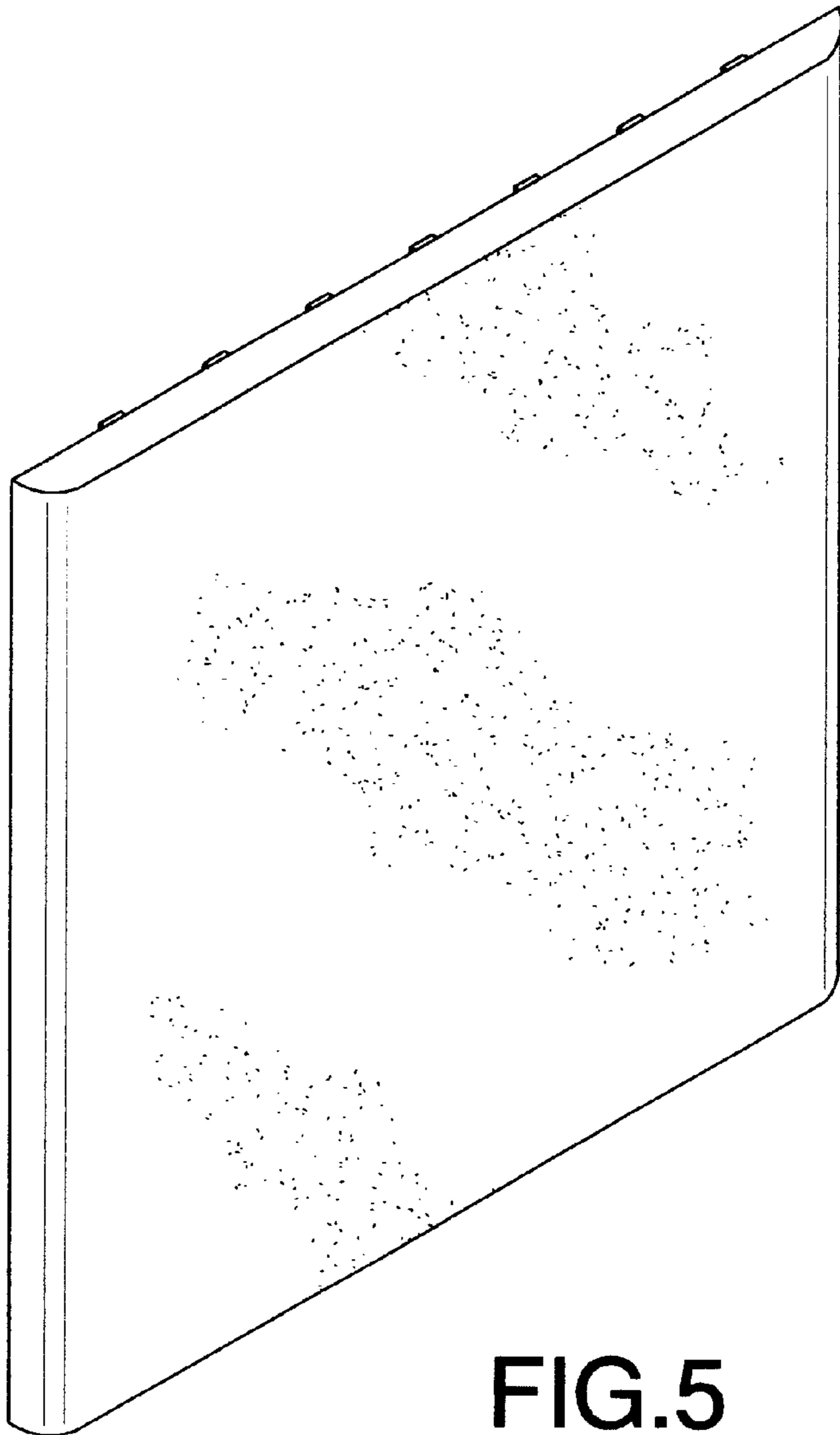


FIG. 5