



US00D539144S

(12) **United States Design Patent** (10) **Patent No.:** **US D539,144 S**
Penfold et al. (45) **Date of Patent:** **** Mar. 27, 2007**

(54) **CONTAINER CAP**

D520,873 S * 5/2006 Lovell D9/449
D525,136 S * 7/2006 Bakic D9/522
D528,903 S * 9/2006 Alitowski D8/395

(75) Inventors: **Christopher Michael Penfold**,
Nottingham (GB); **Martin Christopher
Bunce**, Pewsey (GB)

* cited by examiner

(73) Assignee: **Reckitt & Colman (Overseas)
Limited**, Berkshire (GB)

Primary Examiner—Robert M. Spear
Assistant Examiner—Susan Bennett Hattan
(74) *Attorney, Agent, or Firm*—Rothwell, Figg, Ernst &
Manbeck, P.C.

(**) Term: **14 Years**

(21) Appl. No.: **29/252,656**

(22) Filed: **Jan. 26, 2006**

(30) **Foreign Application Priority Data**

Jul. 27, 2005 (EM) 000378625

(51) **LOC (8) Cl.** **09-07**

(52) **U.S. Cl.** **D9/449; D9/454**

(58) **Field of Classification Search** D9/695,
D9/455, 453, 449, 447, 446, 442, 435, 434,
D9/420; D7/900, 511, 510; 220/837, 833,
220/283, 281, 254.7, 254.3

See application file for complete search history.

(56) **References Cited**

U.S. PATENT DOCUMENTS

D358,760 S * 5/1995 Sherman et al. D9/697
D370,845 S * 6/1996 Sherman et al. D9/438
D374,399 S * 10/1996 Neveras et al. D9/447

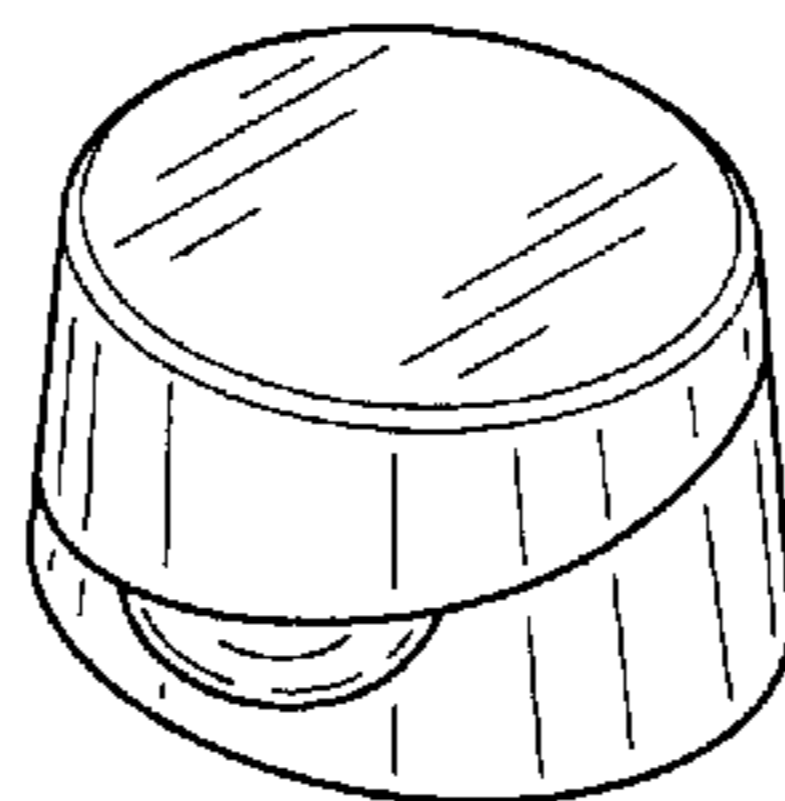
(57) **CLAIM**

The ornamental design for a container cap, as shown and described.

DESCRIPTION

FIG. 1 is a perspective view of the container cap of the present invention;
FIG. 2 is a front view;
FIG. 3 is a rear view;
FIG. 4 is a top view;
FIG. 5 is a bottom view, the broken lines showing of the inside of the cap being for illustrative purposes only and forming no part of the claimed design; and
FIG. 6 is a right side view;
FIG. 7 is a left side view; and,
FIG. 8 is perspective view of the container cap attached to a container. The broken line showing of the container is for illustrative purposes only and forms no part of the claimed design.

1 Claim, 2 Drawing Sheets



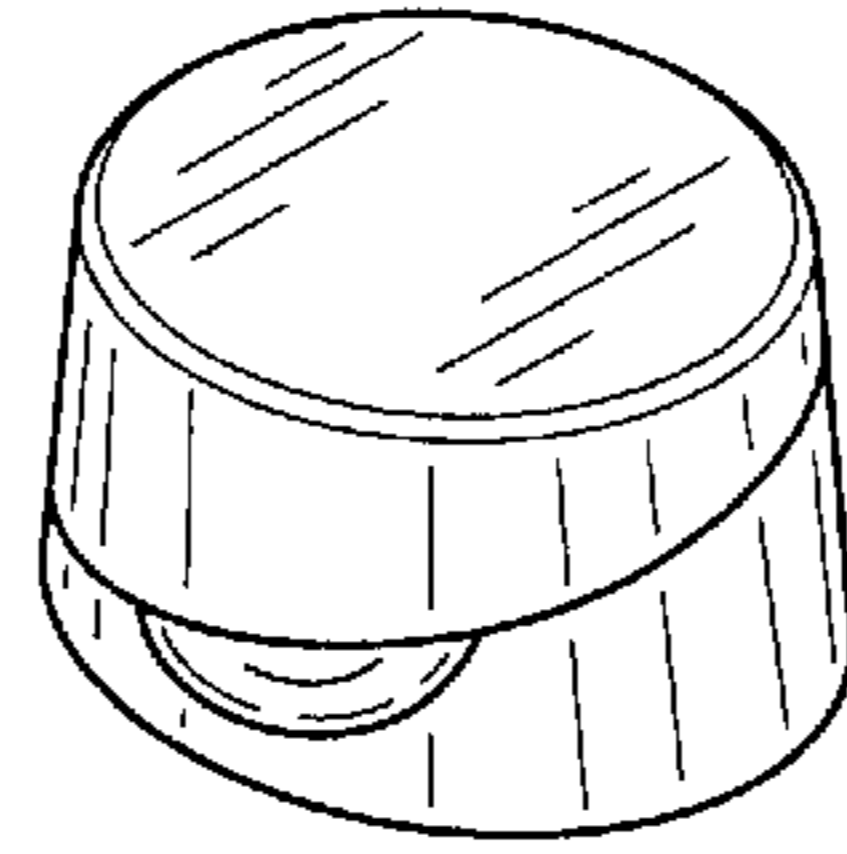


Fig. 1

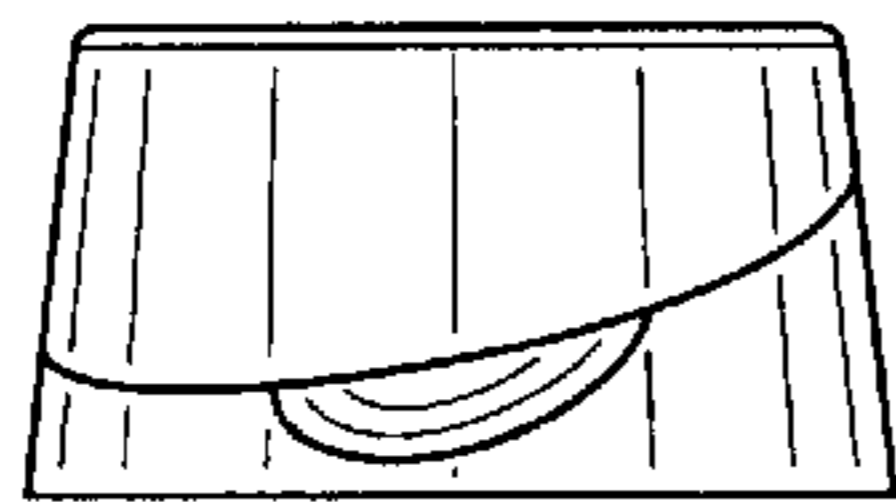


Fig. 2

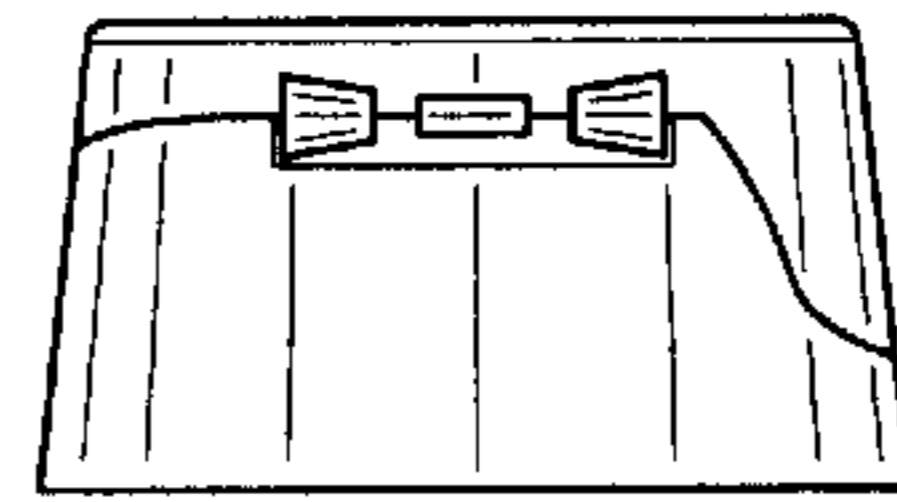


Fig. 3

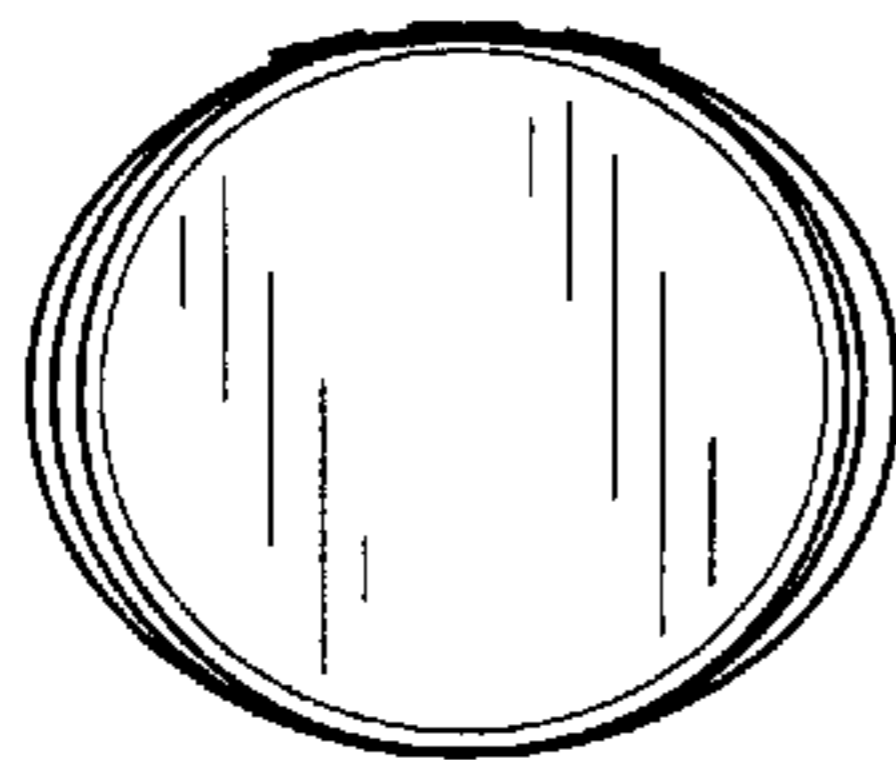


Fig. 4

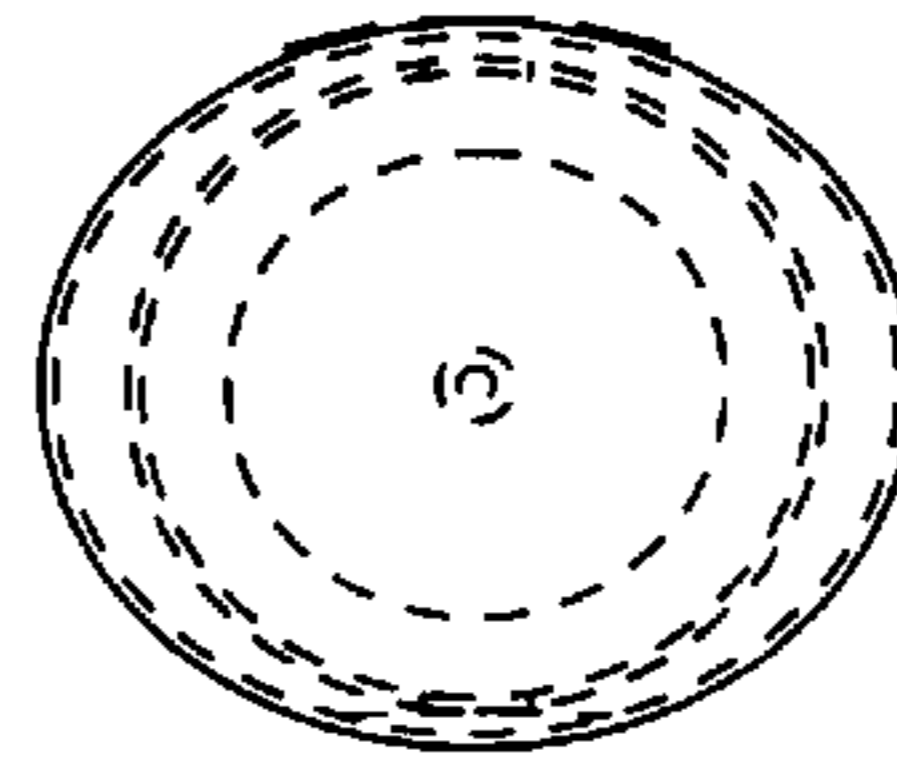


Fig. 5

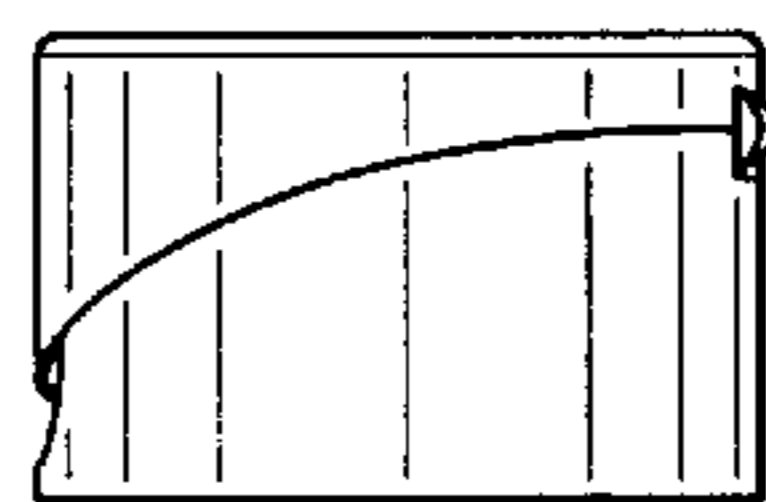


Fig. 6

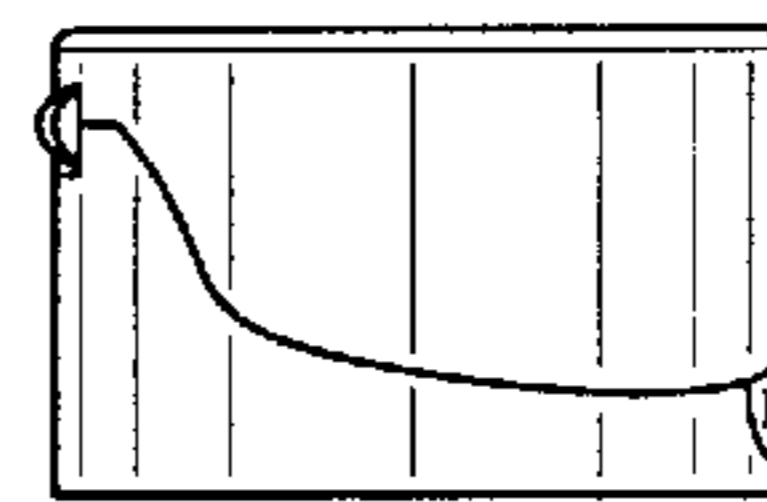


Fig. 7

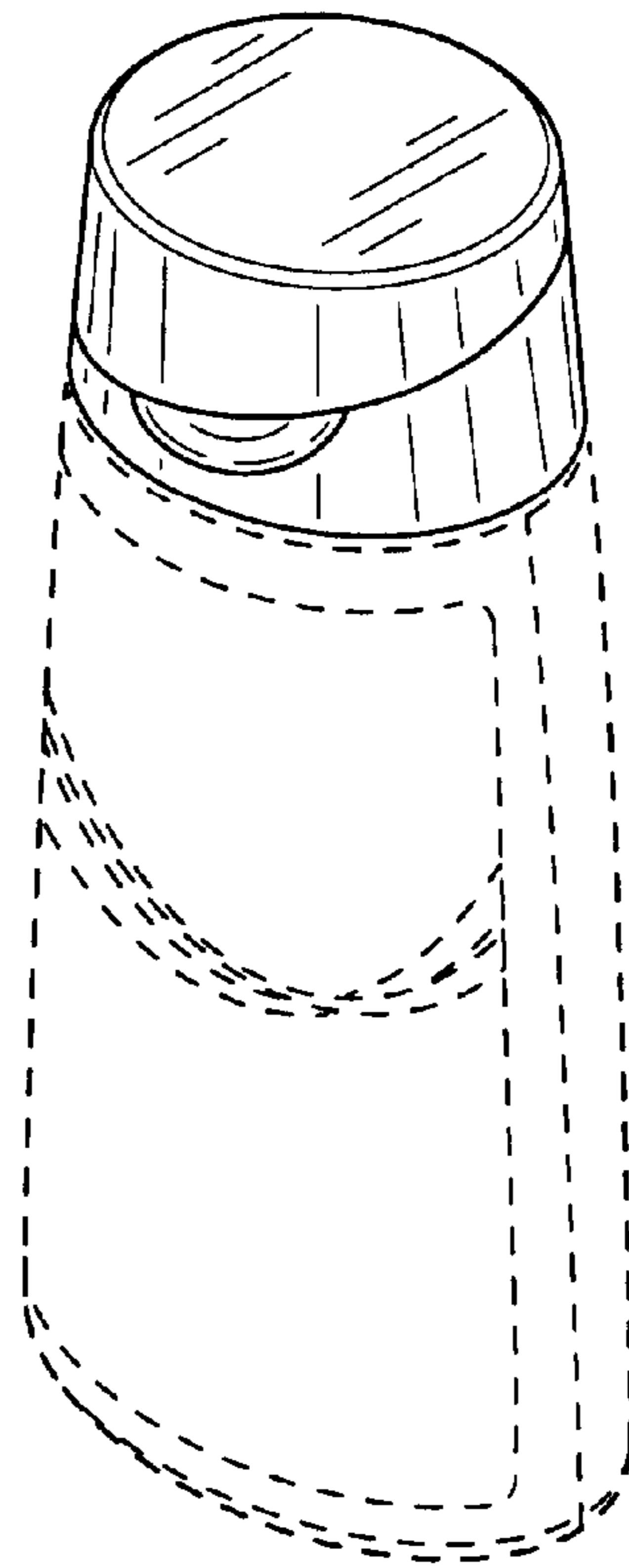


Fig.8