



US00D538608S

(12) **United States Design Patent**
Goodman et al.

(10) **Patent No.:** **US D538,608 S**
(45) **Date of Patent:** **** Mar. 20, 2007**

(54) **UNDER CABINET STEMWARE HOLDER**

(75) Inventors: **Sheldon H. Goodman**, Solon, OH
(US); **Robert L. Blackadar**, Medina,
OH (US)

(73) Assignee: **Spectrum Diversified Designs, Inc.**,
Streetsboro, OH (US)

(**) Term: **14 Years**

(21) Appl. No.: **29/255,696**

(22) Filed: **Mar. 10, 2006**

(51) **LOC (8) Cl.** **06-04**

(52) **U.S. Cl.** **D7/704**

(58) **Field of Classification Search** D7/701-704;
D6/513, 514, 462-468; 211/41.2, 60.1, 70.1,
211/70.6, 71.01, 74, 75, 85.39, 86, 106, 119,
211/113, 162, 94.02

See application file for complete search history.

(56) **References Cited**

U.S. PATENT DOCUMENTS

2,222,831 A * 11/1940 Bitney 211/60.1

3,154,196 A * 10/1964 Loska, Jr. et al. 211/41.2
3,214,031 A * 10/1965 McCauley 211/41.2
3,568,850 A * 3/1971 Rogers 211/41.2
5,711,436 A * 1/1998 Moeller et al. 211/94.02

* cited by examiner

Primary Examiner—Terry A. Wallace

(74) *Attorney, Agent, or Firm*—Pearne & Gordon LLP

(57) **CLAIM**

The ornamental design for an under cabinet stemware holder, as shown and described.

DESCRIPTION

FIG. 1 is a perspective view of an under cabinet stemware holder showing our new design;

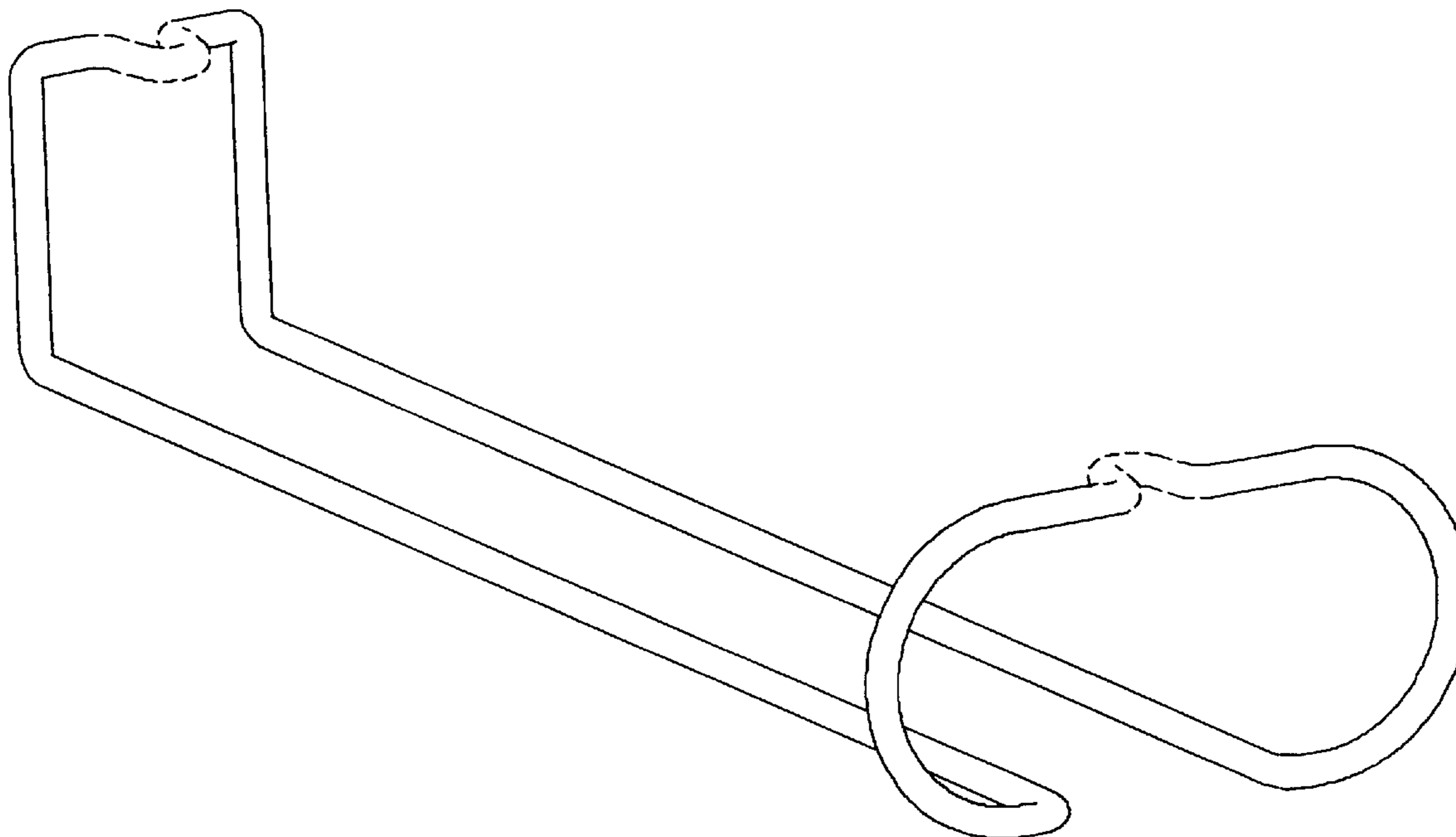
FIG. 2 is a front elevational view thereof;

FIG. 3 is a left side elevational view thereof; and,

FIG. 4 is top plan view thereof.

The broken-line disclosure of elements in the views is for illustrative purposes only and forms no part of the claimed design.

1 Claim, 2 Drawing Sheets



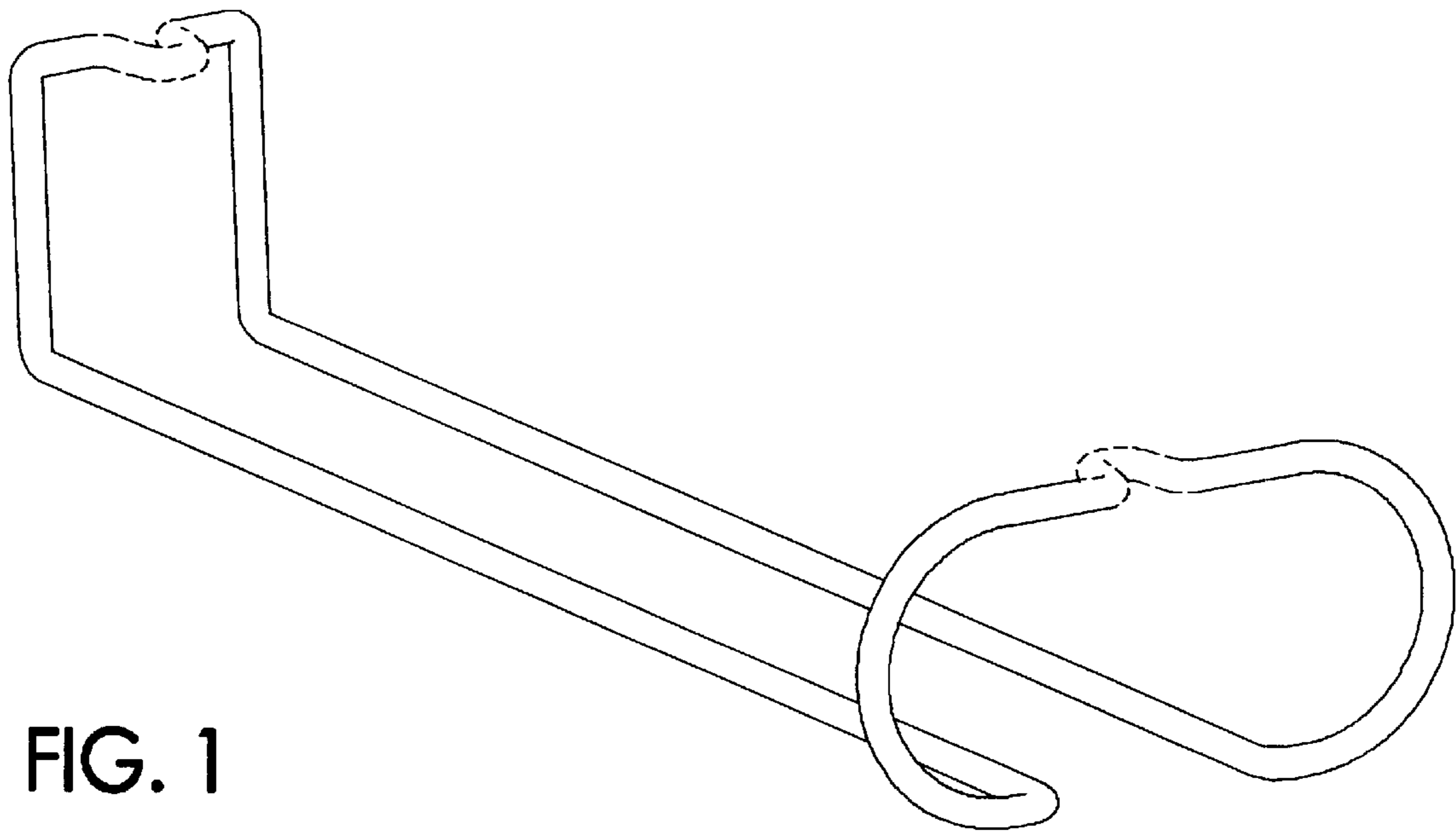


FIG. 1



FIG. 2

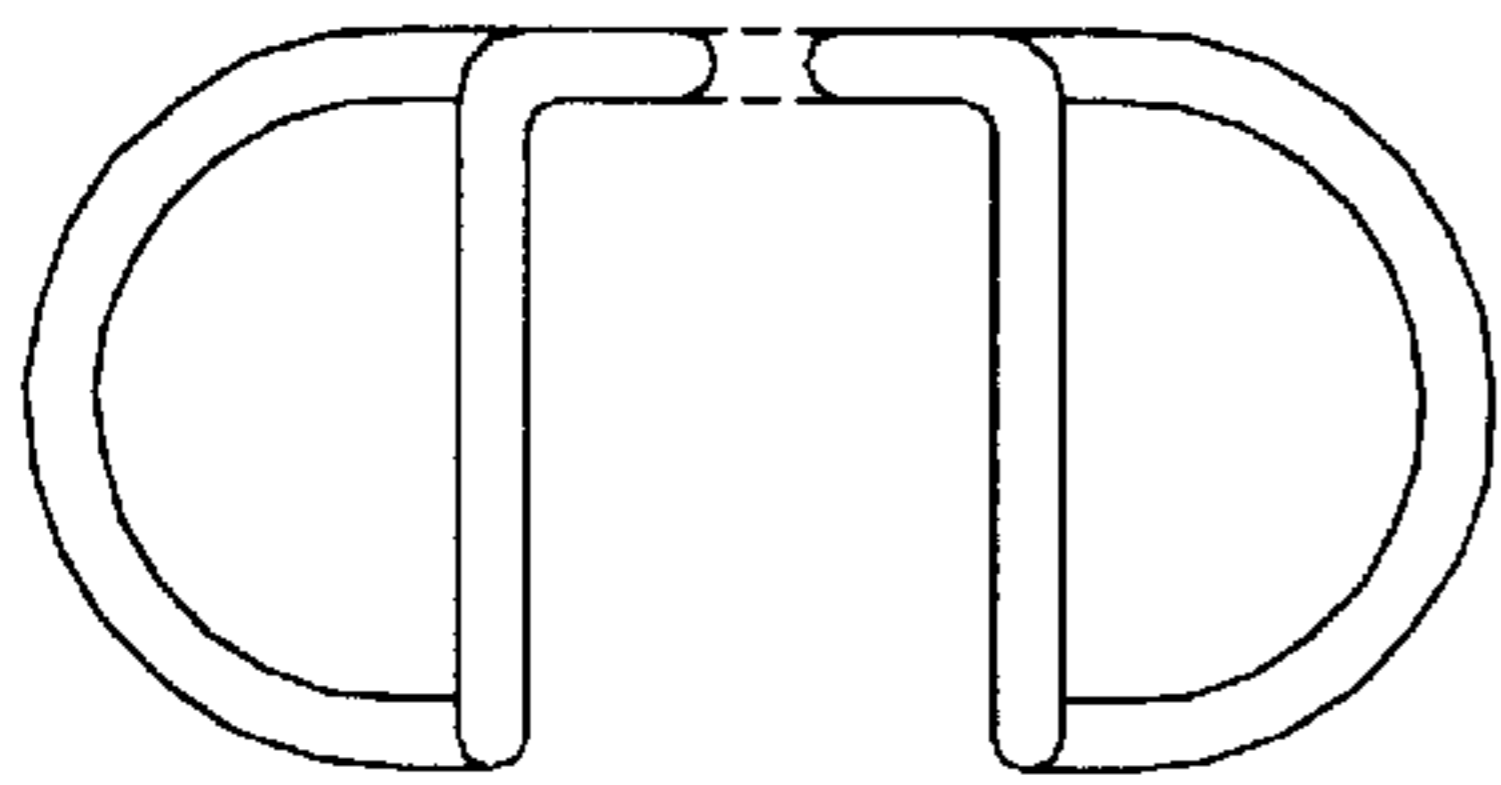


FIG. 3

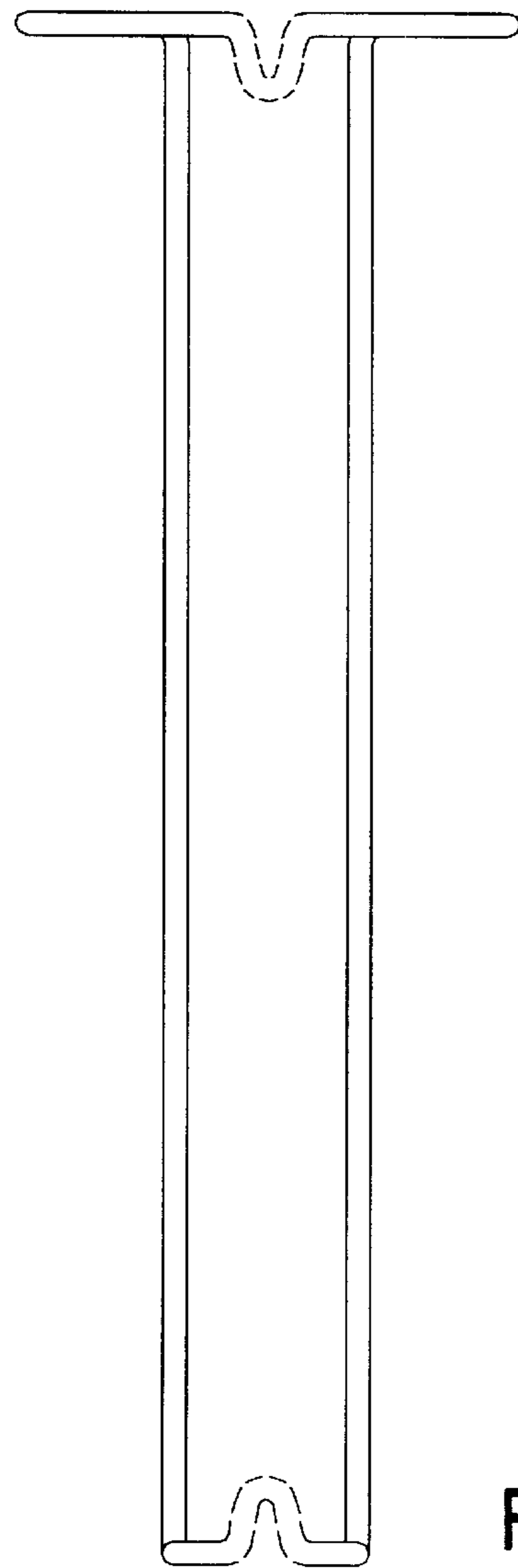


FIG. 4