



US00D537212S

(12) **United States Design Patent**
Salmini

(10) **Patent No.:** **US D537,212 S**

(45) **Date of Patent:** **** Feb. 20, 2007**

(54) **SHINGUARD**

(75) Inventor: **Carlo Salmini**, Via delle Industrie (IT)

(73) Assignee: **Cersal S.R.L.**, Venezia Marghera (IT)

(**) Term: **14 Years**

(21) Appl. No.: **29/243,315**

(22) Filed: **Nov. 23, 2005**

(30) **Foreign Application Priority Data**

May 24, 2005 (EM) 345558

(51) **LOC (8) Cl.** **29-02**

(52) **U.S. Cl.** **D29/120.1**

(58) **Field of Classification Search** D29/100,
D29/101.1, 101.2, 101.3, 101.4, 101.5, 120.1,
D29/120.2, 121.1, 121.2; D2/901; D24/190;
2/16, 20, 21, 22, 23, 24, 62, 267, 455, 461,
2/459, 463, 910, 911; 602/3, 5, 6, 16, 23,
602/26

See application file for complete search history.

(56) **References Cited**

U.S. PATENT DOCUMENTS

- 2,785,407 A * 3/1957 Reeder D29/121.1
- 3,735,419 A * 5/1973 Byrd 2/22
- 4,306,315 A * 12/1981 Castiglia 2/22
- D264,140 S * 5/1982 Jenkins D29/120.1
- D269,134 S * 5/1983 Buring et al. D29/120.1
- D269,920 S * 8/1983 Buring et al. D29/120.1
- D278,470 S * 4/1985 Eghamn D29/120.1
- D284,038 S * 6/1986 Eghamn et al. D29/120.1
- 4,627,108 A * 12/1986 Jarvinen 2/24
- 4,633,529 A * 1/1987 Litz 2/22
- 4,700,403 A * 10/1987 Vacanti 2/267

- D311,977 S * 11/1990 Eghamn D29/120.1
- D328,159 S * 7/1992 Donzis D29/100
- 5,384,913 A * 1/1995 Hendry 2/267
- 5,611,080 A * 3/1997 Skottheim 2/16
- D381,125 S * 7/1997 Weiler D29/101.2
- 5,784,715 A * 7/1998 Buchanan 2/455
- D400,309 S * 10/1998 Kuntz et al. D29/120.1
- D402,036 S * 12/1998 Parsley et al. D24/190
- 5,943,695 A * 8/1999 Yen 2/16
- 6,298,484 B1 * 10/2001 Beckman 2/22
- D452,351 S * 12/2001 Paiement D29/120.1
- D455,870 S * 4/2002 Heller et al. D29/120.1
- 6,560,781 B1 * 5/2003 Keene et al. 2/22
- D486,610 S * 2/2004 Alivo, Jr. D29/120.1
- 2003/0088900 A1 * 5/2003 Cho 2/22

OTHER PUBLICATIONS

Shin guard, p. 15, Spalding Fall winter catalogue, 1973.*

* cited by examiner

Primary Examiner—T. Chase Nelson

(74) *Attorney, Agent, or Firm*—Hoffman, Wasson & Gitler, P.C.

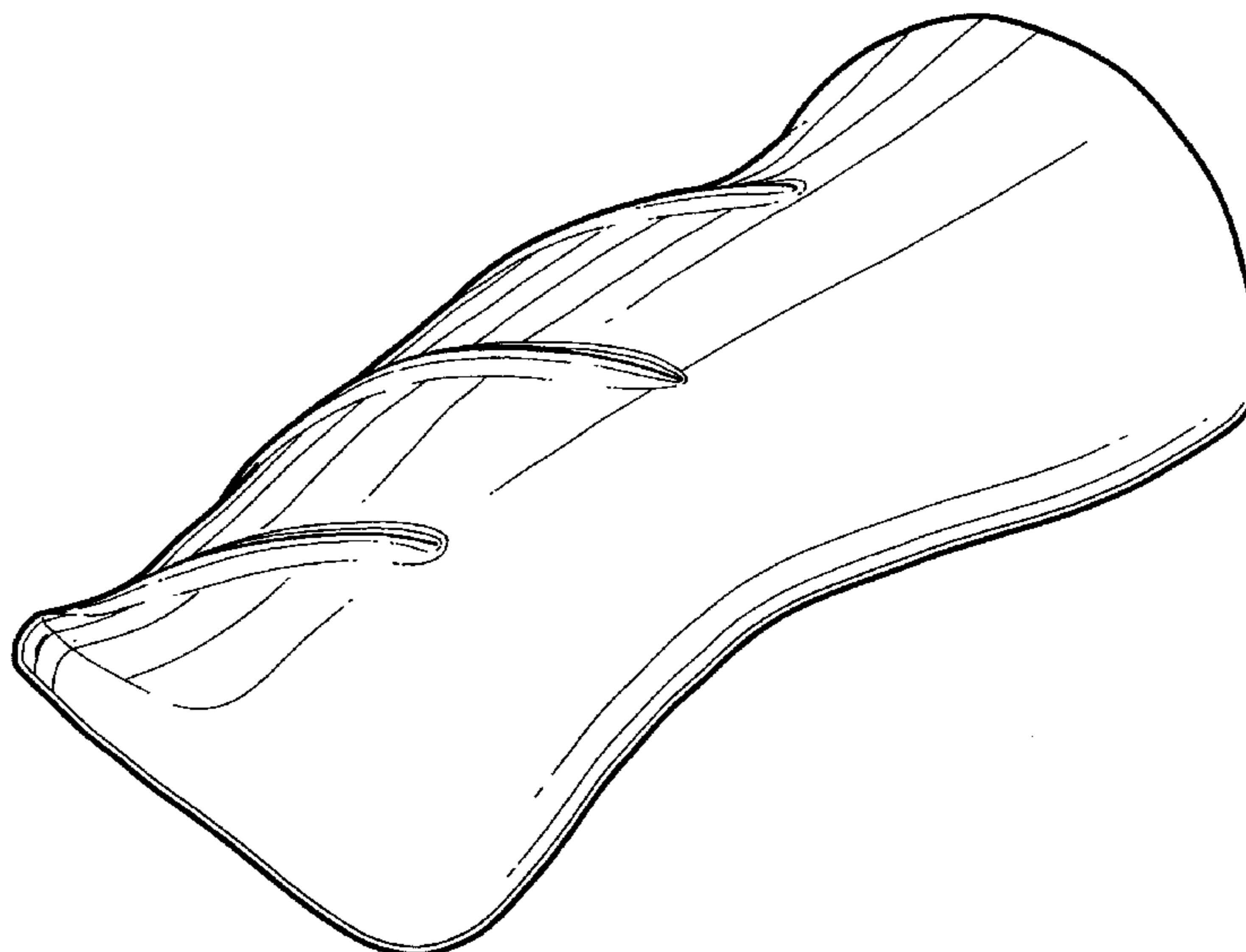
(57) **CLAIM**

The ornamental design for a shinguard, as shown and described.

DESCRIPTION

FIG. 1 is a top view of the shinguard
FIG. 2 is a rear view of the shinguard;
FIG. 3 is a bottom view of the shinguard;
FIG. 4 is a front view of the shinguard;
FIG. 5 is a left view of the shinguard;
FIG. 6 is a perspective view of the shinguard; and,
FIG. 7 is a right view of the shinguard.

1 Claim, 6 Drawing Sheets






FIG. 1

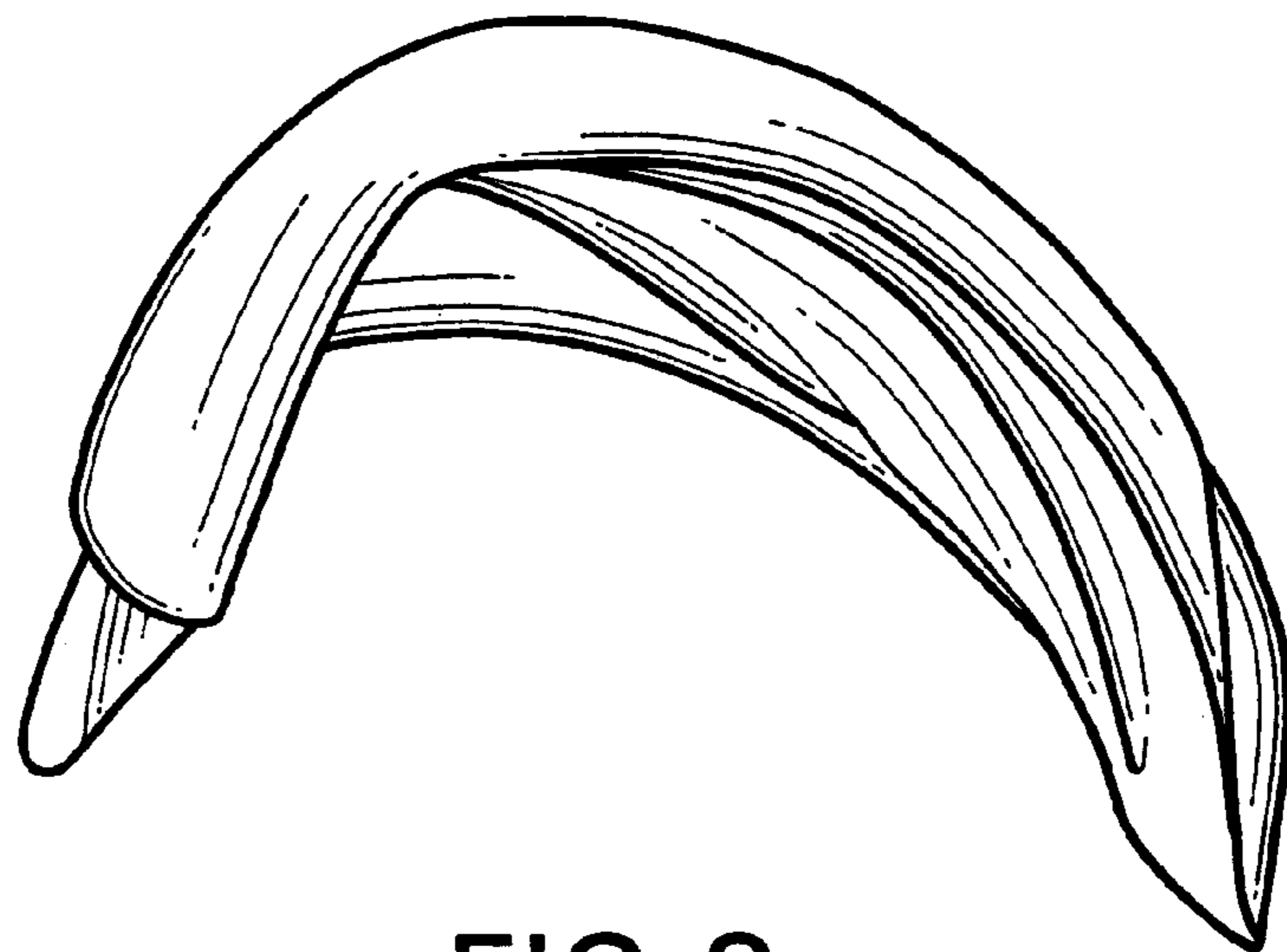


FIG. 3

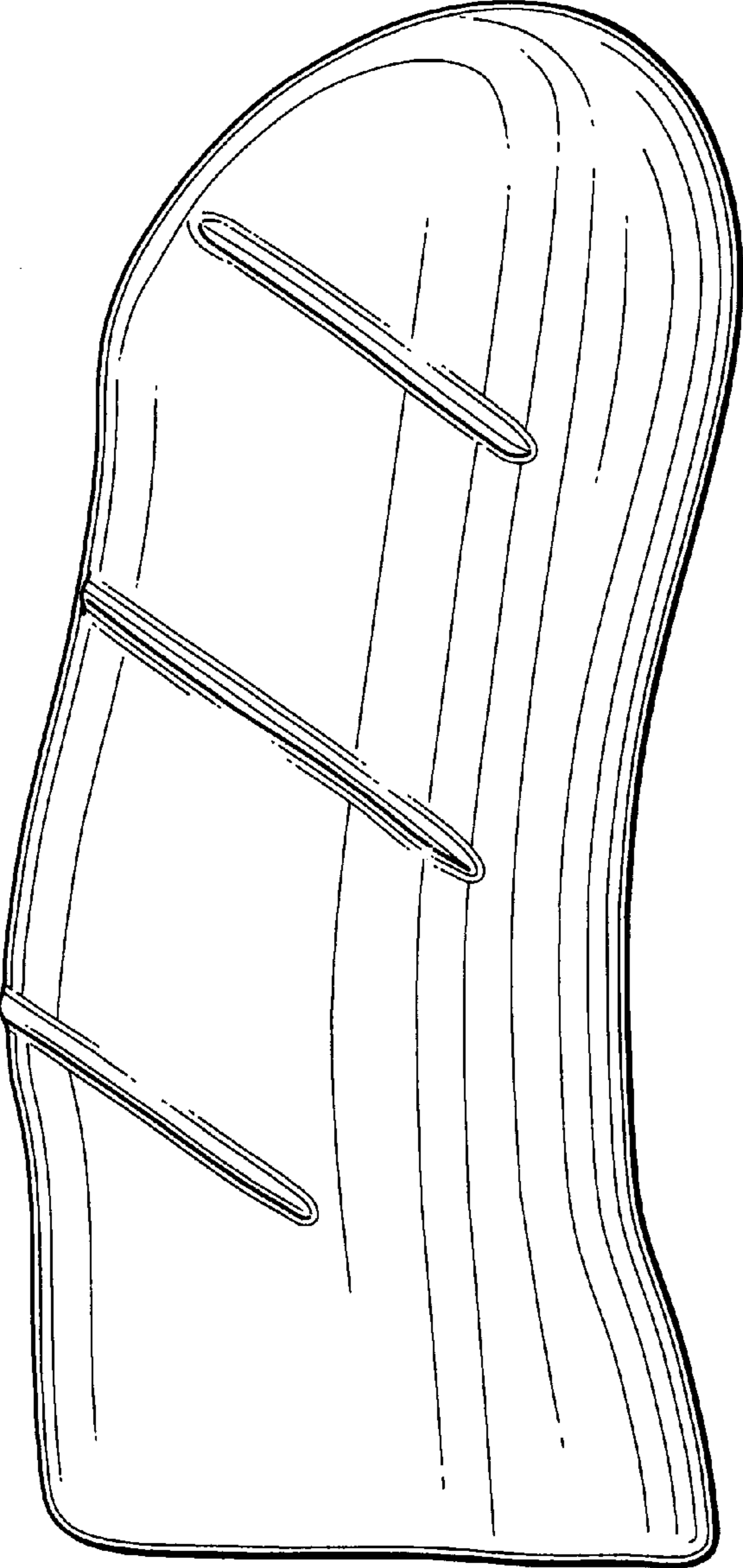


FIG. 2

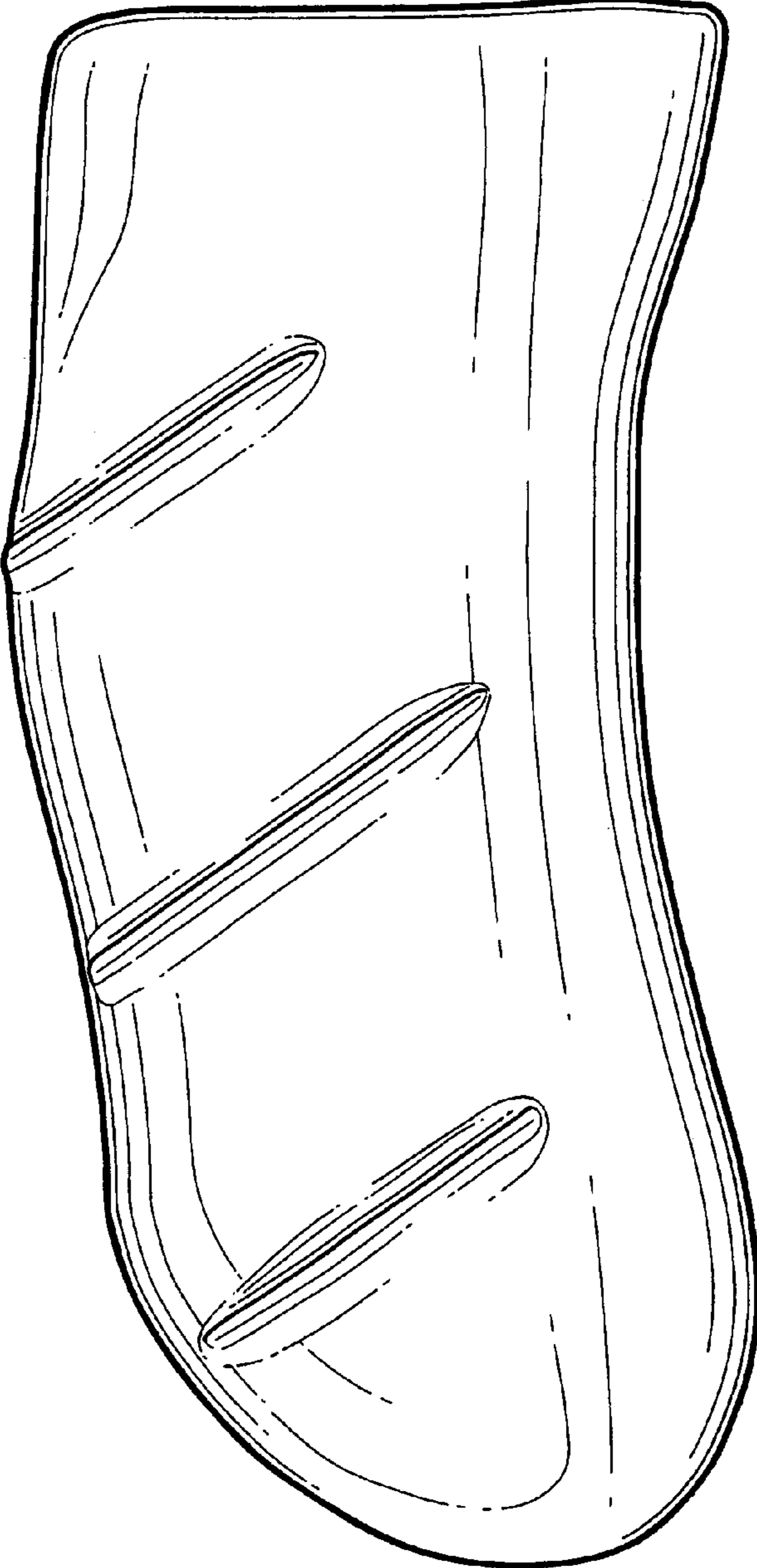


FIG.4

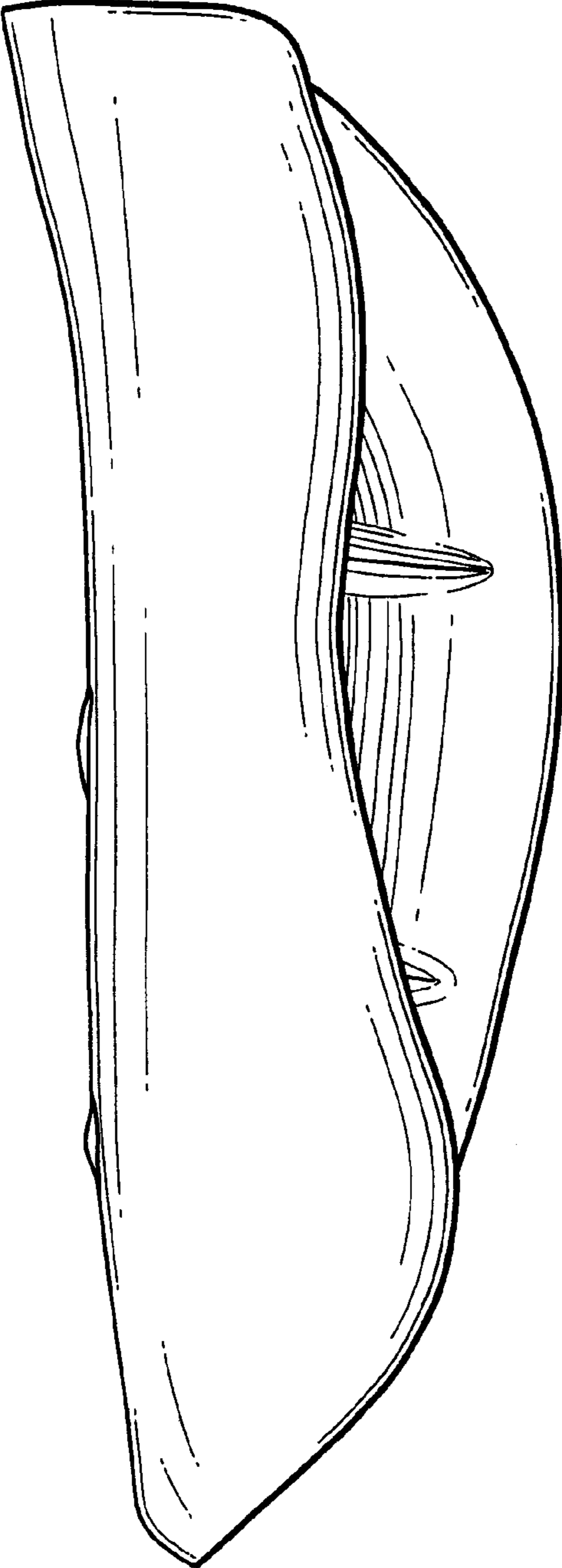


FIG. 5

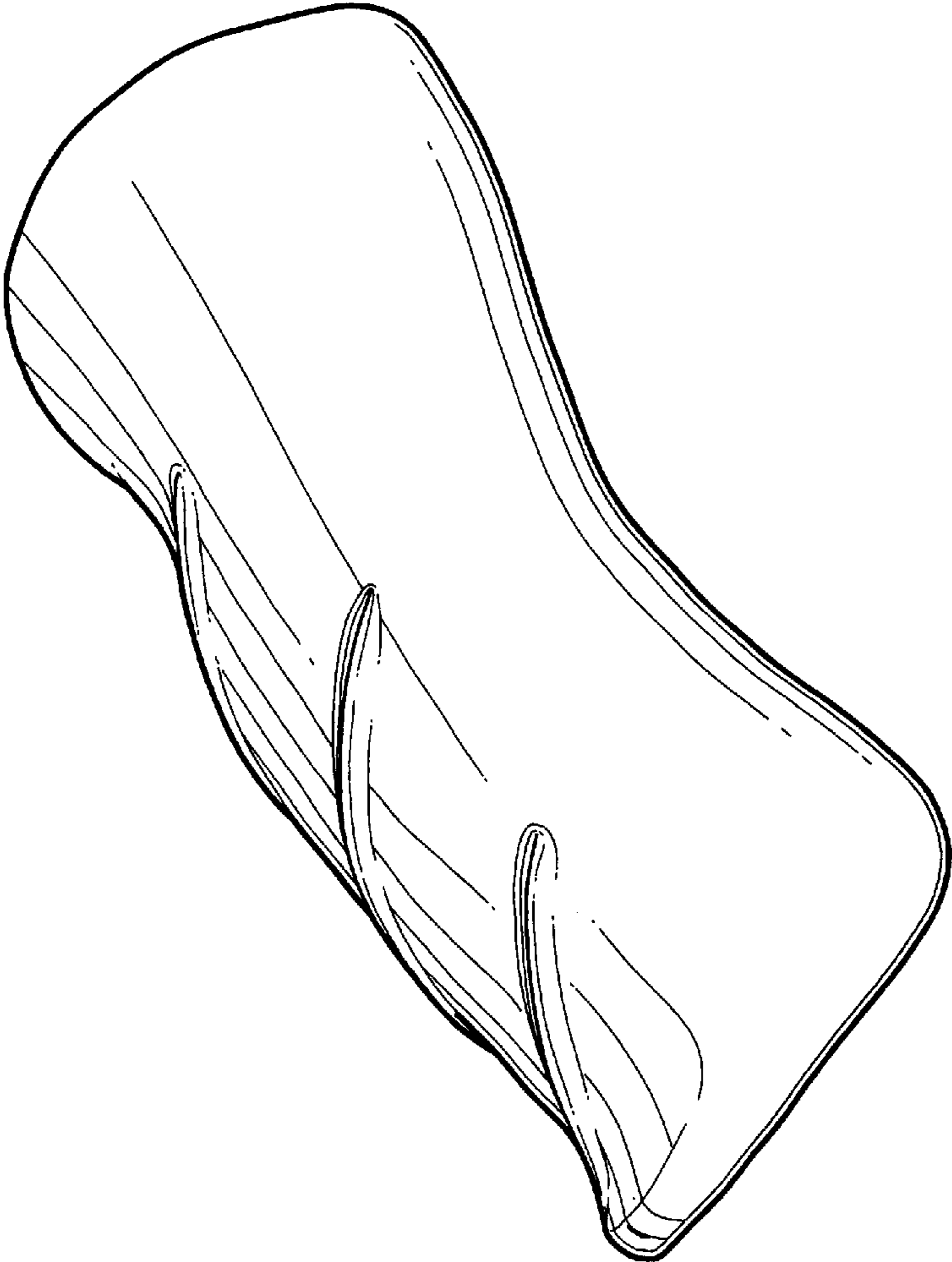


FIG. 6

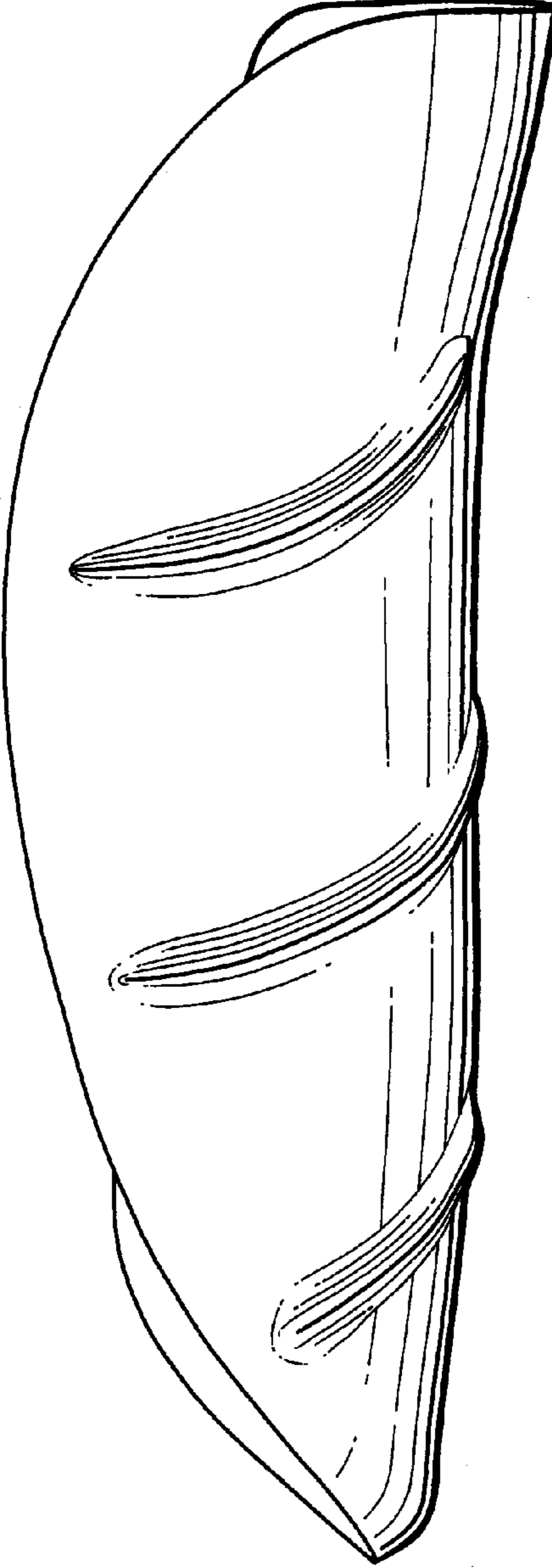


FIG. 7