



US00D536884S

(12) **United States Design Patent**
Meda

(10) **Patent No.:** **US D536,884 S**

(45) **Date of Patent:** **** Feb. 20, 2007**

(54) **CHAIR**

- (75) Inventor: **Alberto Meda**, Milan (IT)
- (73) Assignee: **Vitra Patente AG**, MuttENZ (CH)
- (**) Term: **14 Years**

- (21) Appl. No.: **29/213,515**
- (22) Filed: **Sep. 17, 2004**

(30) **Foreign Application Priority Data**

Mar. 20, 2004 (CH) 130561

- (51) **LOC (8) Cl.** **06-01**
- (52) **U.S. Cl.** **D6/334**
- (58) **Field of Classification Search** D6/334-336,
D6/349, 358, 353, 356, 360, 377, 364-366,
D6/368-370, 379-381, 500-502; 297/16.1,
297/68, 452.1, 452.2, 461, 118; D11/149;
5/12.1, 653, 655.3

See application file for complete search history.

(56) **References Cited**

U.S. PATENT DOCUMENTS

D336,795 S	6/1993	Rowe et al.	
D348,788 S	7/1994	Starck	
D351,510 S	* 10/1994	Lucci et al.	D6/372
D355,080 S	* 2/1995	Lucci et al.	D6/372
D396,563 S	* 8/1998	Meijer	D6/334
D396,760 S	* 8/1998	Leib	D6/373
D410,799 S	6/1999	Meda	
D422,424 S	* 4/2000	Gehry et al.	D6/375
D426,972 S	* 6/2000	Bellini	D6/375
D433,578 S	* 11/2000	Saul	D6/373
D436,456 S	1/2001	Neil	

(Continued)

FOREIGN PATENT DOCUMENTS

CH	131 112	12/2004
GB	2 082 781	7/1999
WO	DM/031 041	2/1995
WO	DM/037 662	3/1997
WO	DM/060 919	12/2002

OTHER PUBLICATIONS

U.S. Appl. No. 29/214,576 entitled "Chairs", filed Oct. 6, 2004, Inventor: Alberto Meda.

Primary Examiner—Sandra S. Snapp
(74) *Attorney, Agent, or Firm*—McCarter & English, LLP


(57) **CLAIM**

The ornamental design for a chair, as shown and described.

DESCRIPTION

FIG. 1 is a front perspective view of a first embodiment of a chair showing my new design;
 FIG. 2 is a front elevational view thereof;
 FIG. 3 is a rear elevational view thereof;
 FIG. 4 is a rear left side perspective view thereof;
 FIG. 5 is a rear elevational view thereof;
 FIG. 6 is a top plan view thereof;
 FIG. 7 is a bottom plan view thereof;
 FIG. 8 is a front left side perspective view of a second embodiment of a chair which is essentially identical to the one shown in FIGS. 1-7, except that it is provided with armrests;
 FIG. 9 is a front elevational view of the chair shown in FIG. 8;
 FIG. 10 is a left side elevational view of the chair shown in FIG. 8, the right side being a mirror image thereof;
 FIG. 11 is a rear left side perspective view of the chair shown in FIG. 8;
 FIG. 12 is a rear elevational view of the chair shown in FIG. 8;
 FIG. 13 is a top plan view of the chair shown in FIG. 8;
 FIG. 14 is a bottom plan view of the chair shown in FIG. 8;
 FIG. 15 is a front elevational view of a third embodiment of a chair which is essentially identical to the one shown in FIG. 1, except that the backrest has a moiré effect; and,
 FIG. 16 is a front elevational view of a fourth embodiment of a chair which is essentially identical to the one shown in FIG. 8, except that the backrest has a moiré effect.

1 Claim, 16 Drawing Sheets



US D536,884 S

Page 2

U.S. PATENT DOCUMENTS

D436,768 S	1/2001	Jenkins et al.	
D437,497 S	2/2001	Brauning	
D446,033 S	8/2001	Koepke et al.	
D449,938 S	* 11/2001	Vanderiet et al.	D6/380
D451,293 S	12/2001	Su	
D456,154 S	* 4/2002	Huynh et al.	D6/336
D457,007 S	* 5/2002	Pearce et al.	D6/368
D464,495 S	* 10/2002	Chu	D6/374
D467,749 S	12/2002	Lepper et al.	
D474,040 S	5/2003	Meda	
D475,212 S	* 6/2003	Savini	D6/374
D475,544 S	* 6/2003	Chadwick et al.	D6/380
D476,495 S	* 7/2003	Tsai	D6/380
D492,131 S	6/2004	Starck	
D499,564 S	12/2004	Meda	
D518,304 S	* 4/2006	Crescenti	D6/373
D519,294 S	* 4/2006	Frenkler et al.	D6/375
D524,071 S	* 7/2006	Brooks	D6/379

* cited by examiner



FIG. 1




FIG. 2




FIG. 3



FIG. 4



FIG. 5




FIG. 6




FIG. 7




FIG. 8



FIG. 9




FIG. 10



FIG. 11




FIG. 12




FIG. 13



FIG. 14




FIG. 15



FIG. 16

UNITED STATES PATENT AND TRADEMARK OFFICE
CERTIFICATE OF CORRECTION

PATENT NO. : Des. 536,884 S
APPLICATION NO. : 29/213515
DATED : February 20, 2007
INVENTOR(S) : Alberto Meda

Page 1 of 1

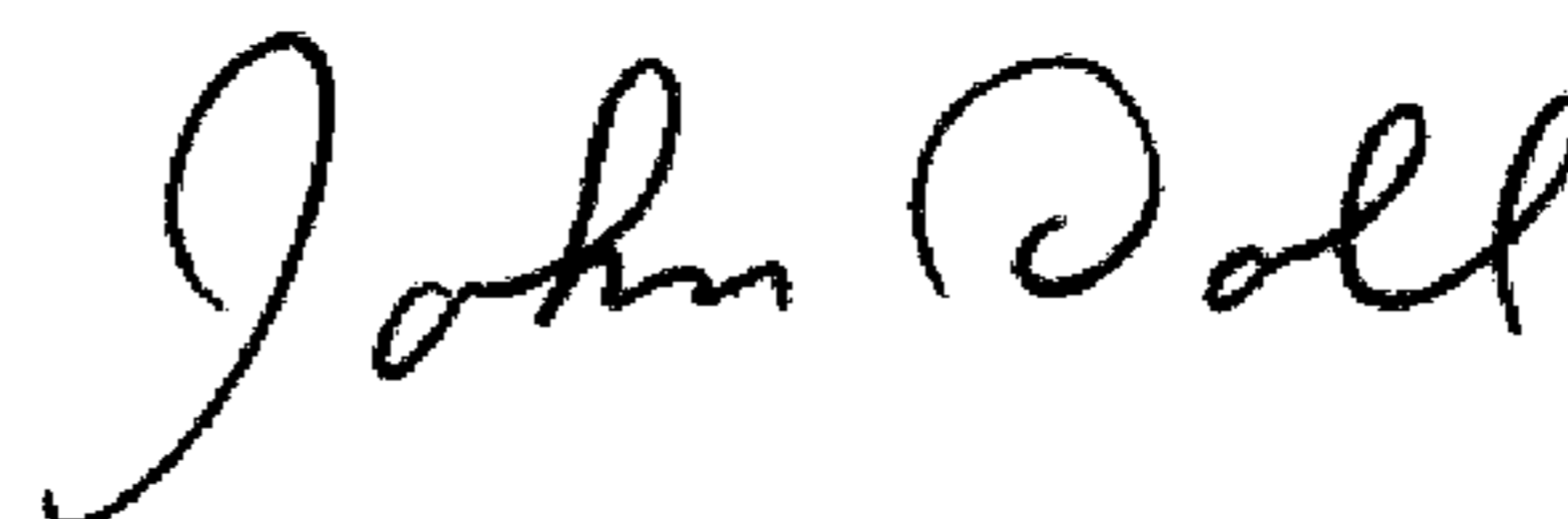
It is certified that error appears in the above-identified patent and that said Letters Patent is hereby corrected as shown below:

The figure description for Figure 3 should read as follows:

--Fig. 3 is a right side elevational view thereof;--

Signed and Sealed this

Fourteenth Day of April, 2009



JOHN DOLL
Acting Director of the United States Patent and Trademark Office