



US00D536837S

(12) **United States Design Patent** (10) **Patent No.:** **US D536,837 S**
Jaeger (45) **Date of Patent:** **** Feb. 13, 2007**

(54) **GLOVE PALM PATTERN** 6,845,519 B2 * 1/2005 Garneau 2/161.1
D514,771 S * 2/2006 Jaeger D2/623
(75) Inventor: **Eric M. Jaeger**, Manhattan Beach, CA 7,100,212 B2 * 9/2006 Jaeger 2/161.1
(US) 2004/0025226 A1 * 2/2004 Jaeger 2/161.6

(73) Assignee: **Ironclad Performance Wear Corp.**, El Sugundo, CA (US)

(**) Term: **14 Years**

(21) Appl. No.: **29/251,458**

(22) Filed: **Jan. 9, 2006**

(51) **LOC (8) Cl.** **02-06**

(52) **U.S. Cl.** **D29/123**

(58) **Field of Classification Search** D29/113,
D29/116, 116.3, 117.1, 117.2, 123; D2/610,
D2/616-621, 623; D24/190; 2/1, 455, 16,
2/19-20, 162, 165-167, 159-160, 161.1,
2/161.2, 161.3, 161.4, 161.5, 161.6, 161.7,
2/161.8, 908, 917; D32/43; D30/158; D28/63
See application file for complete search history.

(56) **References Cited**

U.S. PATENT DOCUMENTS

2,411,880 A * 12/1946 Jackson D29/113

* cited by examiner

Primary Examiner—Robert A. Delehanty

(74) *Attorney, Agent, or Firm*—Irving Keschner

(57) **CLAIM**

The ornamental design for a glove palm pattern, as shown.

DESCRIPTION

FIG. 1 is a front plan view of the palm pattern of the right hand glove of the present invention;

FIG. 2 is an enlarged view of a portion of the glove palm pattern;


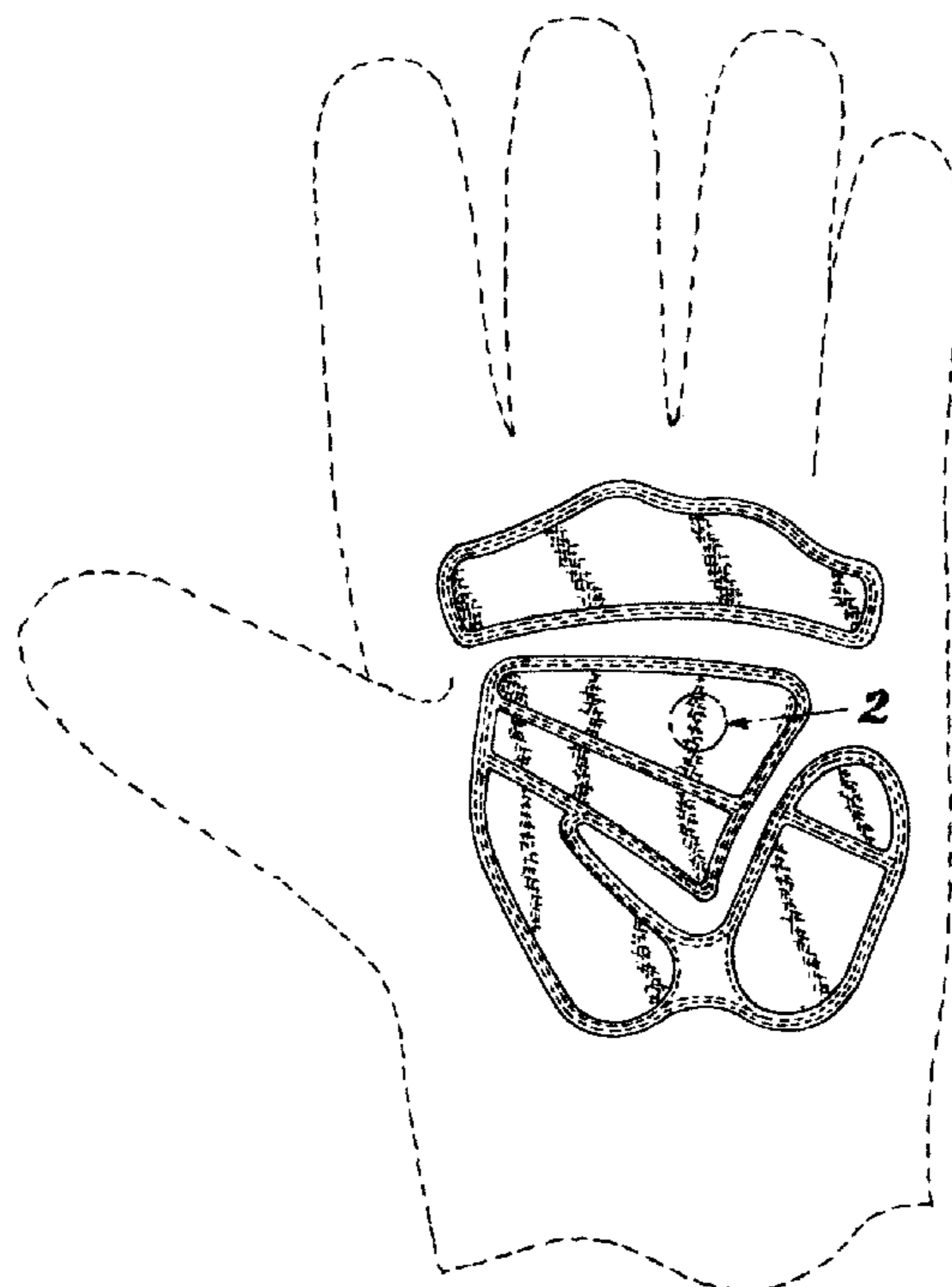
FIG. 3 is a top view of the pattern shown in FIG. 1;

FIG. 4 is a bottom view of the pattern shown in FIG. 1;

FIG. 5 is a left side view of the pattern shown in FIG. 1; and,

FIG. 6 is the right side view of the pattern shown in FIG. 1.

1 Claim, 2 Drawing Sheets



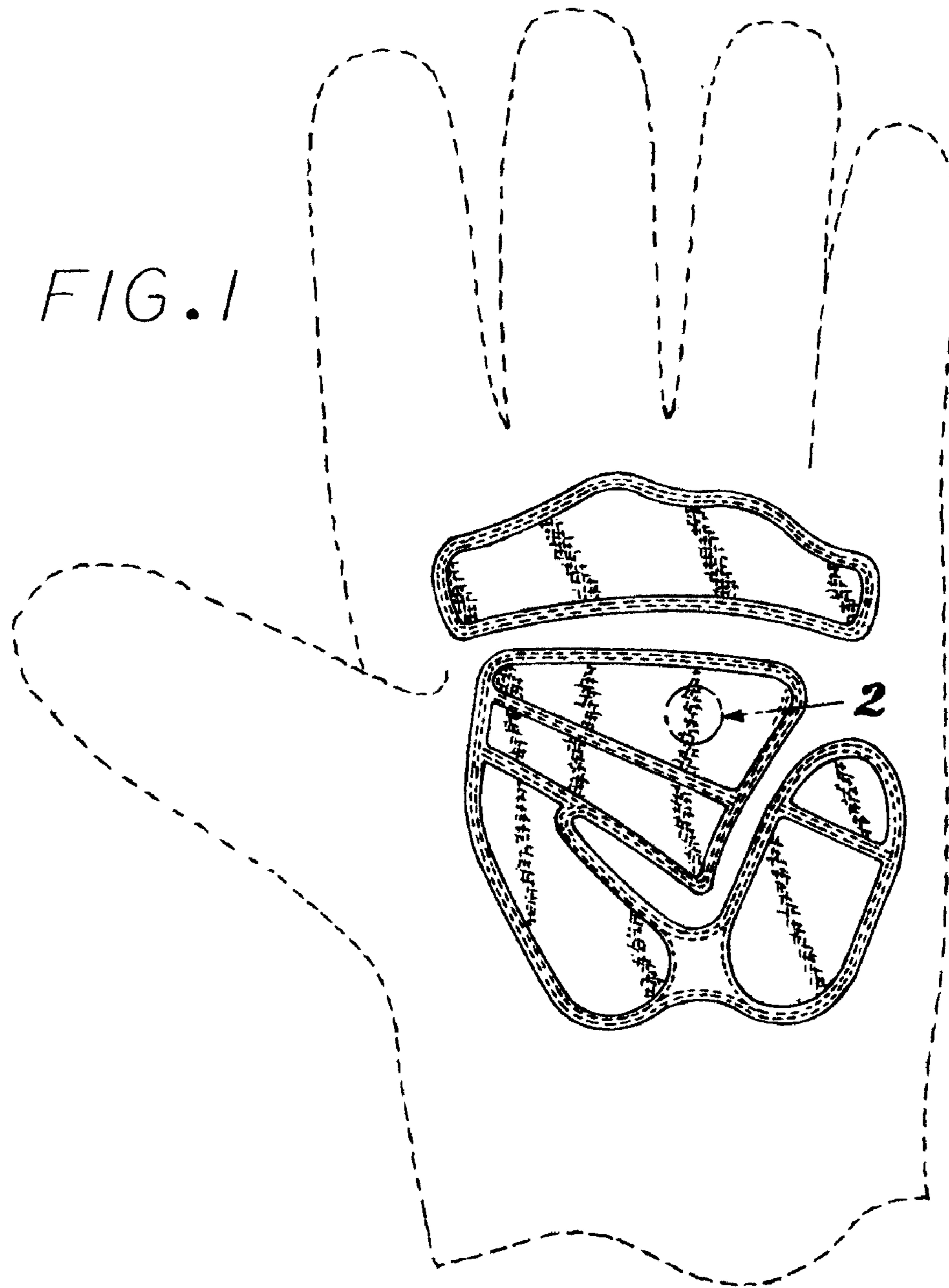


FIG. 2




FIG. 3

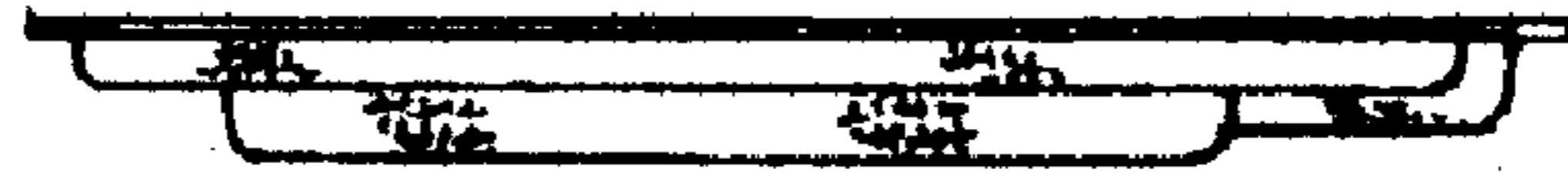


FIG. 4



FIG. 5

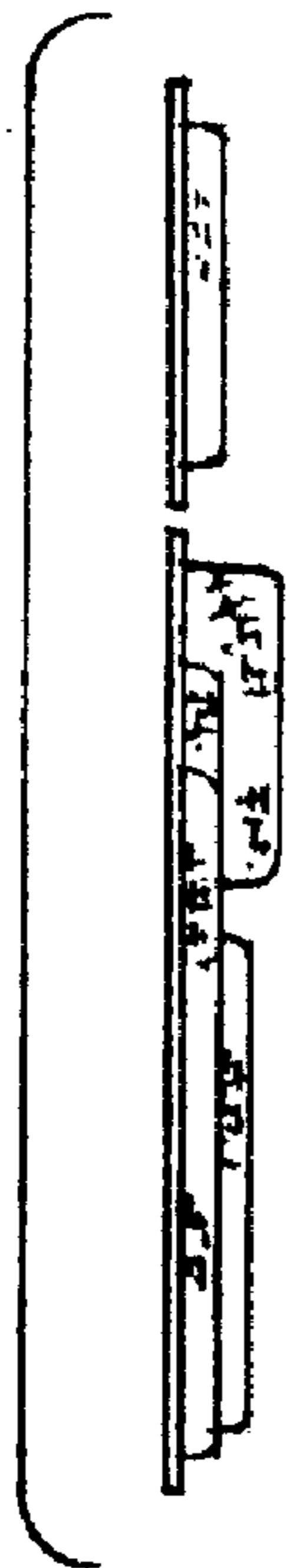


FIG. 6

