



US00D533996S

(12) **United States Design Patent**
Cassegrain

(10) **Patent No.:** **US D533,996 S**

(45) **Date of Patent:** **** Dec. 26, 2006**

(54) **HANDBAG**

(75) Inventor: **Philippe Cassegrain**, Paris (FR)

(73) Assignee: **S.A.S. Jean Cassegrain**, Paris (FR)

(**) Term: **14 Years**

(21) Appl. No.: **29/260,318**

(22) Filed: **May 23, 2006**

(51) **LOC (8) Cl.** **03-01**

(52) **U.S. Cl.** **D3/232**

(58) **Field of Classification Search** D3/232,
D3/233, 243, 245, 246, 303, 900, 902; 150/100,
150/106, 107, 108, 110, 111, 112, 117, 118;
190/100, 106, 108, 109, 111, 112, 113, 115,
190/119, 900, 901, 903; 383/6, 25, 30, 31,
383/37, 38, 40, 41, 42, 66, 78, 84, 92, 98
See application file for complete search history.

(56) **References Cited**

U.S. PATENT DOCUMENTS

D223,315 S * 4/1972 Koerber D3/303
D252,355 S * 7/1979 Uber D3/303
D288,744 S * 3/1987 Taylor D3/303

4,811,768 A * 3/1989 Williams 150/134
D343,951 S * 2/1994 Petty et al. D3/243
D507,107 S * 7/2005 Goldberg D3/246

* cited by examiner

Primary Examiner—Louis S. Zarfes

Assistant Examiner—Monica A. Weingart

(74) *Attorney, Agent, or Firm*—Gottlieb, Rackman & Reisman, P.C.

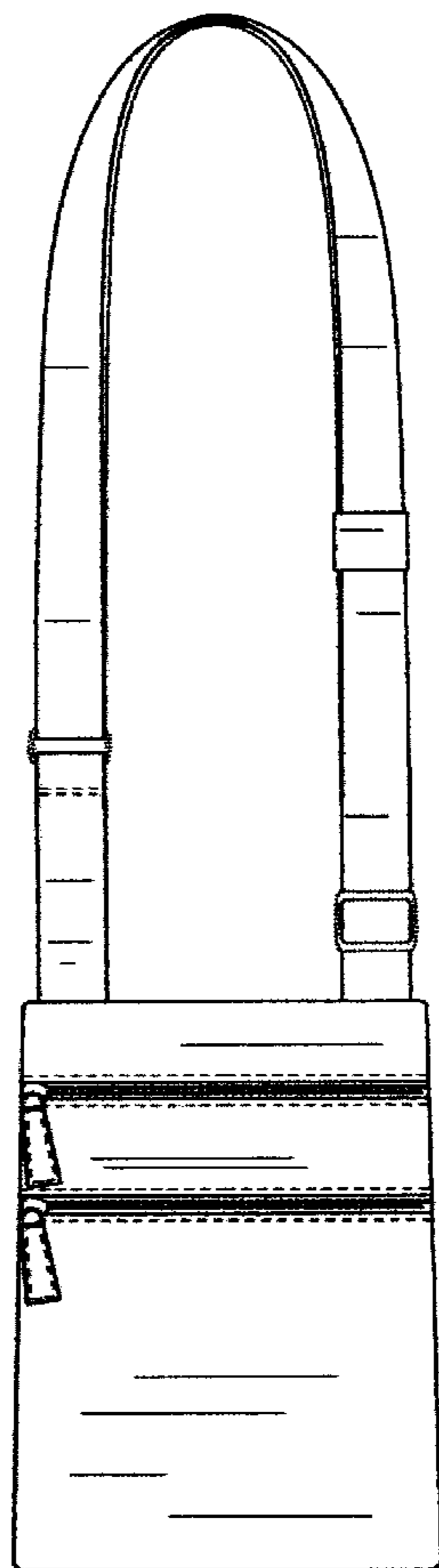
(57) **CLAIM**

The ornamental design for a handbag, as shown and described.

DESCRIPTION

FIG. 1 is a bottom plan view of a handbag showing my new design;
FIG. 2 is a right side elevation view thereof;
FIG. 3 is a front elevation view thereof;
FIG. 4 is a left side elevation view thereof;
FIG. 5 is a rear elevation view thereof; and,
FIG. 6 is a top plan view thereof.
The broken line showing of stitching and hardware, in FIGS. 2–6, is for illustrative purposes only and forms no part of the claimed design.

1 Claim, 1 Drawing Sheet






FIG. 1



FIG. 2

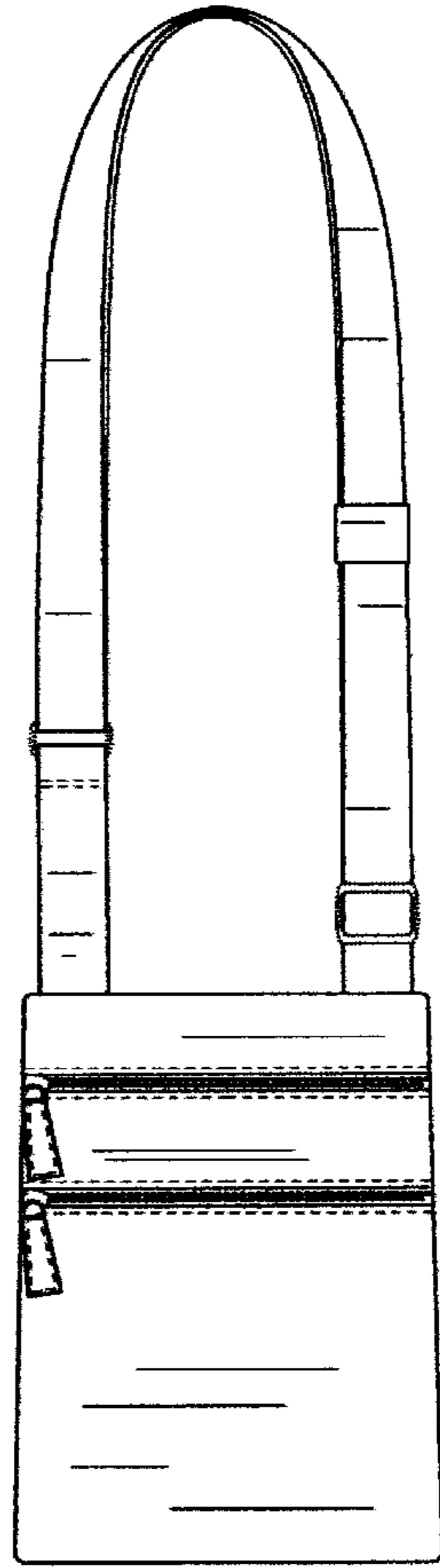


FIG. 3



FIG. 4

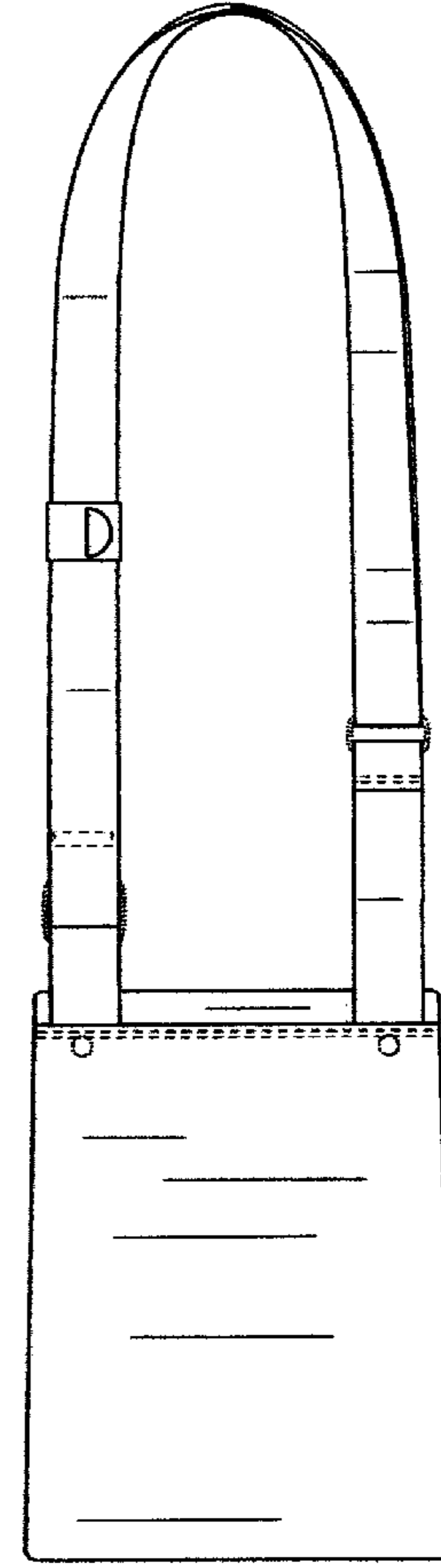


FIG. 5



FIG. 6