



US00D532996S

(12) **United States Design Patent**
Wolfkill

(10) **Patent No.:** **US D532,996 S**

(45) **Date of Patent:** **** Dec. 5, 2006**

(54) **PLAQUE TO DISPLAY QUARTERS**

D448,912 S 10/2001 Galbraith D99/34
D454,244 S 3/2002 Scheff D99/34
D457,285 S 5/2002 Reidenbach D99/34
6,679,372 B1 1/2004 Shaffler 206/0.84

(76) Inventor: **Albert Wolfkill**, 3112 Lynch Rd.,
Sparrows Point, MD (US) 21219

(**) Term: **14 Years**

* cited by examiner

(21) Appl. No.: **29/221,745**

Primary Examiner—Caron D. Veynar

(22) Filed: **Jan. 19, 2005**

Assistant Examiner—Sydney R. Buffalow

(51) **LOC (8) Cl.** **06-04**

(74) *Attorney, Agent, or Firm*—Goldstein Law Offices P.C.

(52) **U.S. Cl.** **D6/469**; D99/34

(58) **Field of Classification Search** D6/300,
D6/301, 309, 469, 470; 40/700, 735; D99/34,
D99/35; 206/0.83, 0.84, 0.82, 782
See application file for complete search history.

(57) **CLAIM**

The ornamental design for a plaque to display quarters, as shown and described.

(56) **References Cited**

DESCRIPTION

U.S. PATENT DOCUMENTS

- 2,991,577 A * 7/1961 Bellocchio 40/738
- D198,680 S * 7/1964 Waller D24/227
- 3,760,521 A * 9/1973 Barraya 40/720
- D344,188 S * 2/1994 Dominguez et al. D6/303
- 5,349,770 A * 9/1994 Bursey et al. 40/124.2
- D430,719 S * 9/2000 Tolle D99/34

FIG. 1 is a perspective view of the plaque to display quarters in full lines.

FIG. 2 is a front elevational view of the plaque to display quarters.

FIG. 3 is a rear elevational view thereof.

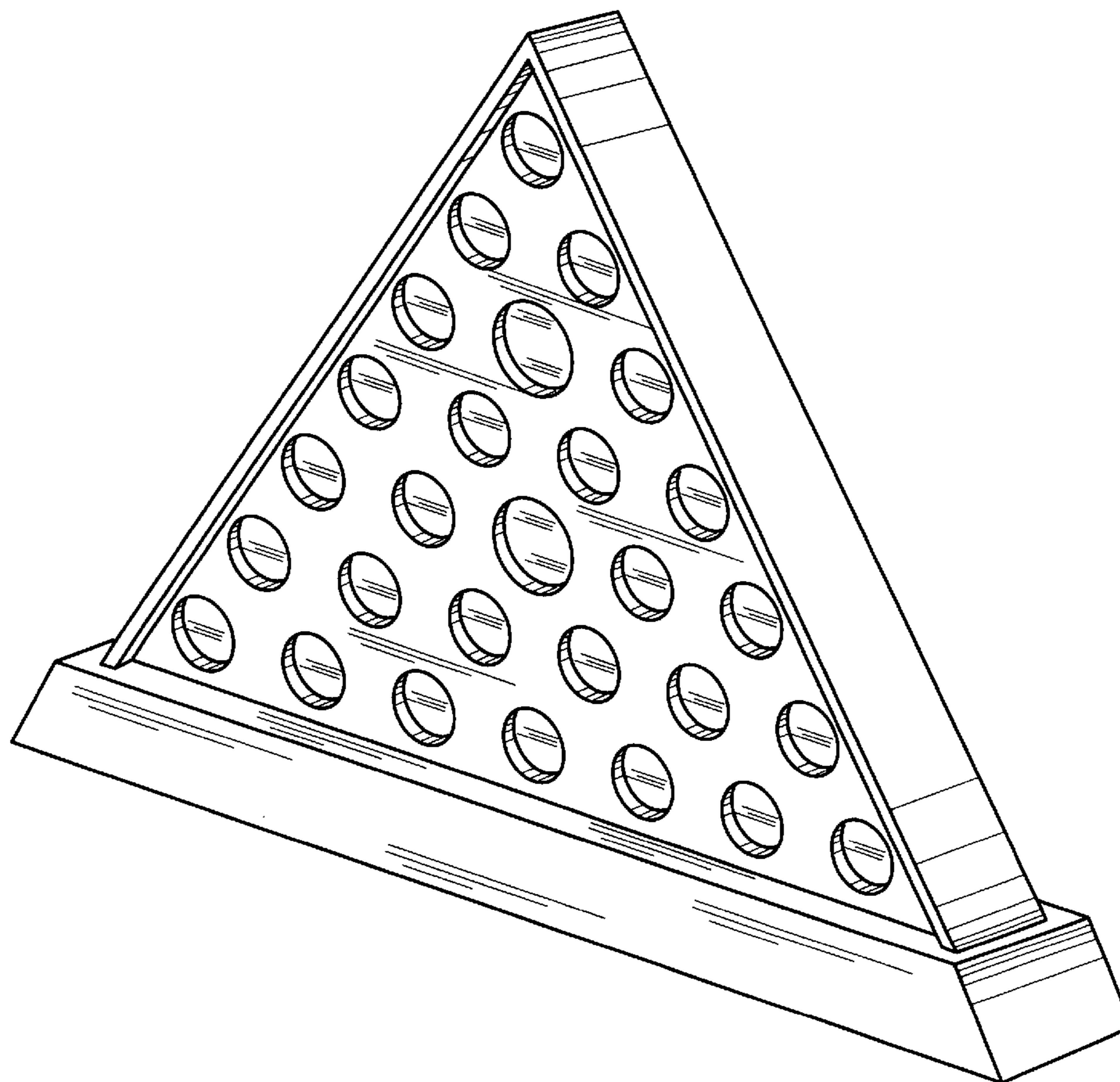
FIG. 4 is a right side elevational view thereof.

FIG. 5 is a left side elevational view thereof.

FIG. 6 is a top plan view thereof; and,

FIG. 7 is a bottom plan view thereof.

1 Claim, 3 Drawing Sheets



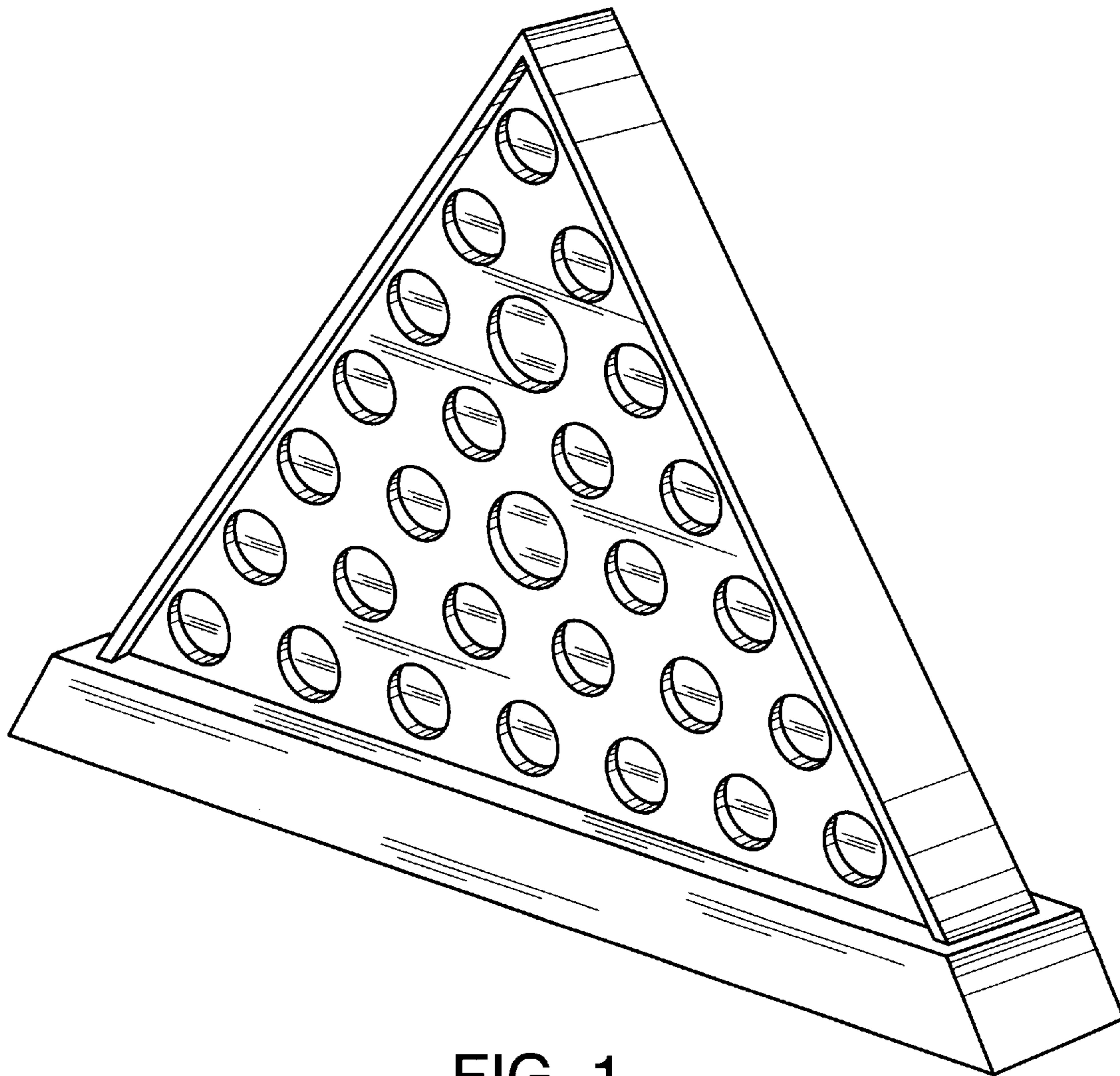


FIG. 1

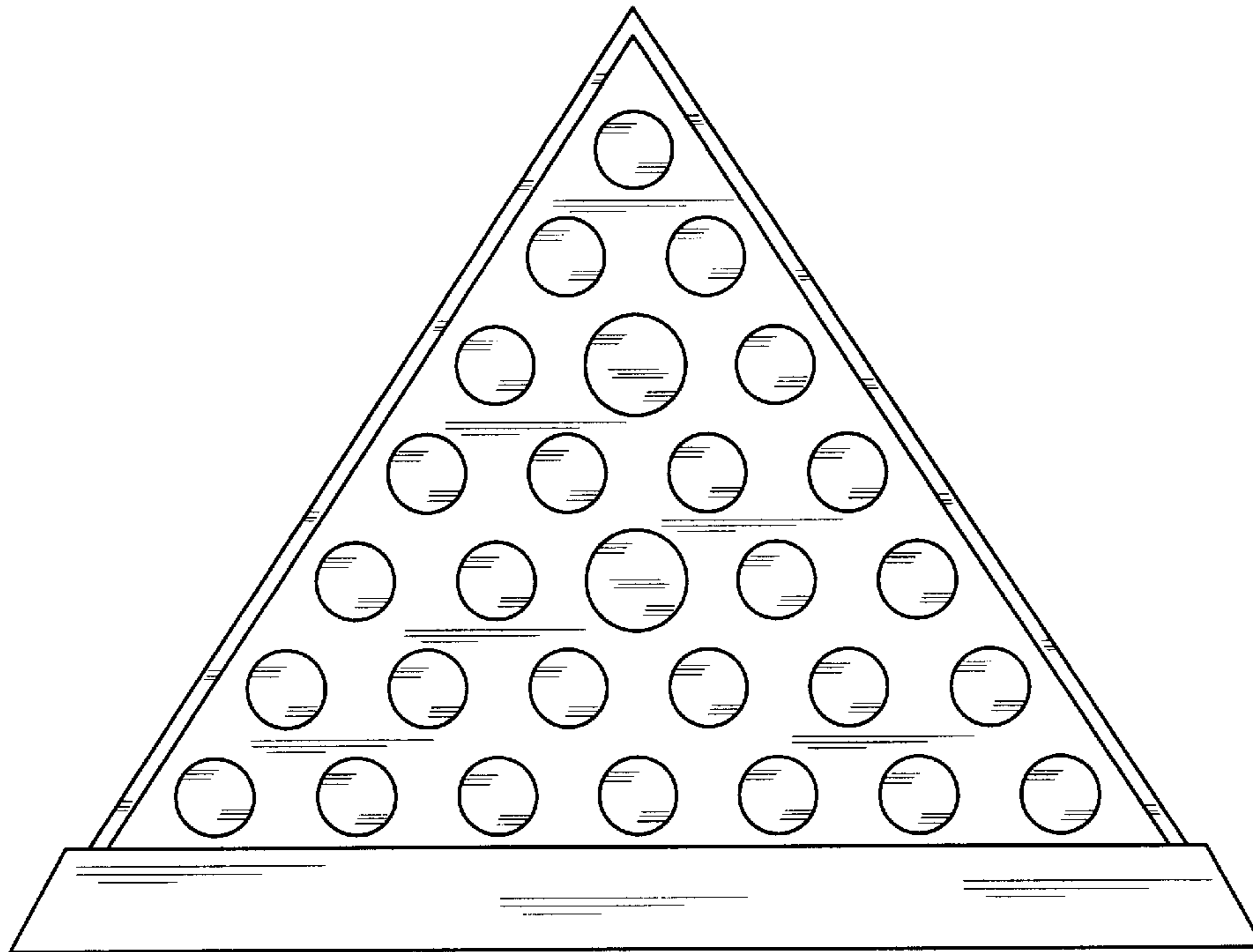


FIG. 2

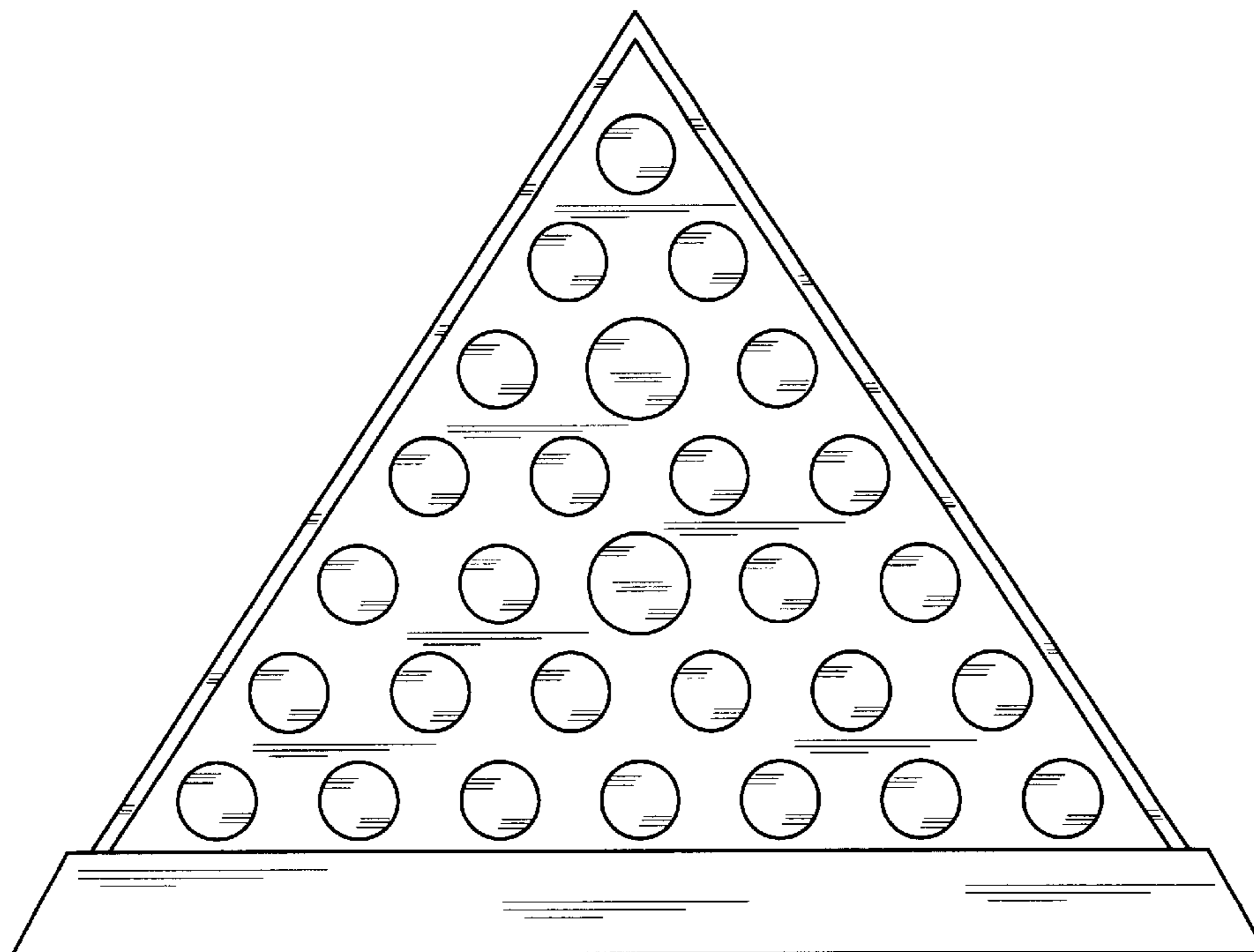


FIG. 3



FIG. 4




FIG. 5




FIG. 6




FIG. 7