



US00D528182S

(12) **United States Design Patent**
Rominger

(10) **Patent No.:** **US D528,182 S**

(45) **Date of Patent:** **** Sep. 12, 2006**

(54) **LOUNGER FOR DECK AND POOL USE**

(75) **Inventor:** **Patrick L. Rominger**, Wichita Falls,
TX (US)

(73) **Assignee:** **TRC Recreation, LP**, Wichita Falls,
TX (US)

(**) **Term:** **14 Years**

(21) **Appl. No.:** **29/238,747**

(22) **Filed:** **Sep. 20, 2005**

(51) **LOC (8) Cl.** **21-06**

(52) **U.S. Cl.** **D21/809**

(58) **Field of Classification Search** D21/769-770,
D21/801, 803, 809; D6/392, 596, 601, 604;
472/128-129; D12/5, 6, 316; 114/253, 345-346;
441/35, 66, 40-42, 129-132
See application file for complete search history.

(56) **References Cited**

U.S. PATENT DOCUMENTS

2,850,252	A	*	9/1958	Ford	244/114	R
2,857,957	A		10/1958	Gay			
3,336,610	A		8/1967	Geddings			
3,808,616	A		5/1974	White			
4,006,503	A	*	2/1977	Wood	441/129	
D274,493	S		7/1984	Dyby			
4,518,203	A		5/1985	White			
4,634,393	A	*	1/1987	Wood	441/129	
4,654,907	A		4/1987	Haugaard			
D299,988	S		2/1989	Parabita			
D303,560	S	*	9/1989	Scheurer	D21/809	
D306,472	S	*	3/1990	Scheurer	D21/809	
D306,473	S	*	3/1990	Scheurer	D21/809	
D306,474	S	*	3/1990	Scheurer	D21/809	
5,265,292	A		11/1993	Underell			
5,314,395	A		5/1994	Ciolino			

D349,146	S	*	7/1994	Mahler	D21/809	
D355,004	S		1/1995	Hanning, Jr.			
5,384,923	A		1/1995	Hwang et al.			
D365,934	S		1/1996	Dean			
D368,199	S		3/1996	Winslow et al.			
D368,381	S		4/1996	Lang			
D376,945	S		12/1996	Bonaddio et al.			
D382,756	S	*	8/1997	Ryan	D6/608	
5,779,513	A	*	7/1998	Burton et al.	441/129	
D407,785	S		4/1999	Scheurer et al.			
D409,268	S	*	5/1999	O'Rourke	D21/809	
6,062,930	A		5/2000	Smith			
D486,876	S	*	2/2004	Wilbanks	D21/809	

OTHER PUBLICATIONS

Bart's Catalog, 1987, p. 28, 'Sunsearcher II', top of page.*

* cited by examiner

Primary Examiner—Robert M. Spear

Assistant Examiner—Zenia I. Bennett

(74) *Attorney, Agent, or Firm*—Dennis T. Griggs

(57) **CLAIM**

The ornamental design for a lounge for deck and pool use, as shown and described.

DESCRIPTION

FIG. 1 is a perspective view of a lounge for deck and pool use.

FIG. 2 is a front elevational view thereof;

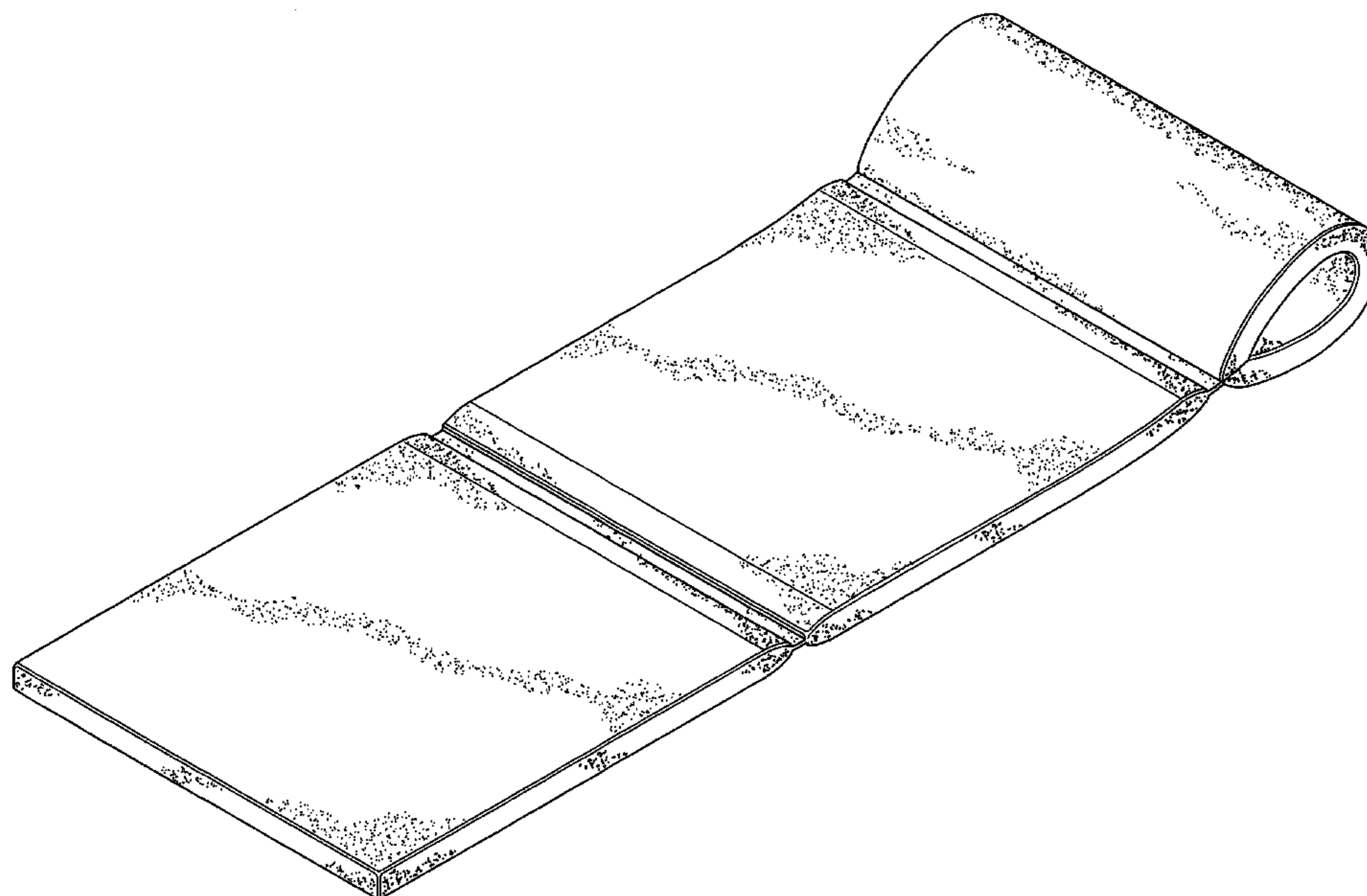
FIG. 3 is a right side elevational view thereof, the left side elevational view being a mirror image thereof;

FIG. 4 is a rear elevational view thereof;

FIG. 5 is a top plan view thereof, the bottom plan view being a mirror image thereof; and,

FIG. 6 is a perspective view of my foldable lounge shown in folded condition.

1 Claim, 4 Drawing Sheets



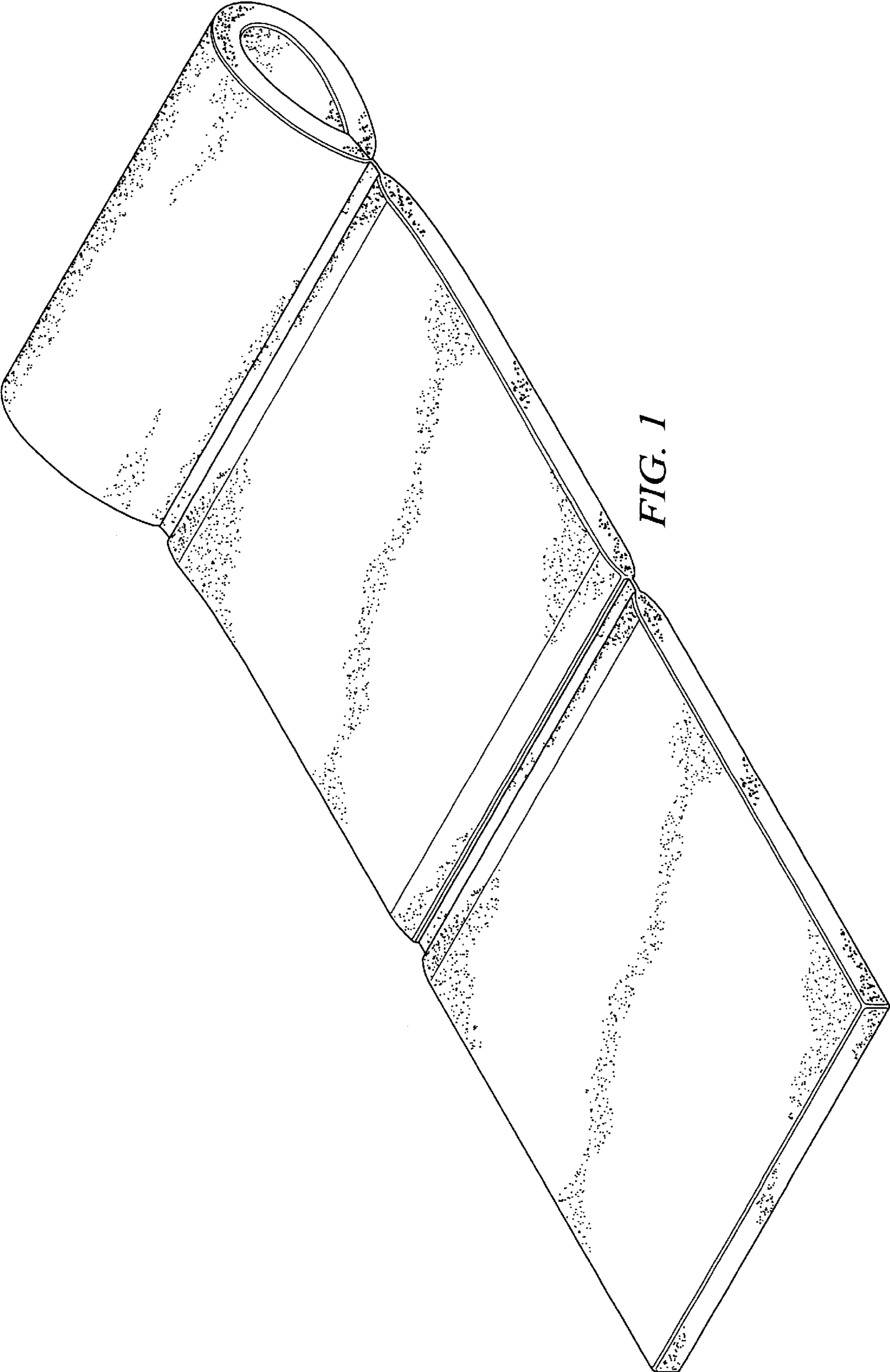


FIG. 1




FIG. 2



FIG. 3



FIG. 4




FIG. 5

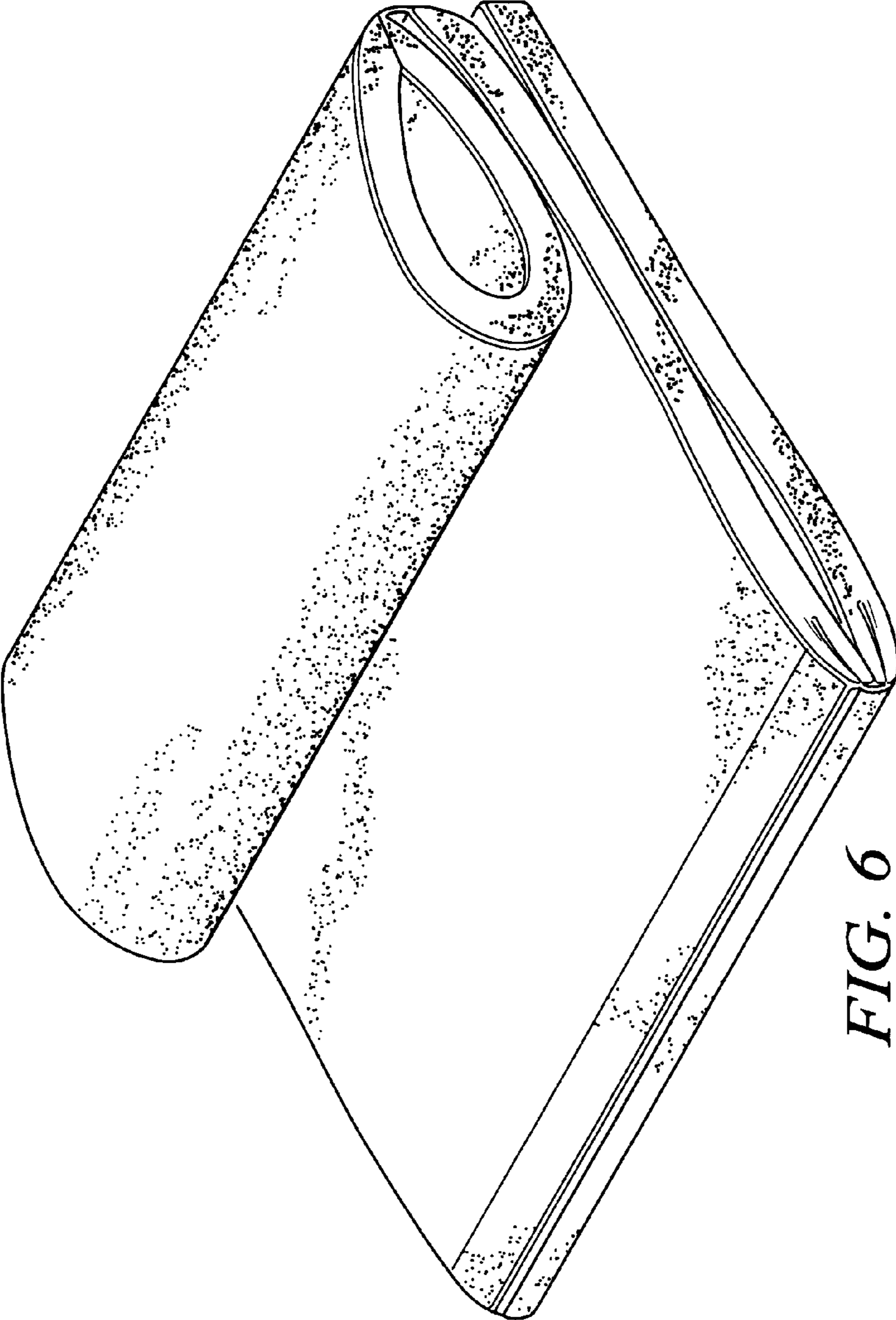


FIG. 6