



US00D527552S

(12) **United States Design Patent**
Searl

(10) **Patent No.:** **US D527,552 S**

(45) **Date of Patent:** **** Sep. 5, 2006**

(54) **BENT PLATE TABLE**

D405,991 S * 2/1999 Kramer et al. D6/484

(76) **Inventor:** **David R. Searl**, 2001 Old Airport Rd.,
Weatherford, TX (US) 76087

OTHER PUBLICATIONS

View Rite Feb. 28, 1986, Innovations 87 box, riser at lower
right.*

(**) **Term:** **14 Years**

* cited by examiner

(21) **Appl. No.:** **29/205,925**

Primary Examiner—Janice Seeger

(22) **Filed:** **May 24, 2004**

(74) *Attorney, Agent, or Firm*—Robert Efrain Nail

(51) **LOC (8) Cl.** **06-03**

(52) **U.S. Cl.** **D6/485**

(58) **Field of Classification Search** D6/480–489,
D6/495, 497–499, 511; 108/151, 153.1, 155,
108/156, 157.1, 161; 248/188, 188.1, 188.7,
248/188.8

(57) **CLAIM**

The ornamental design for an bent plate table, as shown and
described.

See application file for complete search history.

DESCRIPTION

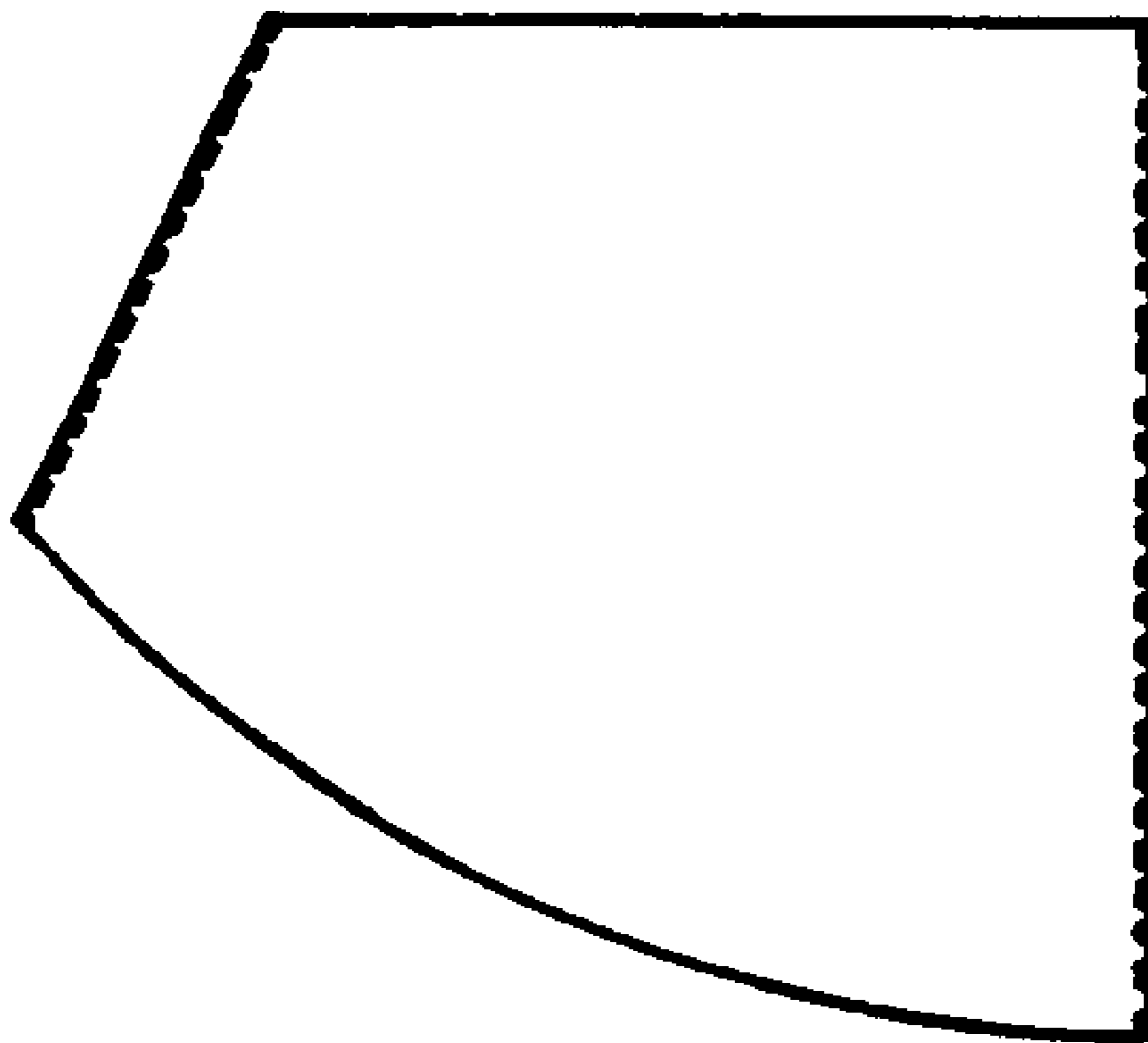
(56) **References Cited**

FIG. 1 is a top view of the article.
FIG. 2 is a bottom view of the article.
FIG. 3 is a perspective view of the article.
FIG. 4 is a front side view of the article.
FIG. 5 is a left side view of the article.
FIG. 6 is a back side view of the article.

U.S. PATENT DOCUMENTS

D282,034 S * 1/1986 Janke D6/480
D306,243 S * 2/1990 Livi D6/485
D347,342 S * 5/1994 Ghini D6/485
D391,106 S * 2/1998 Camilo D6/562

1 Claim, 1 Drawing Sheet



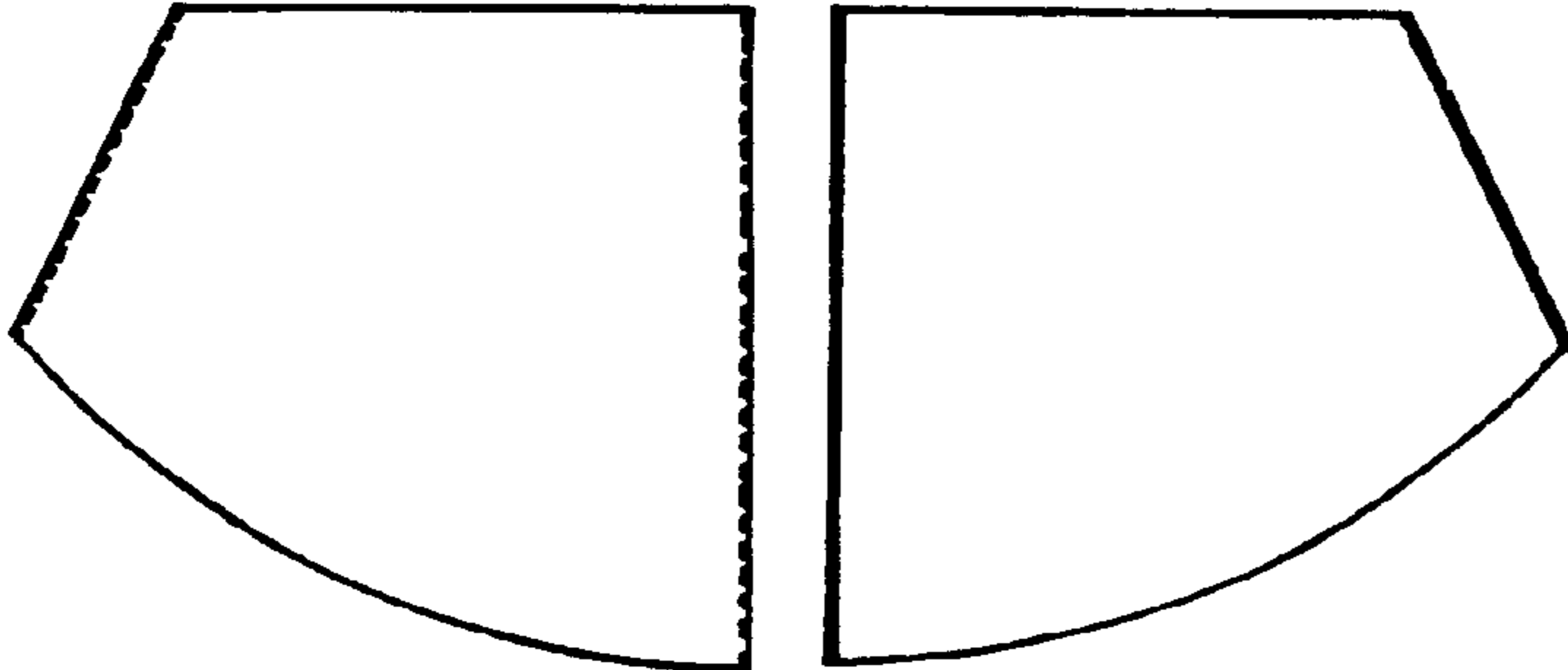


FIG. 1

FIG. 2

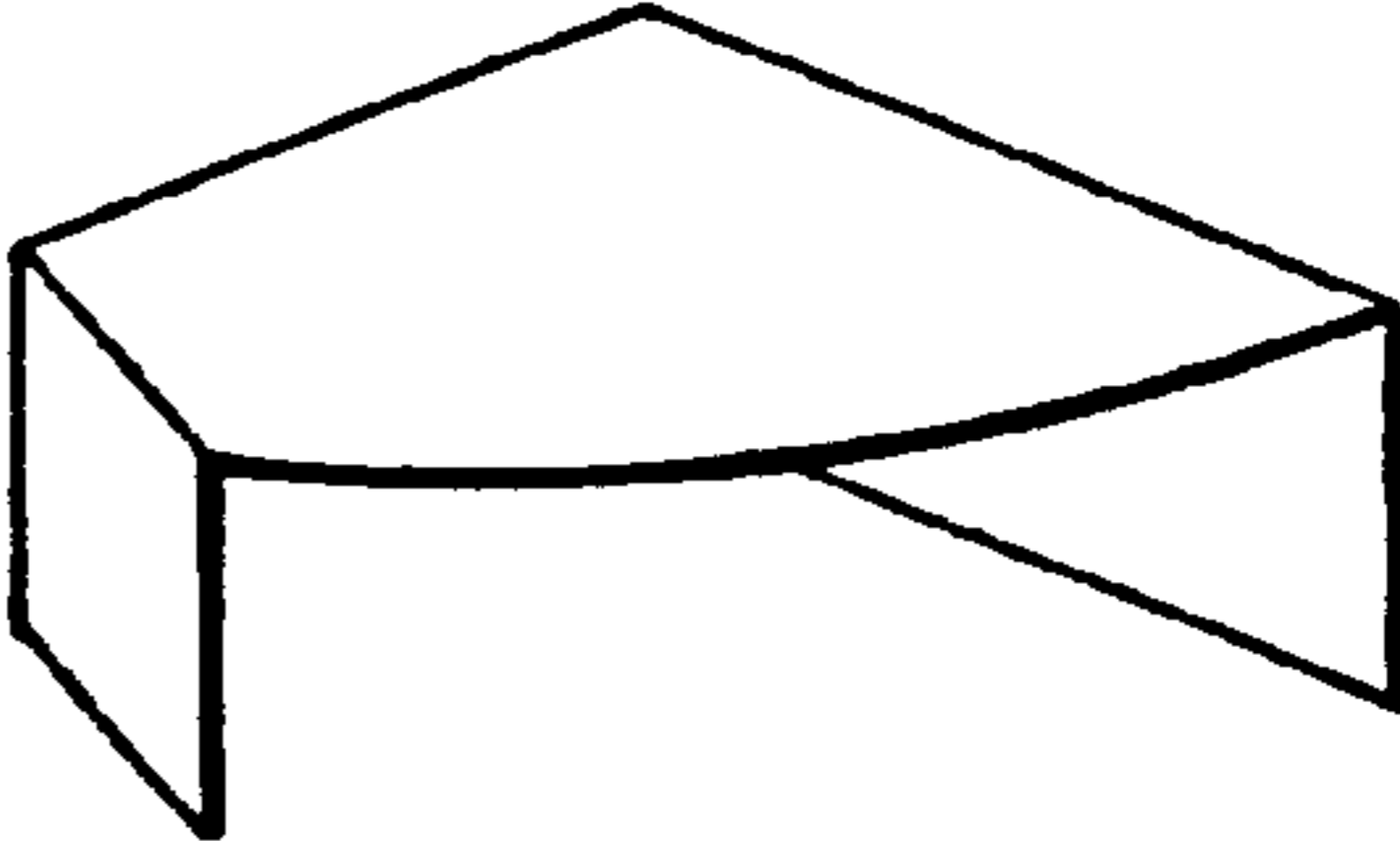


FIG. 3



FIG. 4

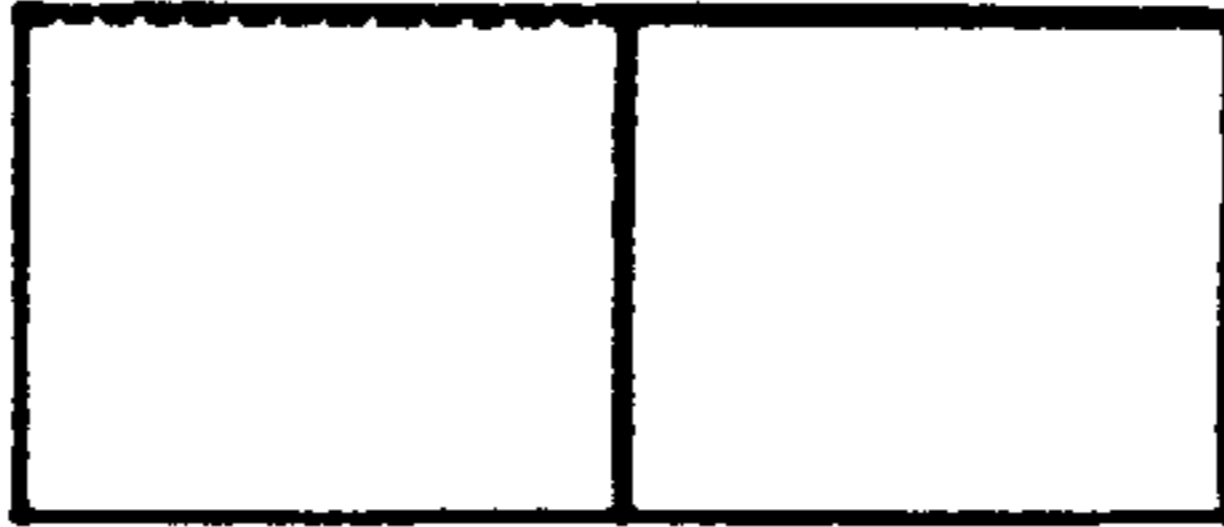


FIG. 5



FIG. 6