



US00D525196S

(12) **United States Design Patent**
Rose et al.

(10) **Patent No.:** **US D525,196 S**
(45) **Date of Patent:** **** Jul. 18, 2006**

(54) **CONTOURED STATOR**

(75) Inventors: **John Scott Rose**, Alton, IL (US); **Mark E. Carrier**, Wildwood, MO (US); **Weirong Wang**, Chesterfield, MO (US)

(73) Assignee: **Emerson Electric Co.**, St. Louis, MO (US)

(**) Term: **14 Years**

(21) Appl. No.: **29/201,939**

(22) Filed: **Mar. 23, 2004**

(51) **LOC (8) Cl.** **13-01**

(52) **U.S. Cl.** **D13/122**

(58) **Field of Classification Search** D13/118,
D13/122; 29/598; 310/156, 199, 201, 216,
310/254-271

See application file for complete search history.

(56) **References Cited**

U.S. PATENT DOCUMENTS

4,134,036 A * 1/1979 Curtiss 310/42
6,121,709 A * 9/2000 Fathimulla et al. 310/216

D443,585 S * 6/2001 Shida et al. D13/122
6,841,904 B1 * 1/2005 Sano et al. 310/71
6,870,293 B1 * 3/2005 Kataoka et al. 310/199
2003/0011272 A1 * 1/2003 Kataoka et al. 310/254

* cited by examiner

Primary Examiner—Stella Reid

Assistant Examiner—Daniel Bui

(74) *Attorney, Agent, or Firm*—Harness, Dickey & Pierce, P.L.C.

(57) **CLAIM**

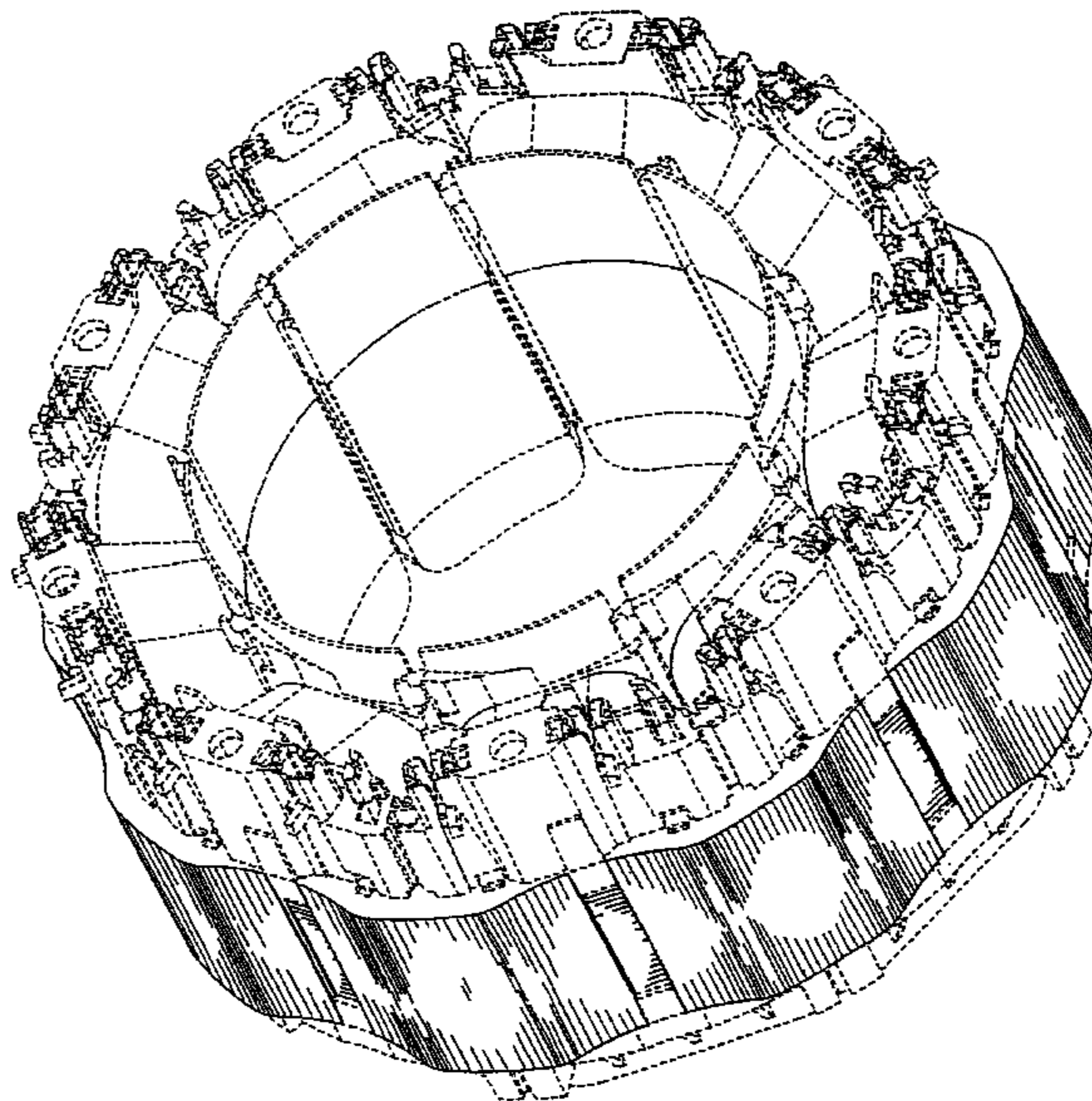
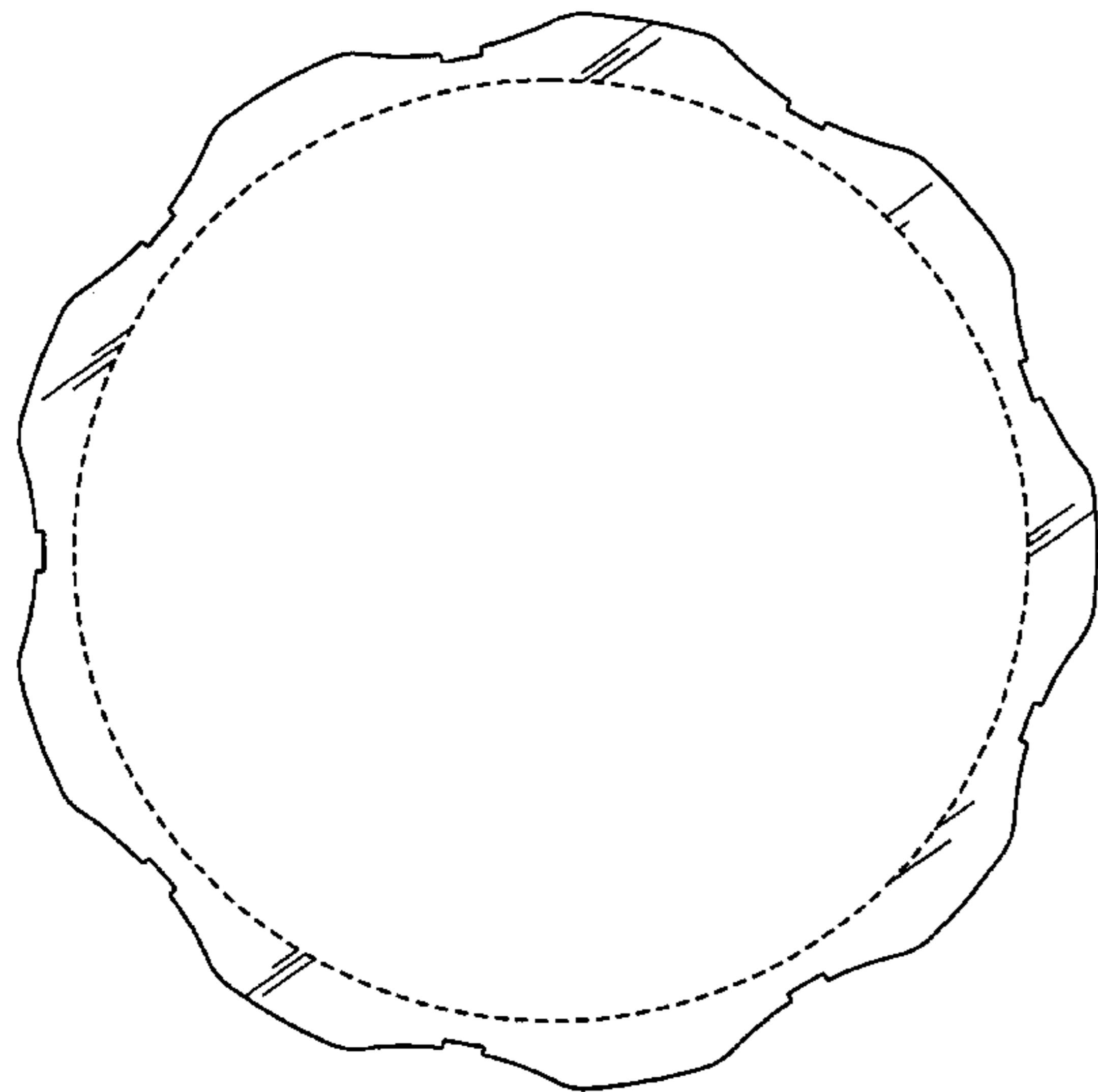
The ornamental design for a contoured stator, as shown and described.

DESCRIPTION

FIG. 1 is a top view of a contoured stator showing our new design, the bottom view being a mirror image thereof; and, FIG. 2 is a perspective view thereof.

The broken line in FIG. 1 represents a boundary of the claimed design and forms no part of the claimed design. The broken lines showing environmental structure in FIG. 2 are for illustrative purposes only and form no part of the claimed design.

1 Claim, 2 Drawing Sheets



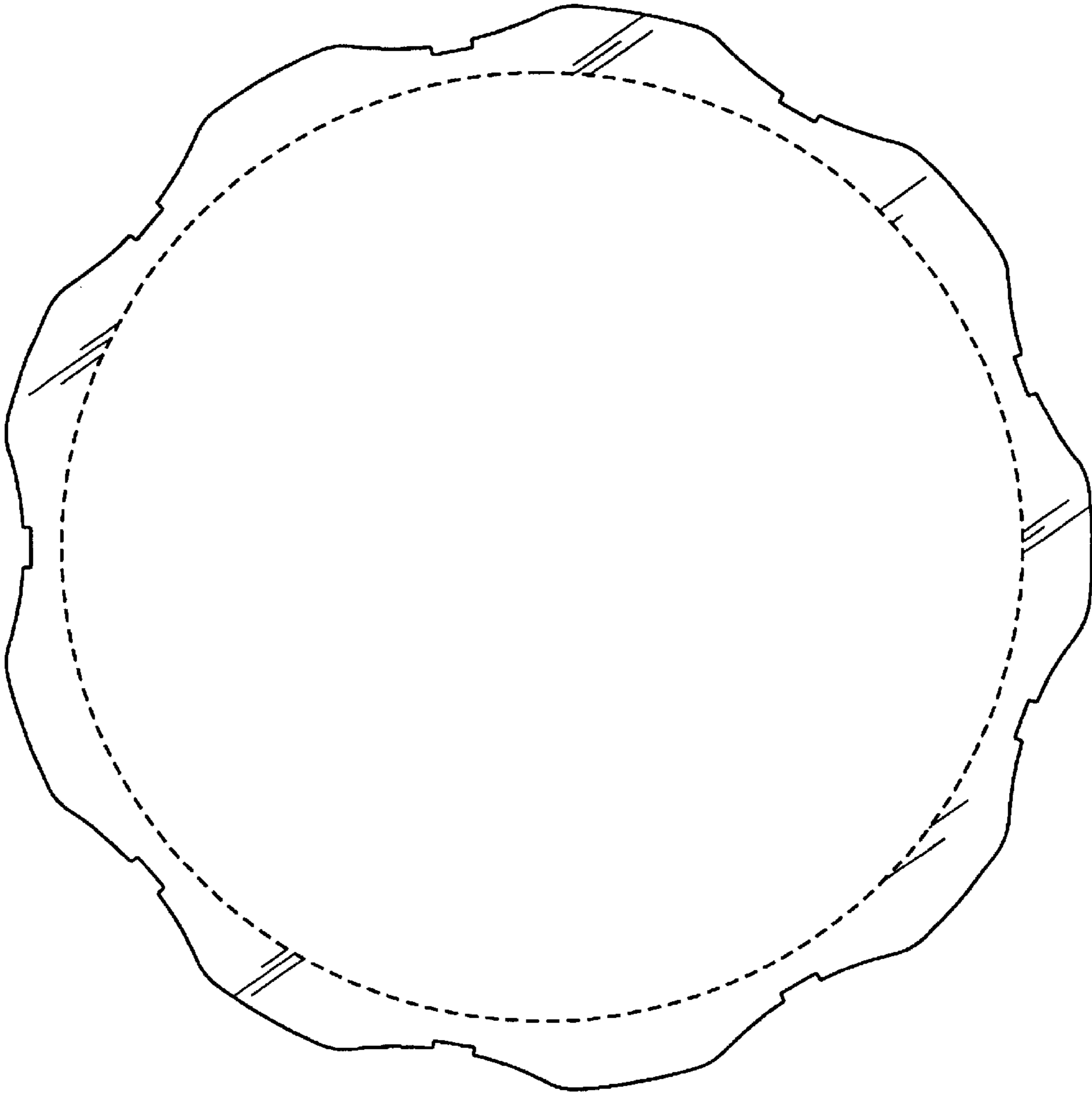


FIG. 1

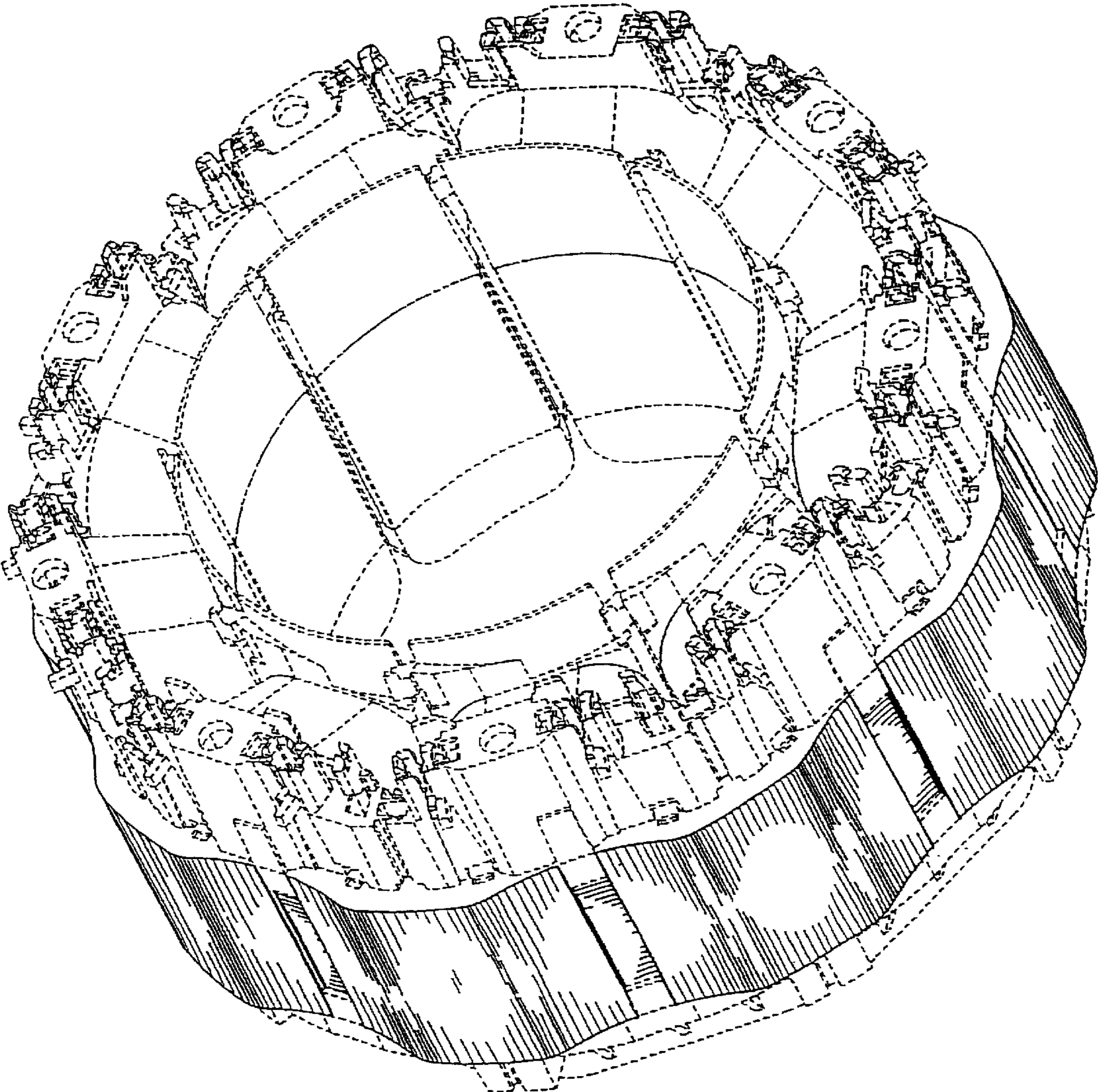


FIG. 2