



US00D524636S

(12) **United States Design Patent**
Burnett

(10) **Patent No.:** **US D524,636 S**
(45) **Date of Patent:** **** Jul. 11, 2006**

(54) **UTILITY HOOK**

(76) Inventor: **Michael L. Burnett**, 13080 Ortega La.,
Miami, FL (US) 33181

(**) Term: **14 Years**

(21) Appl. No.: **29/205,850**

(22) Filed: **May 24, 2004**

(51) **LOC (8) Cl.** **08-05**

(52) **U.S. Cl.** **D8/370; D8/367**

(58) **Field of Classification Search** D8/367,
D8/370, 373; 248/302-303, 215

See application file for complete search history.

(56) **References Cited**

U.S. PATENT DOCUMENTS

D469,682 S * 2/2003 Gary et al. D8/367

OTHER PUBLICATIONS

Springs, Hook and Formed Wire Catalog, cover page, item
205 at top of page, 1947.*

AU 124561 (Superhook 2000 Australia Pty Ltd) Sep. 5,
1995 [online][retrieved on Nov. 22, 2004]. Retrieved from
Australian patent database.*

Apple Basket Antiques and Gifts Catalog, p. 10, basket hook
located at bottom of page, 1997.*

* cited by examiner

Primary Examiner—Holly H. Baynham

(74) *Attorney, Agent, or Firm*—Robert J. Van der Wall

(57) **CLAIM**

The ornamental design for a utility hook, as shown and
described.

DESCRIPTION

FIG. 1 is a perspective view of a utility hook showing my
new design.

FIG. 2 is a top plan view thereof.

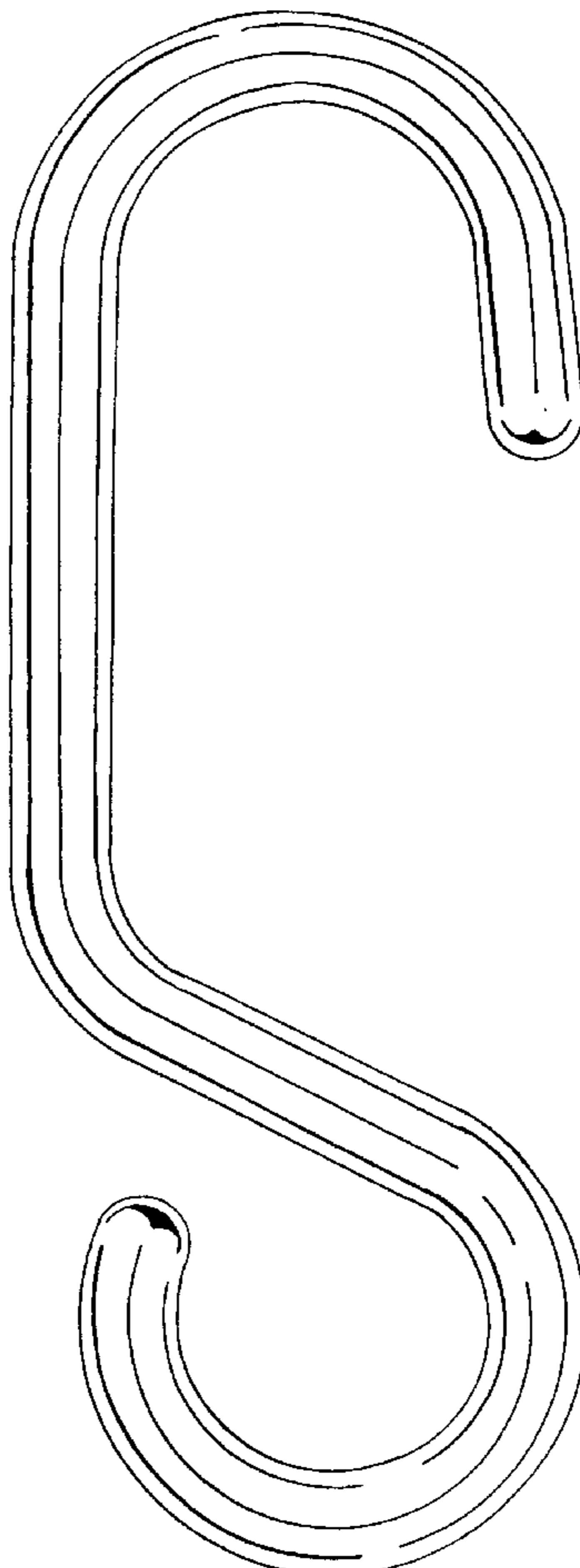
FIG. 3 is a bottom plan view thereof.

FIG. 4 is a left side elevation view thereof.

FIG. 5 is a right side elevation view thereof; and,

FIG. 6 is a rear elevation view thereof, the front elevation
view being a mirror image.

1 Claim, 2 Drawing Sheets



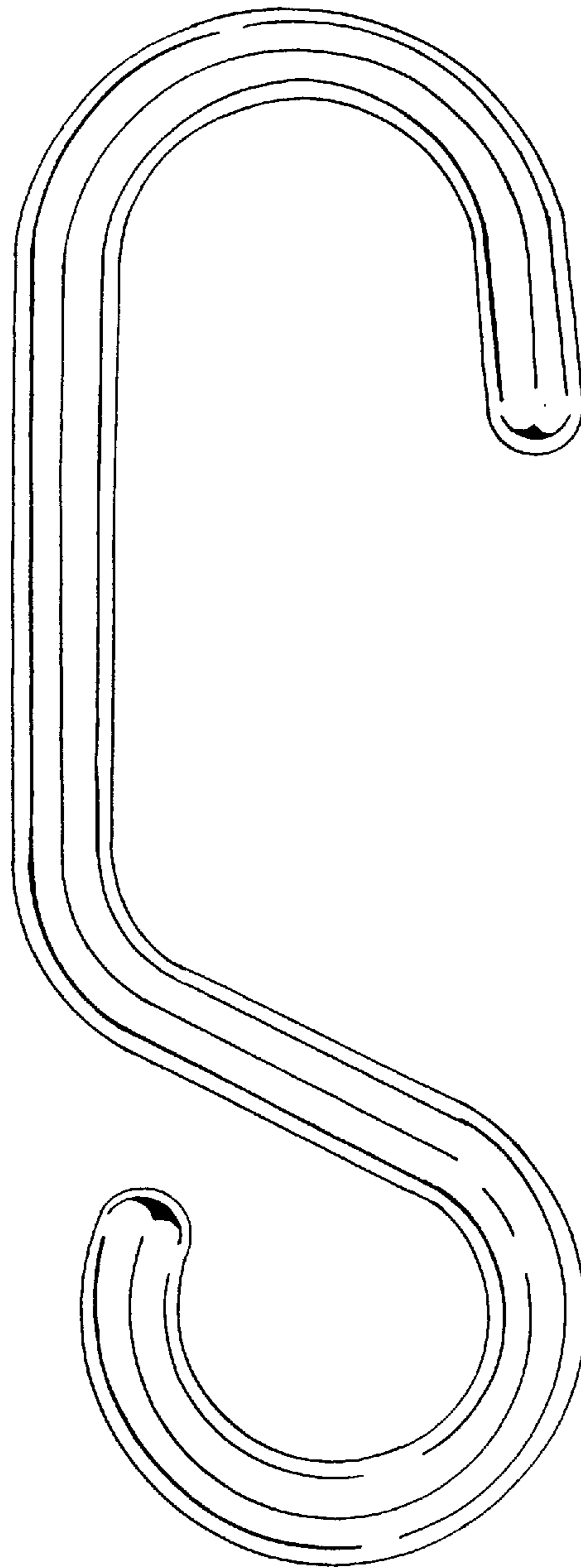


FIG. 1




FIG. 2




FIG. 3

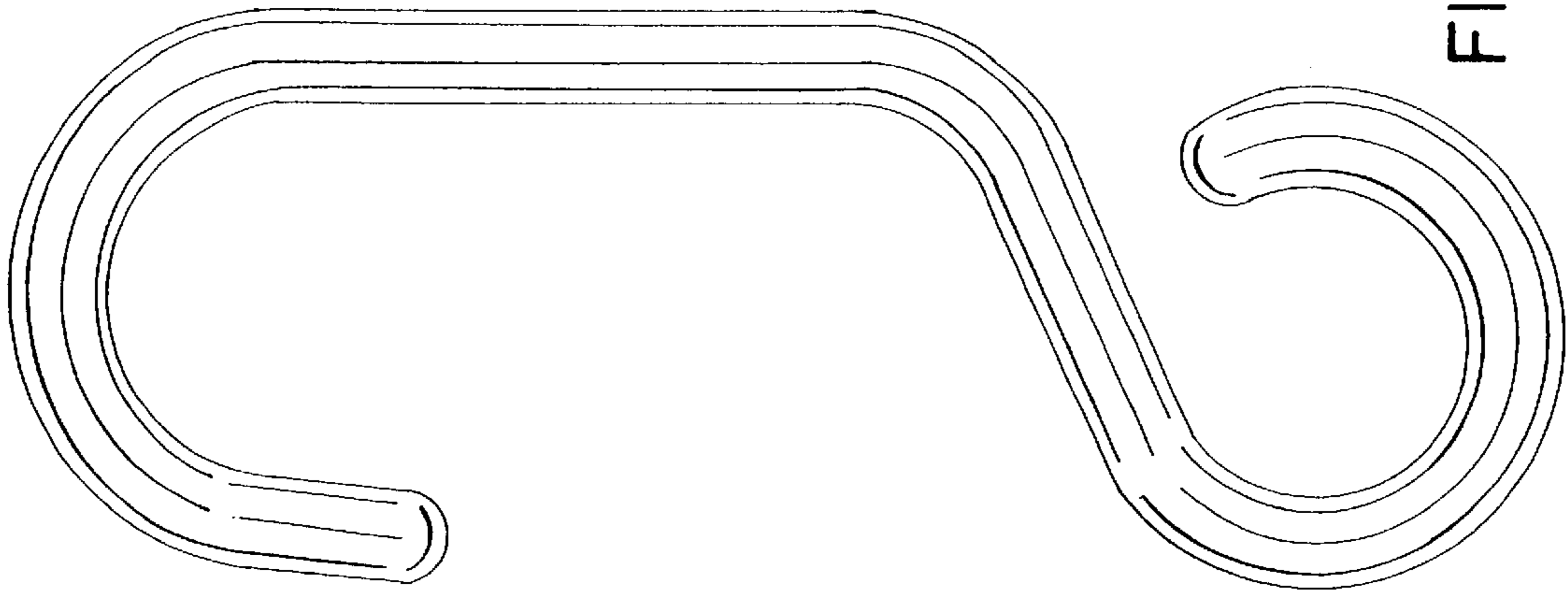


FIG. 6




FIG. 5




FIG. 4