



US00D524278S

(12) **United States Design Patent**
Hsiung

(10) **Patent No.:** **US D524,278 S**

(45) **Date of Patent:** **** Jul. 4, 2006**

(54) **CELLULAR PHONE**

(75) **Inventor:** **Cheng-Chieh Hsiung, Taipei (TW)**

(73) **Assignee:** **Tatung Co., Ltd., Taipei (TW)**

(**) **Term:** **14 Years**

(21) **Appl. No.:** **29/227,744**

(22) **Filed:** **Apr. 15, 2005**

(51) **LOC (8) Cl.** **14-03**

(52) **U.S. Cl.** **D14/138**

(58) **Field of Classification Search** D14/137,
D14/138, 147-148, 247-248, 144, 218, 341-347;
379/433.01-433.13, 434; D13/168; D21/517;
455/556.1, 556.2, 566, 575.1, 90.3
See application file for complete search history.

(56) **References Cited**

U.S. PATENT DOCUMENTS

5,485,517	A	*	1/1996	Gray	379/433.13
D385,875	S	*	11/1997	Harris et al.	D14/138
D390,509	S	*	2/1998	Antzinas et al.	D14/138
5,896,453	A	*	4/1999	Speaks	379/433.01
5,898,774	A	*	4/1999	Shindo	379/433.13
D416,001	S	*	11/1999	Tal et al.	D14/347
D435,580	S	*	12/2000	Grinkus	D17/99
D478,882	S	*	8/2003	Peng et al.	D14/138
D484,861	S	*	1/2004	Lee et al.	D14/138
D485,819	S	*	1/2004	Ahlgren	D14/138
D487,735	S	*	3/2004	Wu et al.	D14/138
D489,696	S	*	5/2004	Cho	D14/138

D491,155	S	*	6/2004	Kawakami et al.	D14/138
D491,156	S	*	6/2004	Kawakami et al.	D14/138
D496,919	S	*	10/2004	Thomsen	D14/138
D498,735	S	*	11/2004	Chen et al.	D14/138
D500,495	S	*	1/2005	Hoehn	D14/218
D501,454	S	*	2/2005	Nuovo et al.	D14/138
D502,159	S	*	2/2005	Chan et al.	D14/138
D502,933	S	*	3/2005	Munstermann	D14/138
D504,417	S	*	4/2005	Reza et al.	D14/218
D506,737	S	*	6/2005	Koo et al.	D14/138
2003/0125094	A1	*	7/2003	Hyun et al.	455/566
2004/0097276	A1	*	5/2004	Harmon	455/575.1
2005/0054397	A1	*	3/2005	Kim et al.	455/575.4
2005/0064917	A1	*	3/2005	Peng et al.	455/575.1

* cited by examiner

Primary Examiner—Jeffrey Asch

(74) *Attorney, Agent, or Firm*—Bacon & Thomas, PLLC

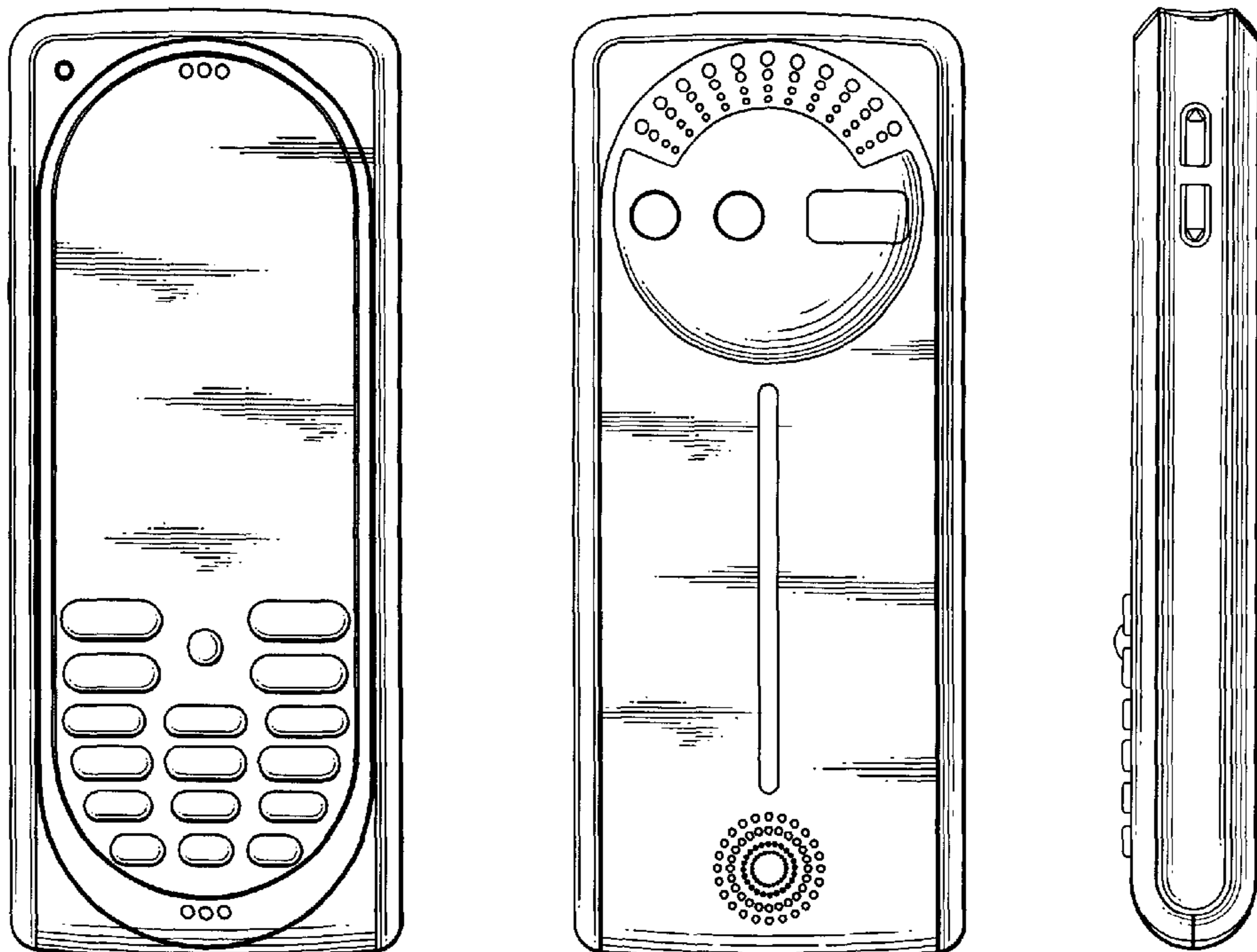
(57) **CLAIM**

The ornamental design for the cellular phone, as shown and described.

DESCRIPTION

FIG. 1 is a perspective view of a cellular phone showing my new design;
FIG. 2 is a front view thereof;
FIG. 3 is a rear view thereof;
FIG. 4 is a left side view thereof;
FIG. 5 is a right side view thereof;
FIG. 6 is a top view thereof; and,
FIG. 7 is a bottom view thereof.

1 Claim, 3 Drawing Sheets






FIG. 1

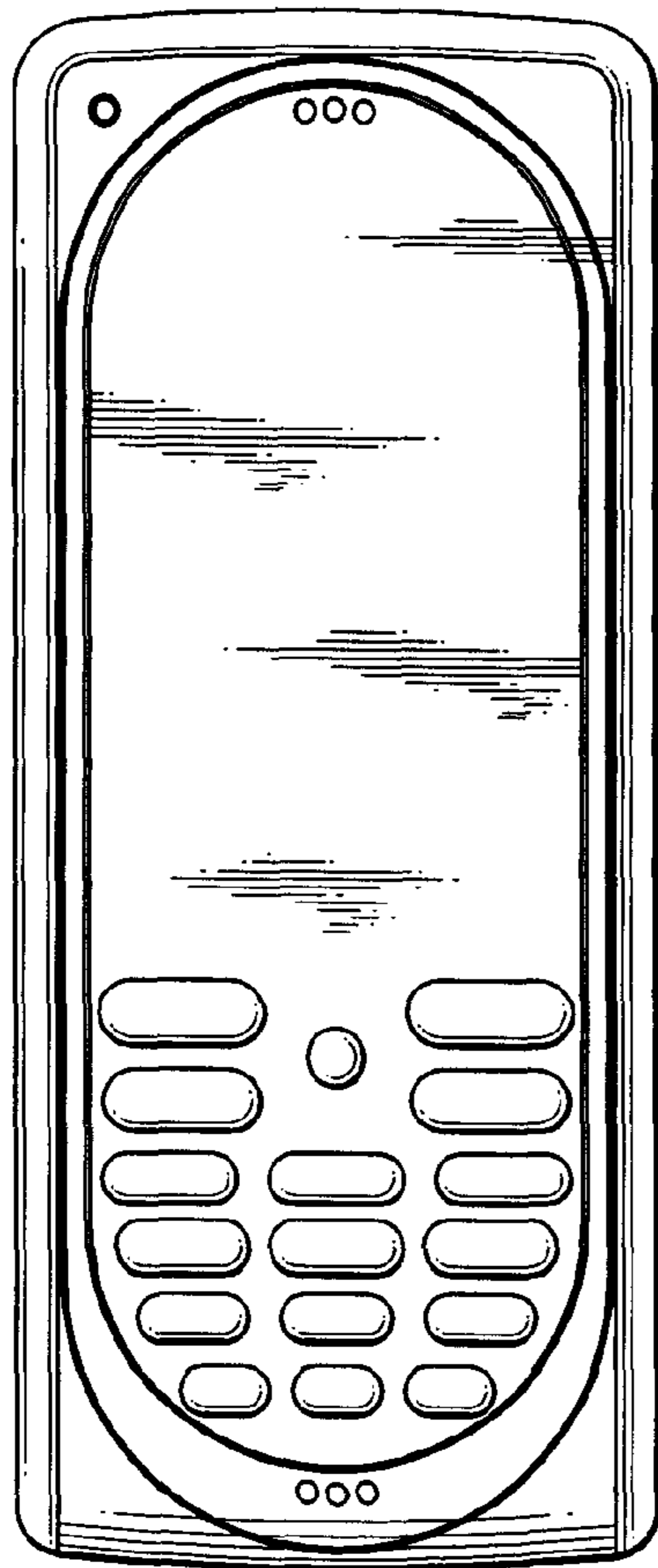


FIG. 2

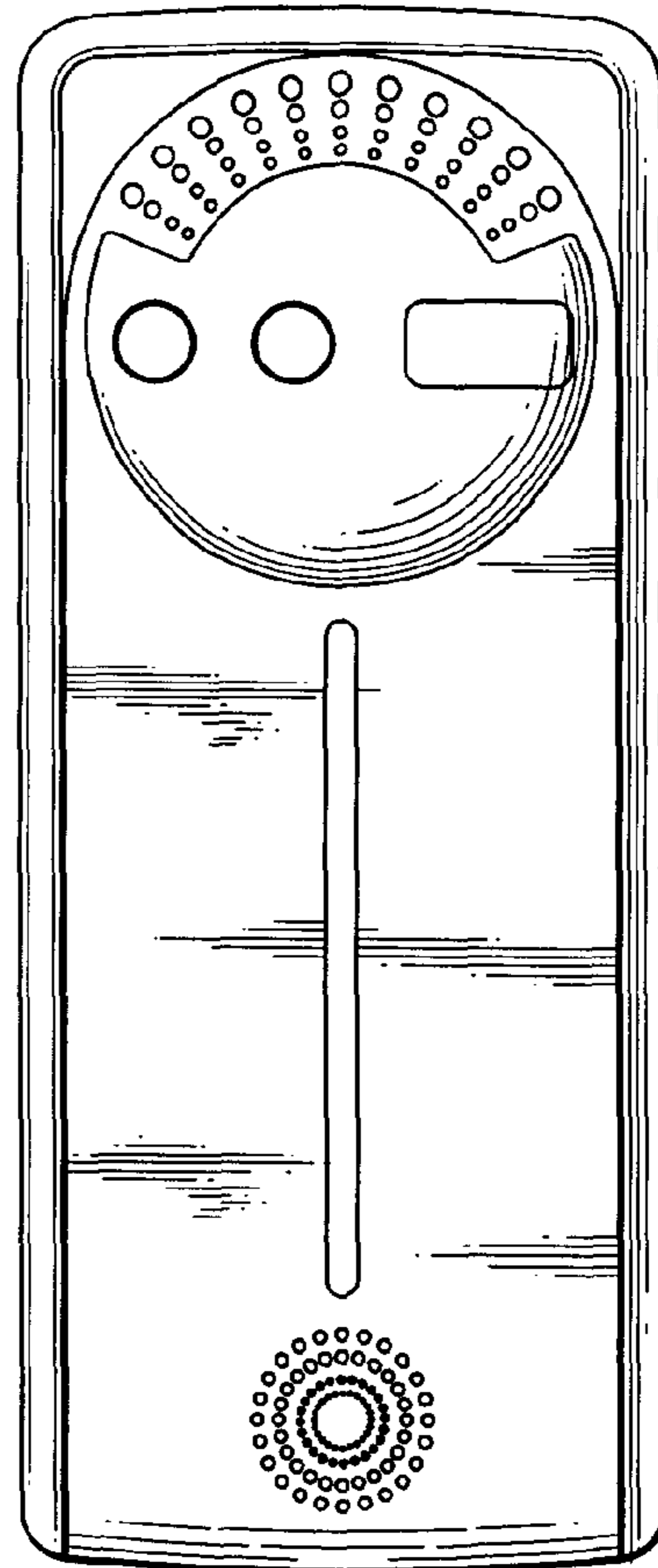


FIG. 3

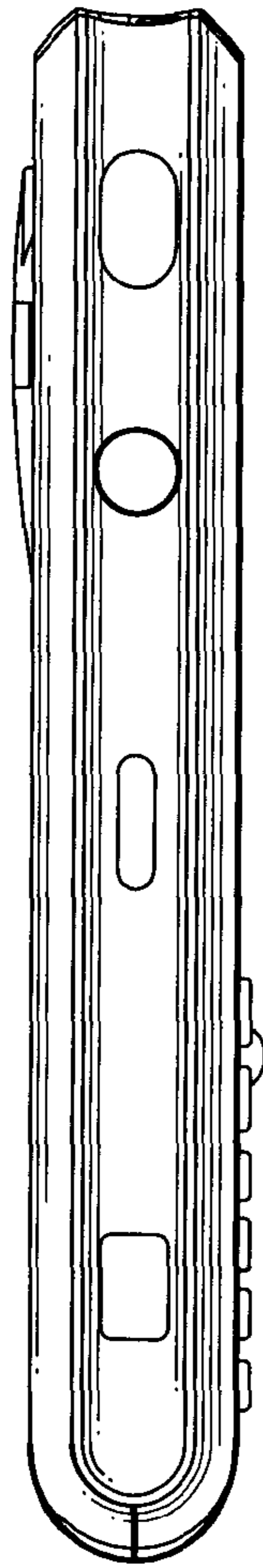


FIG. 4

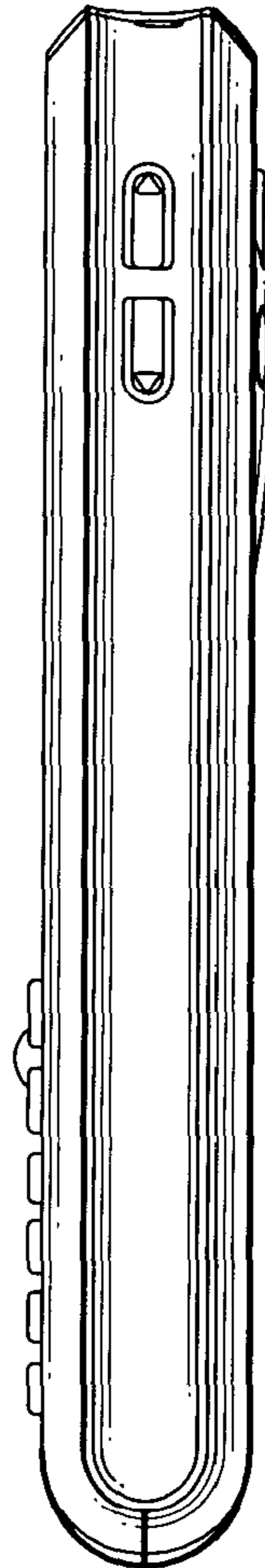


FIG. 5




FIG. 6

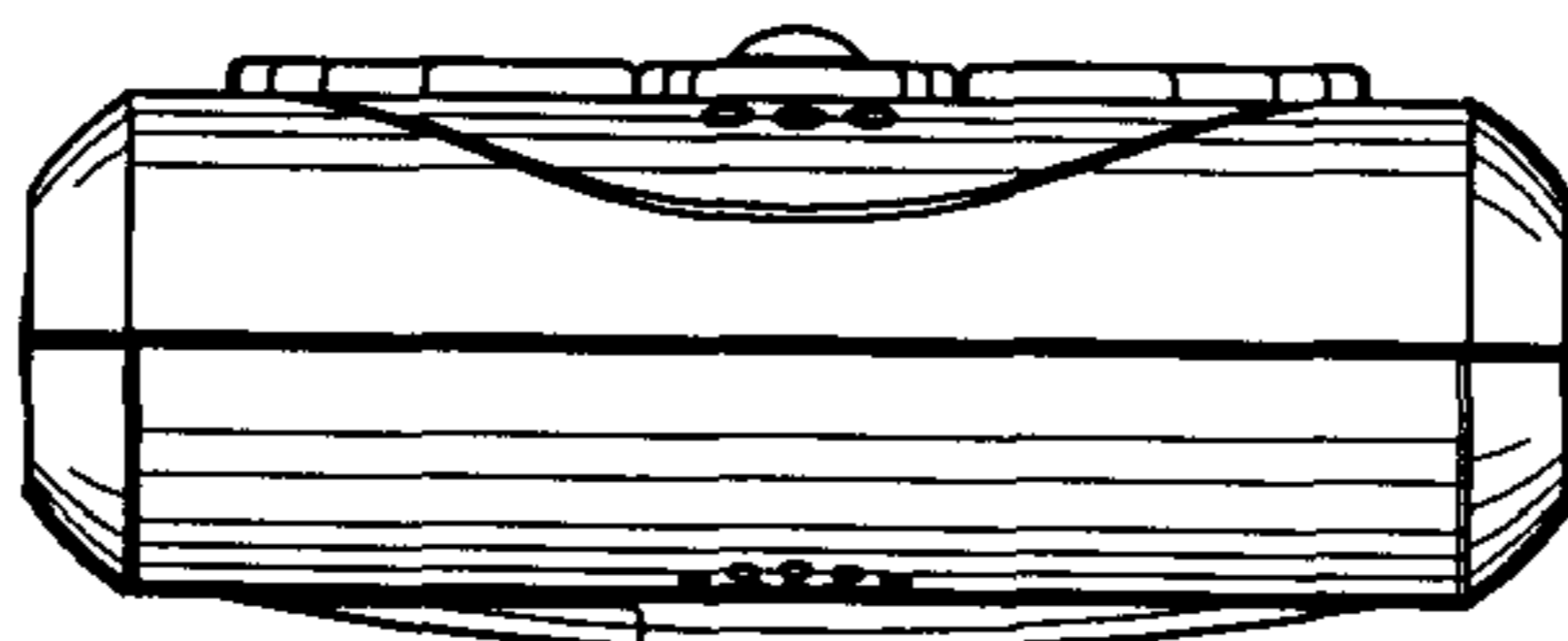


FIG. 7