



US00D523987S

(12) **United States Design Patent**
Dolan

(10) **Patent No.:** **US D523,987 S**
(45) **Date of Patent:** **** Jun. 27, 2006**

(54) **TABLE LAMP**

(76) Inventor: **Patrick S. Dolan**, 1901 NW. Upshur,
Portland, OR (US) 97209

(**) Term: **14 Years**

(21) Appl. No.: **29/222,675**

(22) Filed: **Feb. 1, 2005**

(51) **LOC (8) Cl.** **26-03**

(52) **U.S. Cl.** **D26/110**

(58) **Field of Classification Search** D26/93-112,
D26/142, 153; 362/410-414
See application file for complete search history.

(56) **References Cited**

U.S. PATENT DOCUMENTS

D389,948 S * 1/1998 Chang D26/110
D452,036 S * 12/2001 Johnson D26/110

OTHER PUBLICATIONS

Hubberdton Forge Castleton, VT CAT. 2003 p. G1 Model
26.7031.11.104.

Hubbarton Forge Castleton, VT CAT. 2003 p. 54 Model
26.5001.20.

Fine Art Lamps Miami Lakes, FL CAT-1996 p. S-34 Model
617910.

Design Trends Coppell, TX CAT. 2002 p. 16 Model
M3800.75.

Design Trends Coppell, TX CAT. 2002 p. 19 Model
M6040.75.

* cited by examiner

Primary Examiner—Alan P. Douglas

Assistant Examiner—Linda Brooks

(57) **CLAIM**

The ornamental design for a table lamp, as shown and
described.

DESCRIPTION

FIG. 1 is a perspective view thereof;

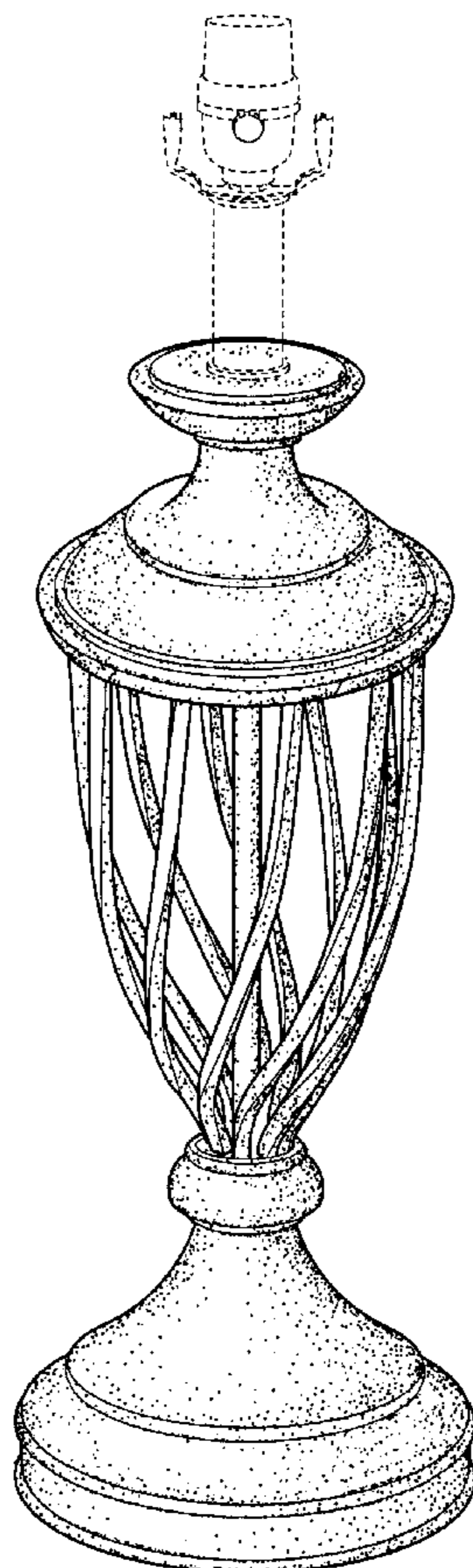
FIG. 2 is a front elevational view thereof;

FIG. 3 is a right side view, the left side being a mirror image;
and,

FIG. 4 is a top view thereof.

The broken line showing of environmental structure in
FIGS. 1-4 are for illustrative purposes only and forms no
part of the claimed design.

1 Claim, 4 Drawing Sheets



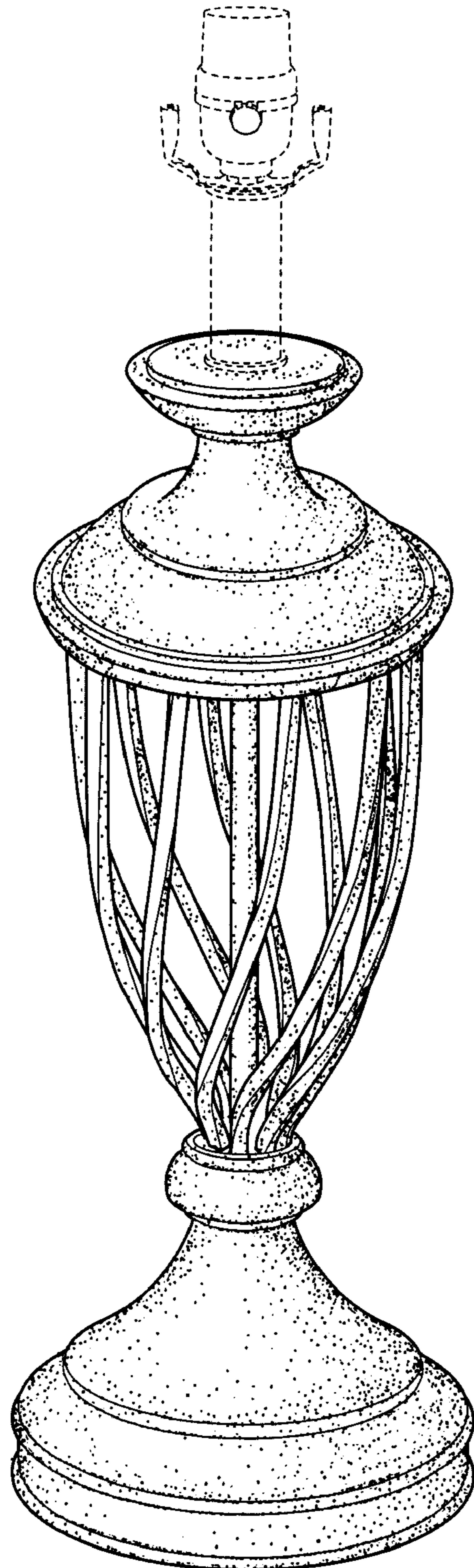


FIG. 1

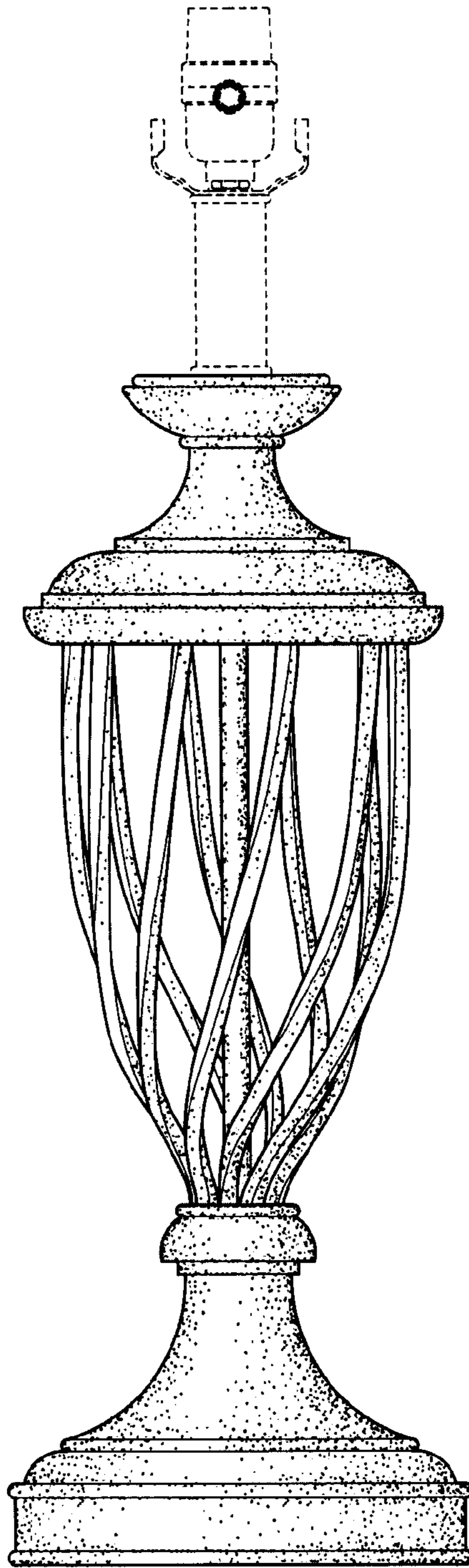


FIG. 2

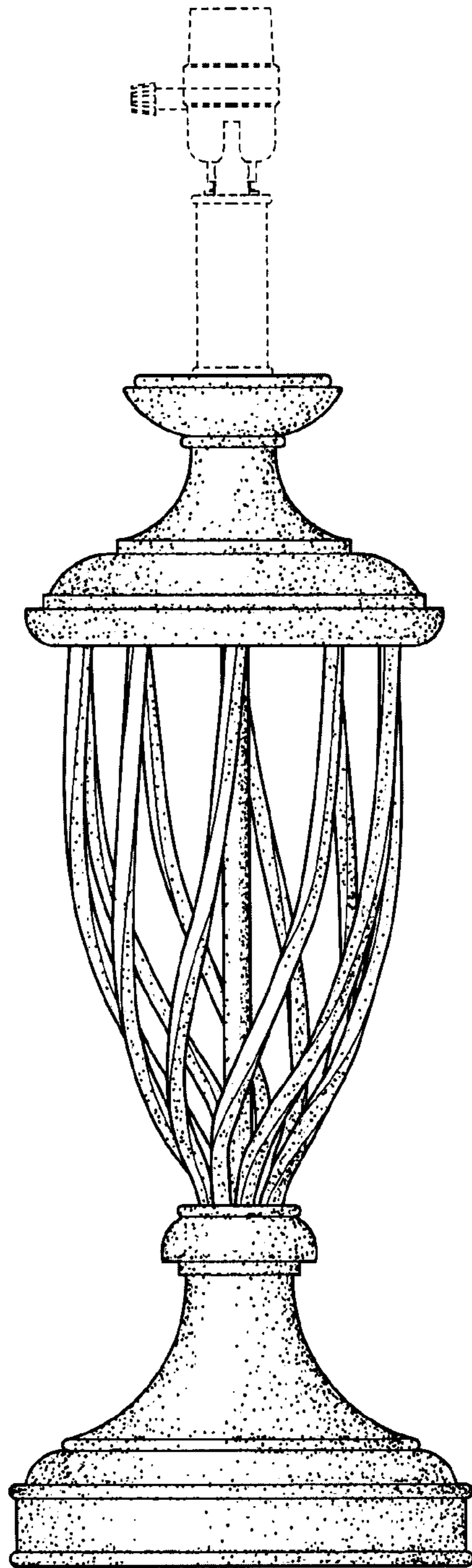


FIG. 3

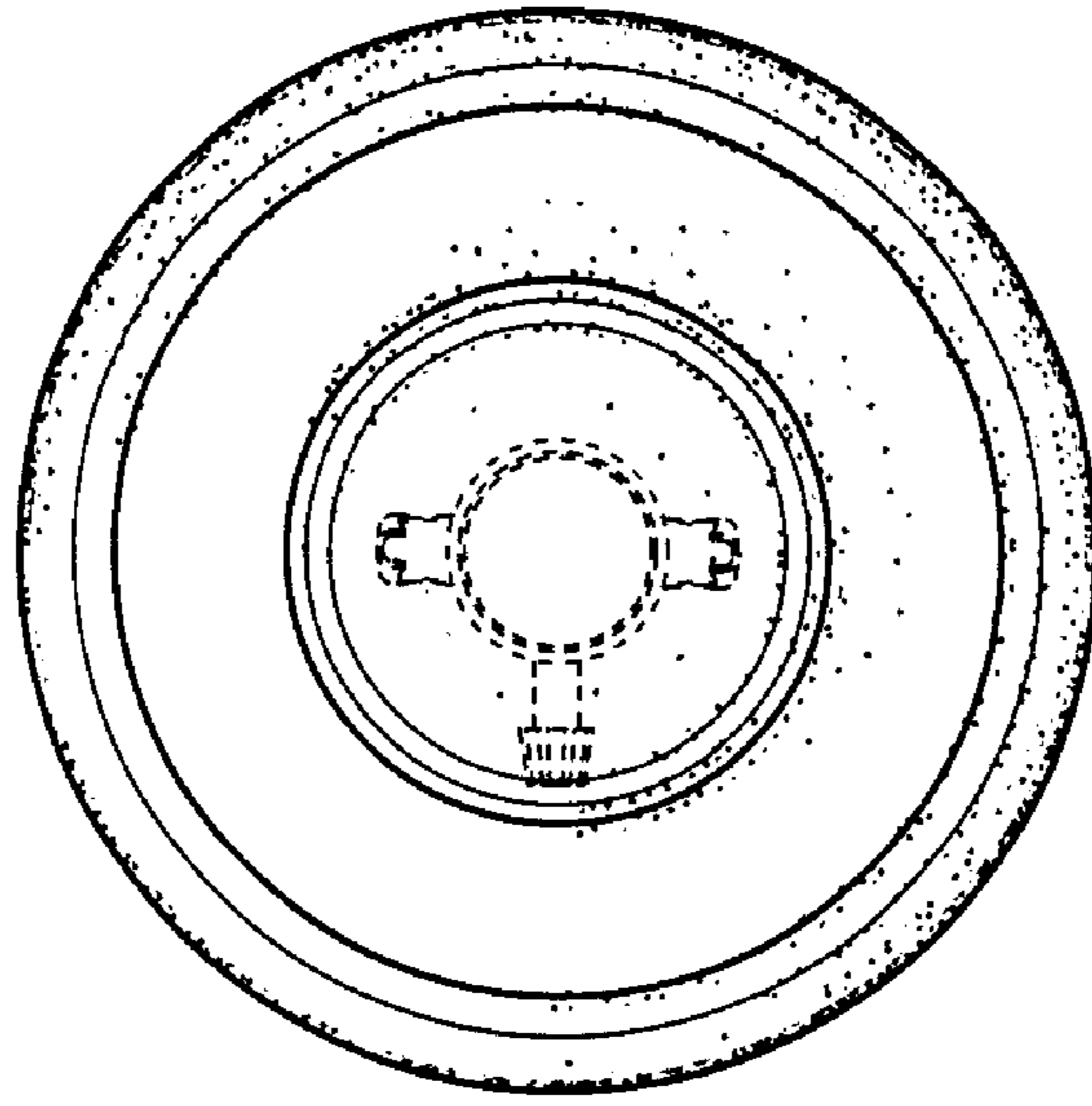


FIG. 4