



US00D522024S

(12) **United States Design Patent**
McLellan

(10) **Patent No.:** **US D522,024 S**

(45) **Date of Patent:** **** May 30, 2006**

(54) **LENGTH ADJUSTABLE CONCRETE AND GROUT FORM**

(76) Inventor: **Fran McLellan**, 3020 Bellaire, Maplewood, MN (US) 55109

(**) Term: **14 Years**

(21) Appl. No.: **29/205,584**

(22) Filed: **May 18, 2004**

(51) **LOC (8) Cl.** **15-09**

(52) **U.S. Cl.** **D15/136**

(58) **Field of Classification Search** D15/150-152, D15/135-137; 52/85, 245; 249/2, 3, 6-7, 249/13, 192, 196, 207; 404/98

See application file for complete search history.

(56) **References Cited**

U.S. PATENT DOCUMENTS

- D284,971 S * 8/1986 Deason D15/136
- 6,679,471 B1 * 1/2004 Domeier et al. 249/60
- 6,705,582 B1 * 3/2004 Osborn 249/6

- 6,726,171 B1 * 4/2004 Lopes 249/111
- 6,739,102 B1 * 5/2004 Roy, Sr. 52/294
- 6,866,239 B1 * 3/2005 Miller et al. 249/3
- 6,874,288 B1 * 4/2005 Washa et al. 52/371

* cited by examiner

Primary Examiner—Antoine D. Davis

(74) *Attorney, Agent, or Firm*—DL Tschida

(57) **CLAIM**

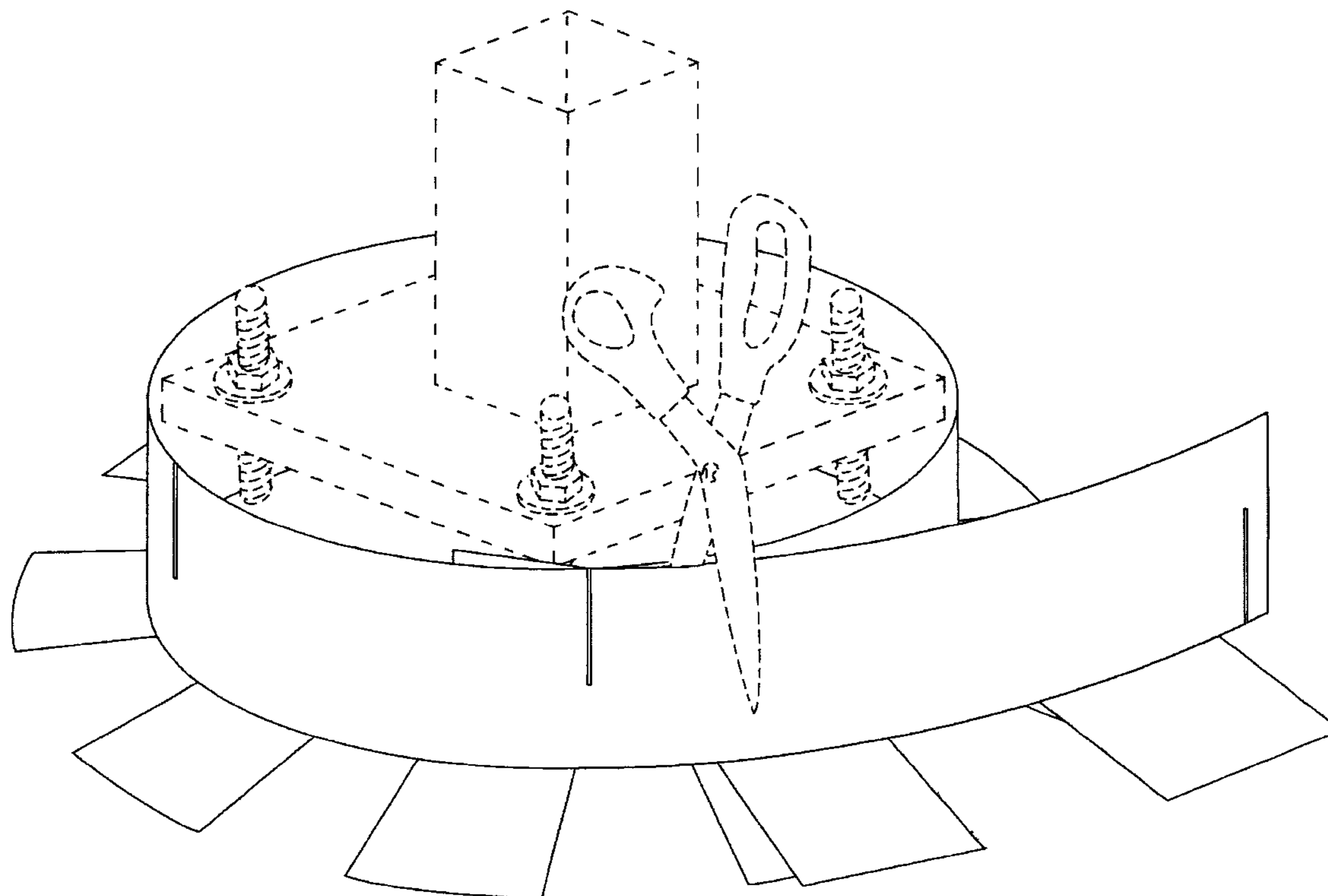
The ornamental design for a length adjustable concrete and grout form, as shown and described.

DESCRIPTION

FIG. 1 is a perspective drawing showing my new design for a length adjustable concrete and grout form fitted around a column and base plate, preparatory to cutting a tag end from the form and interlocking the overlapped form ends, and wherein the matter shown in dashed line comprises no part of the invention; and,

FIG. 2 is a plan view of the form folded open and flat, portions being eliminated for ease of illustration.

1 Claim, 2 Drawing Sheets



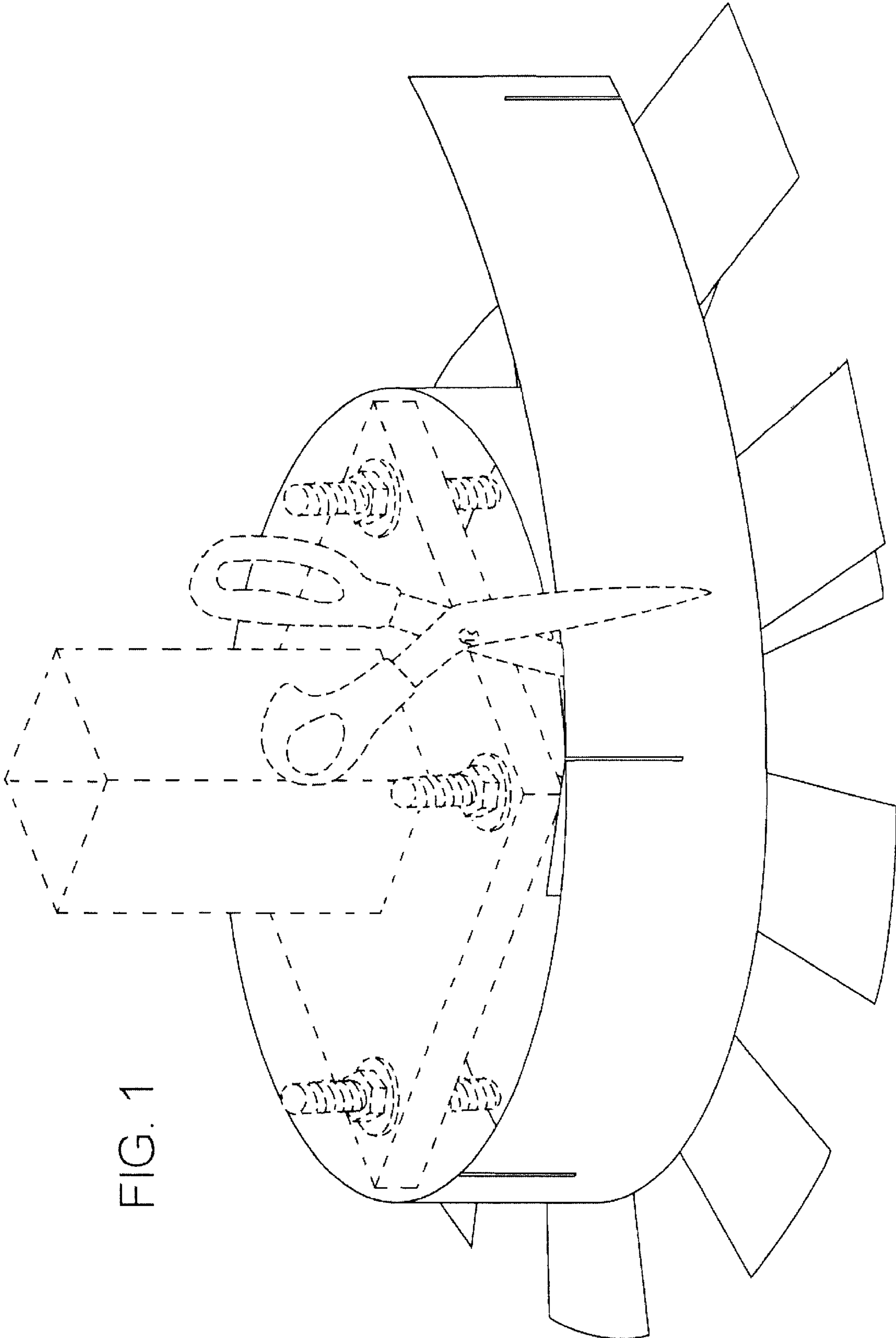


FIG. 1

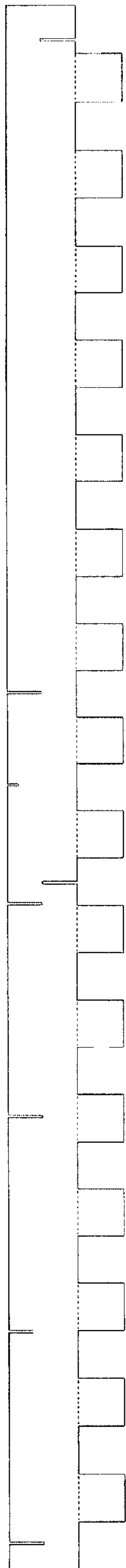


FIG. 2