



US00D520133S

(12) **United States Design Patent**
Cooper

(10) **Patent No.:** **US D520,133 S**

(45) **Date of Patent:** **** May 2, 2006**

(54) **FOUNDATION VENT**

(76) **Inventor:** **Norris Cooper**, 139 Cooper Hill Rd.,
Windsor, NC (US) 27983

(**) **Term:** **14 Years**

(21) **Appl. No.:** **29/226,132**

(22) **Filed:** **Mar. 24, 2005**

Related U.S. Application Data

(62) Division of application No. 29/192,532, filed on May 12,
2004.

(51) **LOC (8) Cl.** **23-04**

(52) **U.S. Cl.** **D23/393**

(58) **Field of Classification Search** 454/273,
454/260, 316, 290, 210, 137, 271, 280; D23/388,
D23/393; 126/4; 160/104

See application file for complete search history.

(56) **References Cited**

U.S. PATENT DOCUMENTS

D18,909 S	2/1889	Sweetland	D23/388
469,739 A	3/1892	Harkins	126/4
755,973 A	3/1904	West	454/273
1,447,772 A *	3/1923	Erhardt	454/210
2,195,704 A	4/1940	Mantz	98/121
2,316,526 A *	4/1943	McDonald	160/104
2,472,748 A *	6/1949	Labus	454/316
D165,244 S	11/1951	Rendessy	D62/4

D165,580 S	1/1952	Hamlin	D62/4
2,709,402 A	5/1955	Malm	98/37
2,882,961 A	4/1959	Sola	160/104
4,021,048 A *	5/1977	Fowler et al.	369/212
4,222,315 A *	9/1980	Weirich	454/260
5,334,091 A *	8/1994	Shih-Chin	454/210
5,413,502 A *	5/1995	Wang	439/551
5,460,572 A	10/1995	Waltz et al.	454/273
5,496,213 A	3/1996	Miller	454/271
D378,852 S	4/1997	Smolarski	D23/388
5,971,847 A	10/1999	Webb	454/290
6,013,374 A *	1/2000	Watanabe et al.	428/424.8
6,464,579 B1 *	10/2002	Salazar	454/316
6,616,523 B1 *	9/2003	Tani et al.	454/137

* cited by examiner

Primary Examiner—Robert M. Spear

Assistant Examiner—Susan Bennett Hattan

(74) *Attorney, Agent, or Firm*—Kennedy Covington
Lobdell & Hickman, LLP

(57) **CLAIM**

The ornamental design for a foundation vent, as shown and
described.

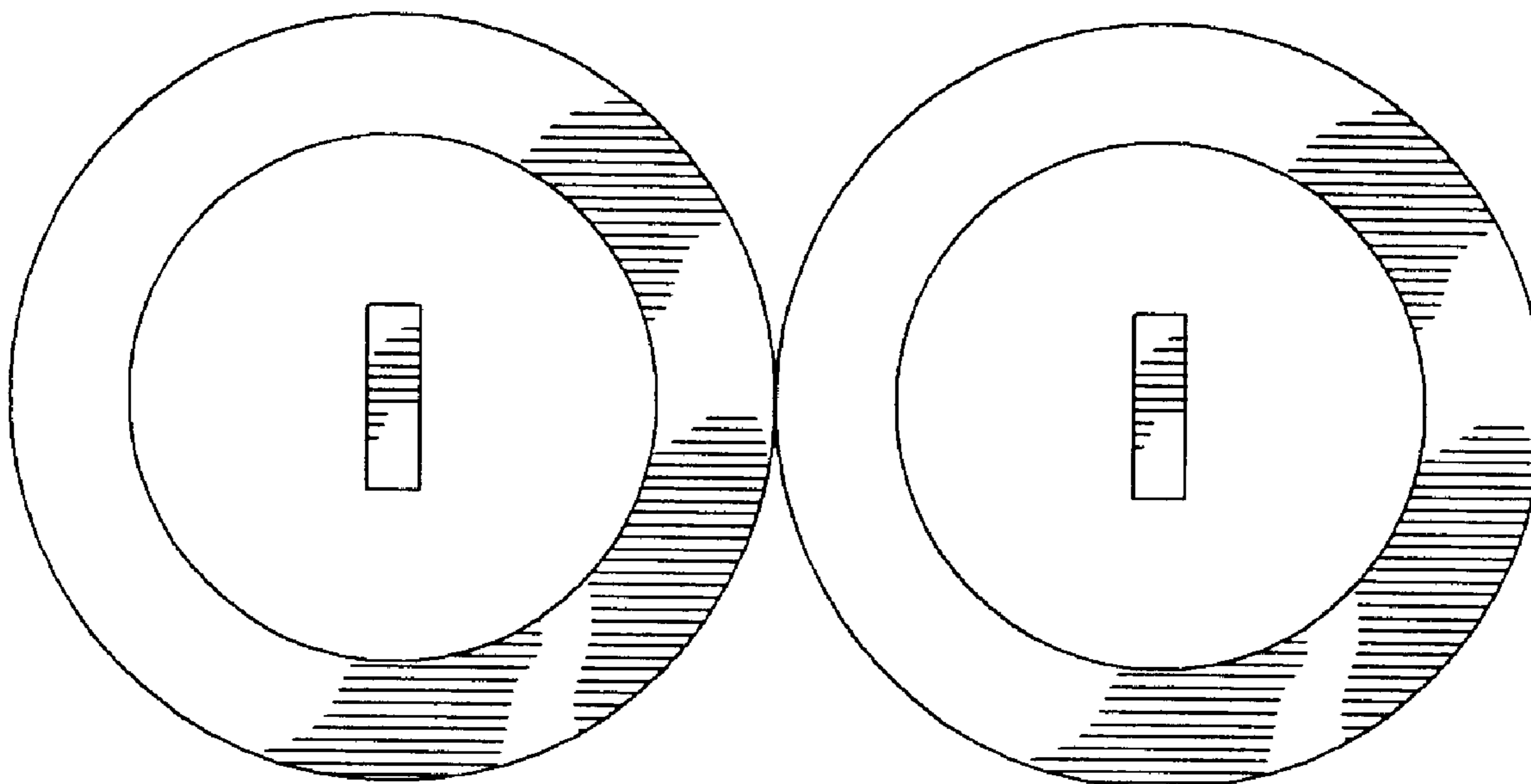
DESCRIPTION

FIG. 1 is a front view of a foundation vent showing my
design; and,

FIG. 2 is a back view thereof.

The foundation vent has no substantial thickness relevant to
the claimed design.

1 Claim, 1 Drawing Sheet



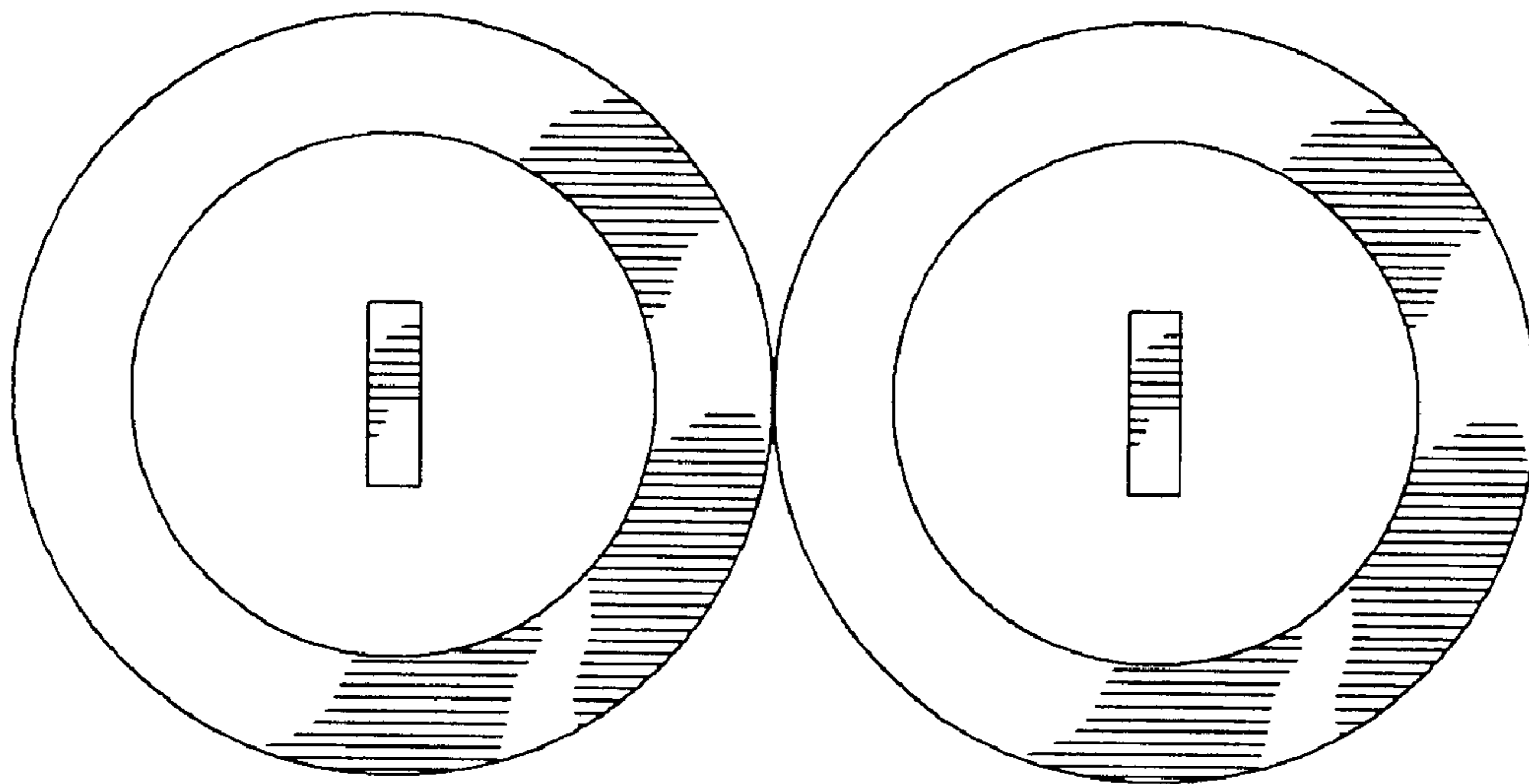


FIG. 1

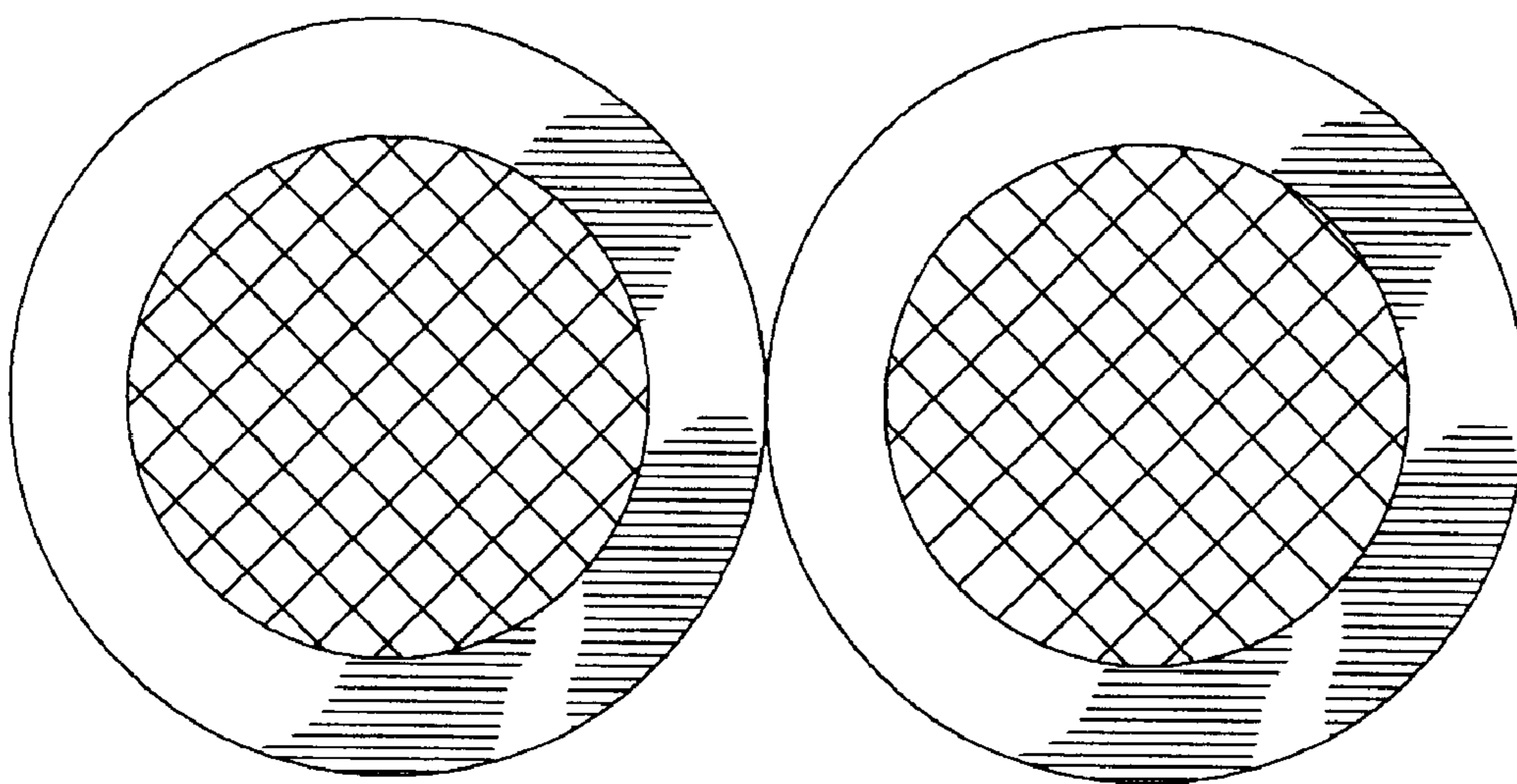


FIG. 2