



US00D518409S

(12) **United States Design Patent**
Vaughan

(10) **Patent No.:** **US D518,409 S**

(45) **Date of Patent:** **** Apr. 4, 2006**

(54) **AWARD PLAQUE**

(76) Inventor: **Ricky Vaughan**, 160 Whee Haw Rd.,
Macon, GA (US) 31211

(**) Term: **14 Years**

(21) Appl. No.: **29/202,794**

(22) Filed: **Apr. 2, 2004**

(51) **LOC (8) Cl.** **11-02**

(52) **U.S. Cl.** **D11/136; D11/133**

(58) **Field of Classification Search** D11/131-140,
D11/157-164; D6/300, 303, 304, 305; D9/600,
D9/624, 625, 444; 428/542.2, 542.4, 913.3,
428/13-16; 40/798-800

See application file for complete search history.

(56) **References Cited**

U.S. PATENT DOCUMENTS

D60,714 S	*	3/1922	Woods	D11/136
D77,347 S	*	1/1929	Anderson	D11/136
2,145,071 A	*	1/1939	Cave	63/3
3,186,118 A	*	6/1965	Smith	40/798
D227,530 S	*	7/1973	Steeves et al.	D6/300
D240,715 S	*	7/1976	Schwartz	D9/444
4,073,853 A	*	2/1978	Chestnov	264/132
D253,585 S	*	12/1979	Rawson, Jr.	D11/140
4,294,634 A	*	10/1981	Mookil	156/59
4,841,651 A	*	6/1989	Conner	40/800
5,695,066 A	*	12/1997	Bartlett	206/575

OTHER PUBLICATIONS

American TROPHIES, Inc. 1965 2nd Edition, p. 8: item in center of top row.*

Jacobs Gardner Elegance in Awards, p. 41: state-shaped plaques, Nos. **P1249 & **P1248-3.*

Dinn Bros., Inc. "The Trophy People" (TM) 1992 Factory Direct Wholesale Catalog: various plaques shown on p. 33.*

* cited by examiner

Primary Examiner—Catherine Tuttle

(74) *Attorney, Agent, or Firm*—Thomas R. Williamson, III, Esq.; Joel D. Myers, Esq.; Myers & Kaplan, LLC

(57) **CLAIM**

The ornamental design for an award plaque, as shown and described.

DESCRIPTION

FIG. 1 is a front view of an award plaque according to the present invention;

FIG. 2 is a rear view thereof;

FIG. 3 is a left side view showing the design on a larger scale;

FIG. 4 is a right side view showing the design on a larger scale;

FIG. 5 is a top view thereof; and,

FIG. 6 is a bottom view thereof.

The broken lines showing the indicia on the front surface and projecting portions of the nose form are for illustrative purposes only; and form no part of the claimed design.

The brackets shown in FIGS. 3-6 are intended only to relate the representations of the planes of the claimed top and bottom surfaces of the plaque and form no part of the claimed design.

1 Claim, 3 Drawing Sheets






FIG. 1

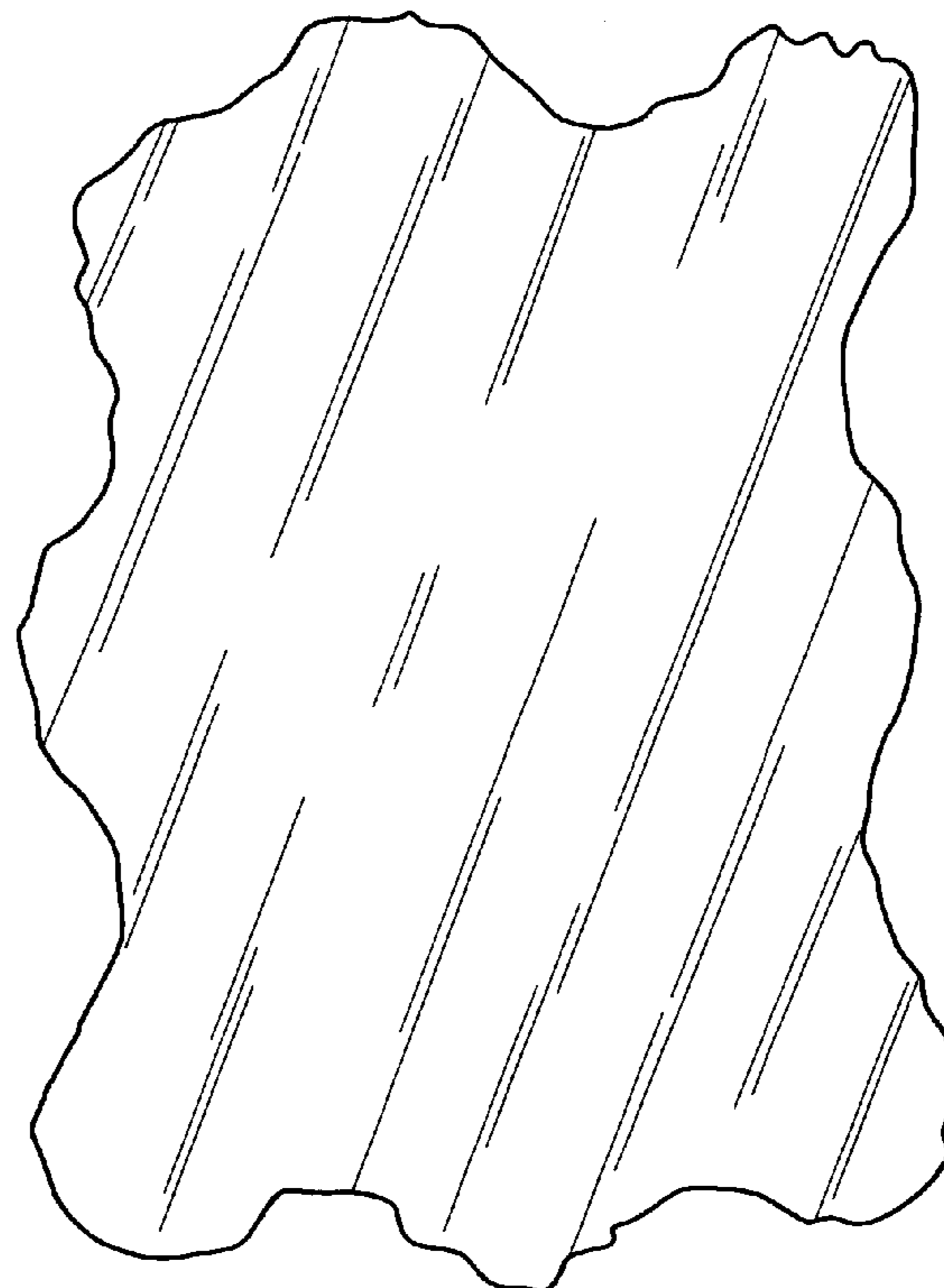


FIG. 2

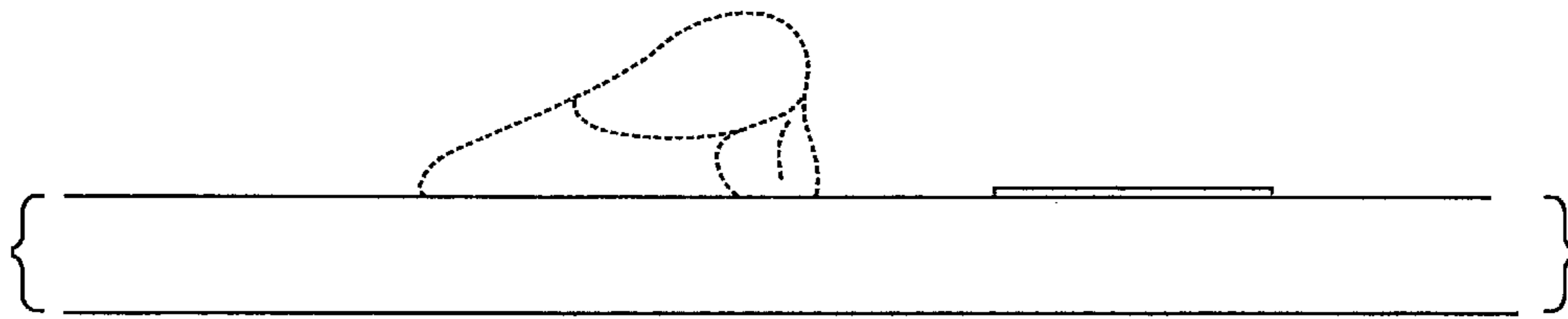


FIG. 3




FIG. 4

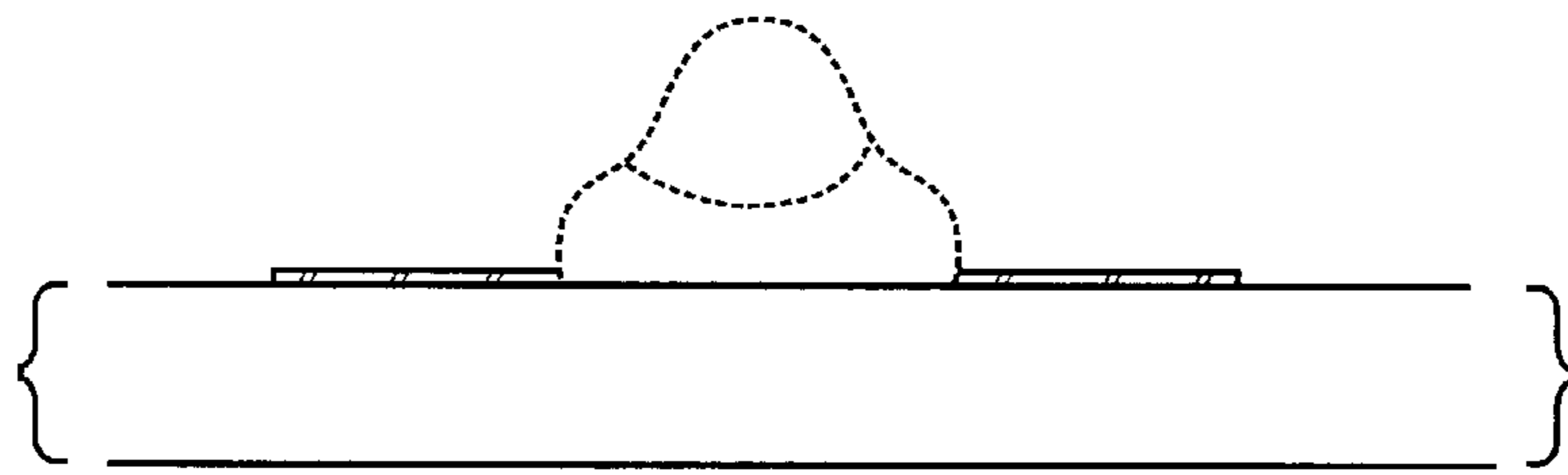


FIG. 5

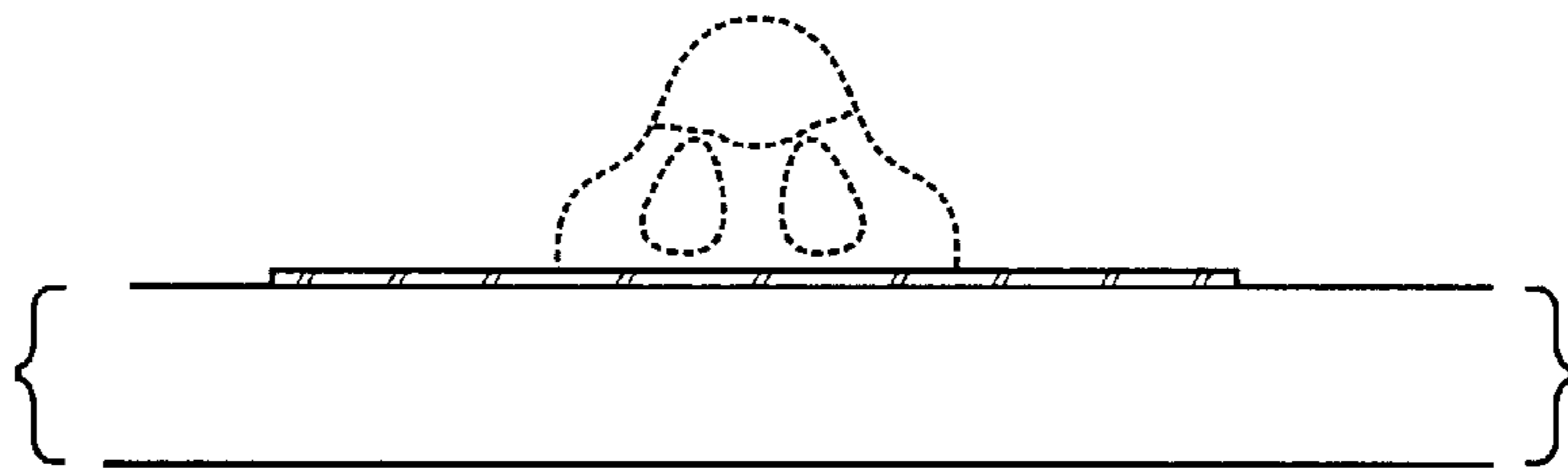


FIG. 6