



US00D516478S

(12) **United States Design Patent**  
**Kulla**

(10) **Patent No.:** **US D516,478 S**  
(45) **Date of Patent:** **\*\* Mar. 7, 2006**

(54) **SURFACE CONFIGURATION OF A VEHICLE SPOILER**

(75) Inventor: **Matthias Kulla**, Leonberg (DE)

(73) Assignee: **Dr. Ing. h.c.F. Porsche Aktiengesellschaft**, Stuttgart (DE)

(\*\*) Term: **14 Years**

(21) Appl. No.: **29/222,968**

(22) Filed: **Feb. 8, 2005**

(30) **Foreign Application Priority Data**

Aug. 9, 2004 (EM) ..... 000212485  
Aug. 9, 2004 (EM) ..... 000212501

(51) **LOC (8) Cl.** ..... **12-08**

(52) **U.S. Cl.** ..... **D12/181**

(58) **Field of Classification Search** ..... D12/181,  
D12/191, 196, 400; 160/133, 161, DIG. 1;  
280/848; 296/180.1–180.5, 280.3, 208, 82;  
180/903

See application file for complete search history.

(56) **References Cited**

**U.S. PATENT DOCUMENTS**

D377,160 S \* 1/1997 Murkett ..... D12/181  
D377,331 S \* 1/1997 Murkett ..... D12/181  
D409,963 S \* 5/1999 Mobius et al. .... D12/181  
D433,976 S \* 11/2000 Hatter ..... D12/181  
D435,817 S \* 1/2001 Lai ..... D12/181

D441,331 S \* 5/2001 Hatter ..... D12/181  
D467,843 S \* 12/2002 Hatter ..... D12/181  
D473,831 S \* 4/2003 Saleen ..... D12/181  
D487,040 S \* 2/2004 Iwata ..... D12/181  
D491,121 S \* 6/2004 Yokomaku ..... D12/181  
D503,666 S \* 4/2005 Iwata ..... D12/181

\* cited by examiner

*Primary Examiner*—Stacia Cadmus

(74) *Attorney, Agent, or Firm*—Crowell & Moring LLP

(57) **CLAIM**

The ornamental design for a surface configuration of a vehicle spoiler, as shown and described.

**DESCRIPTION**

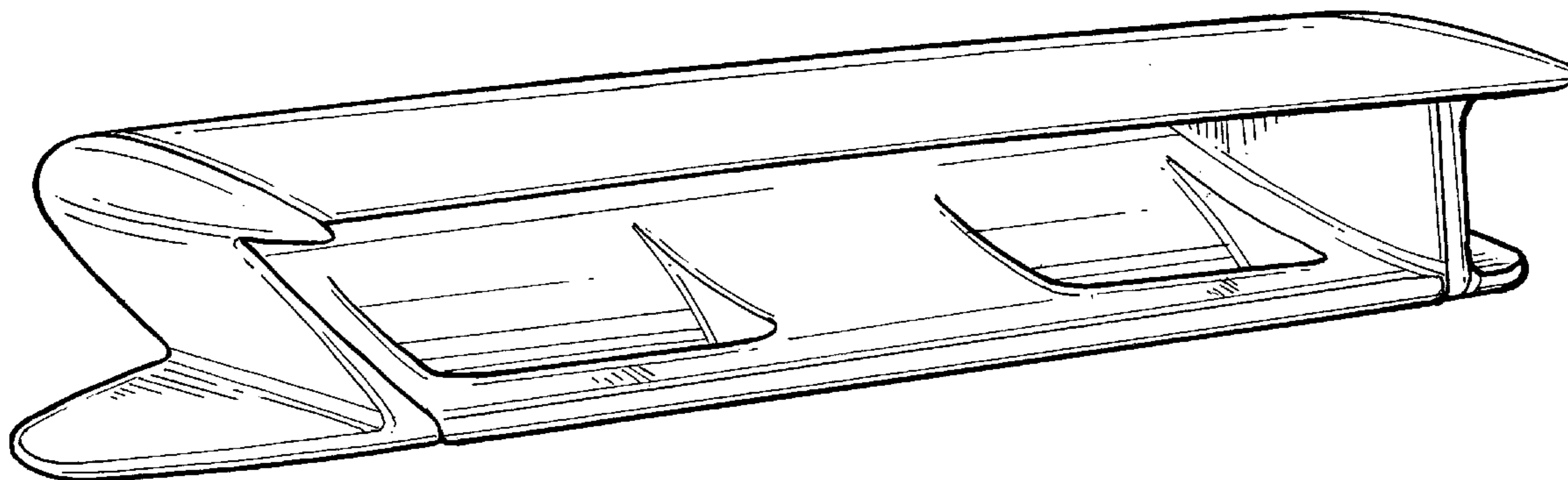
This application is related to the following co-pending application, of the inventor, filed on even date herewith: Application Ser. No. 29/222,963, entitled “Surface Configuration of a Vehicle, Toy, and/or Other Replicas”.

FIG. 1 is a left, rear perspective view of a surface configuration of a vehicle spoiler according to my novel design, the right, rear perspective view being mirror symmetrical;

FIG. 2 is a left, side perspective view of the surface configuration of a vehicle spoiler according to my novel design, the right, side perspective view being mirror symmetrical; and,

FIG. 3 is a left side view of the surface configuration of a vehicle spoiler according to my novel design, the right side view being mirror symmetrical.

**1 Claim, 1 Drawing Sheet**



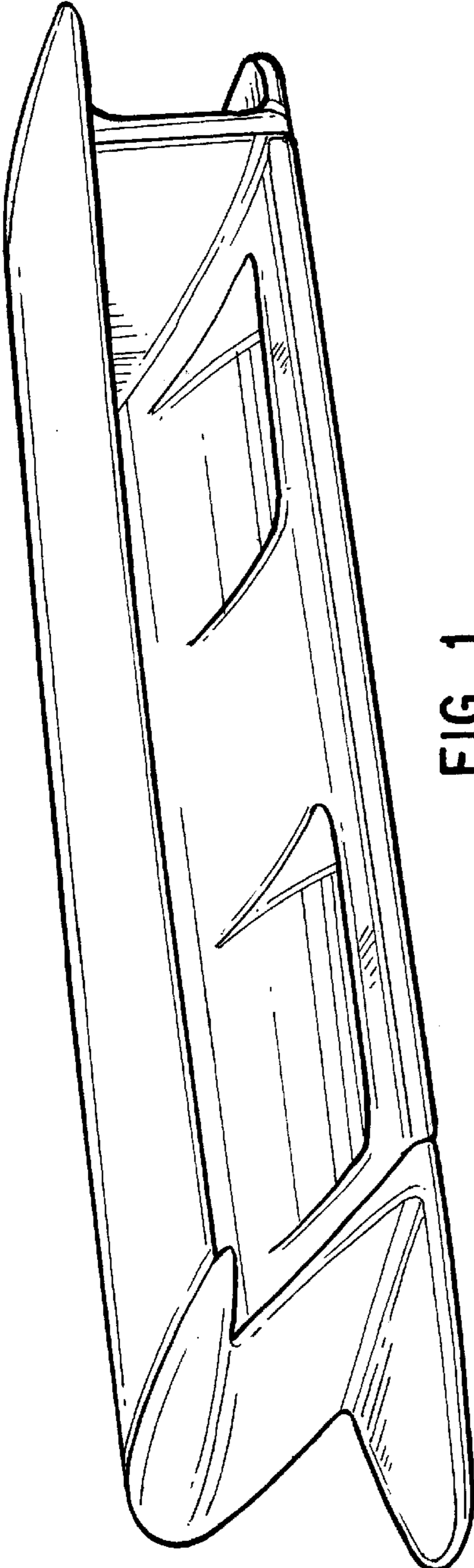


FIG. 1

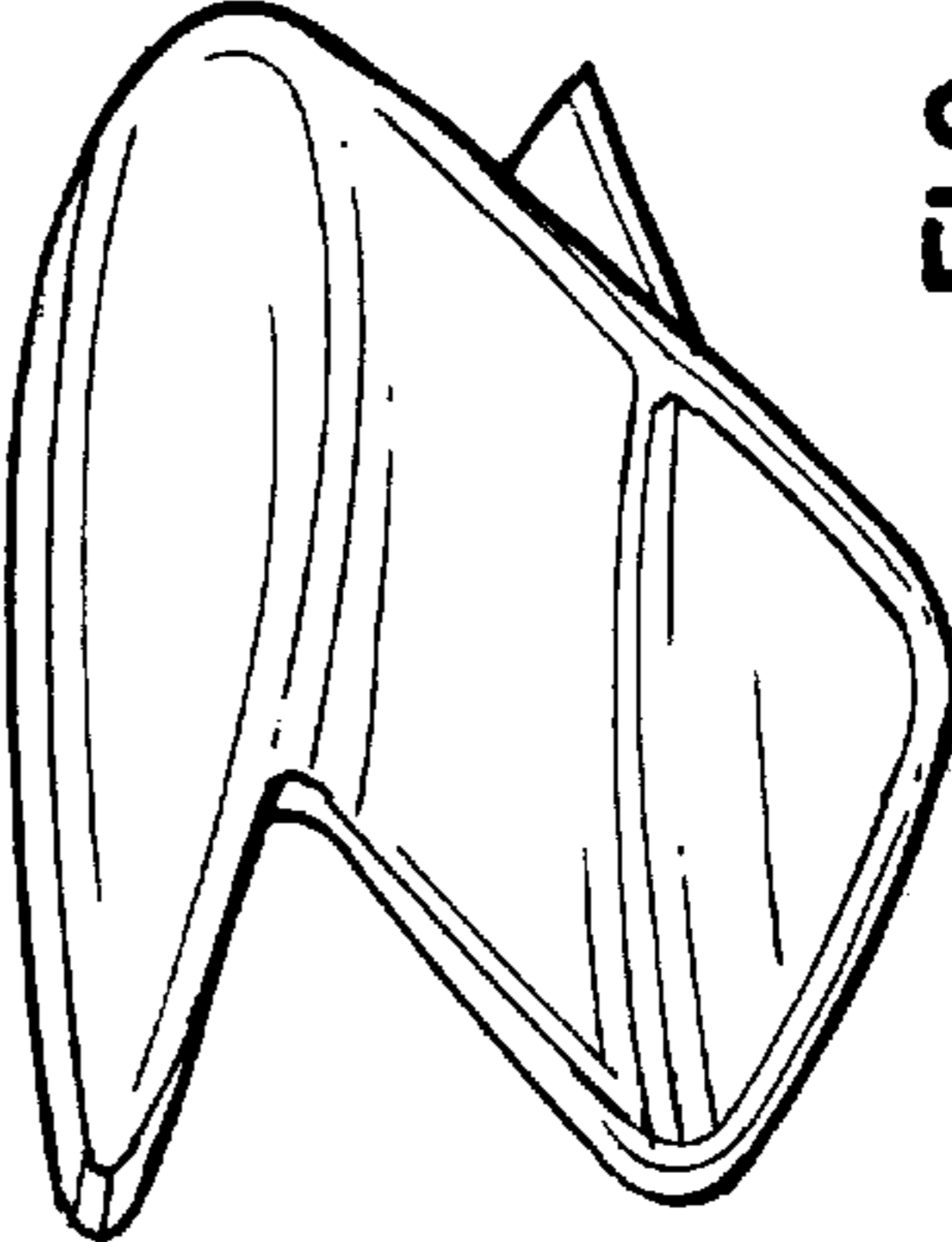


FIG. 3

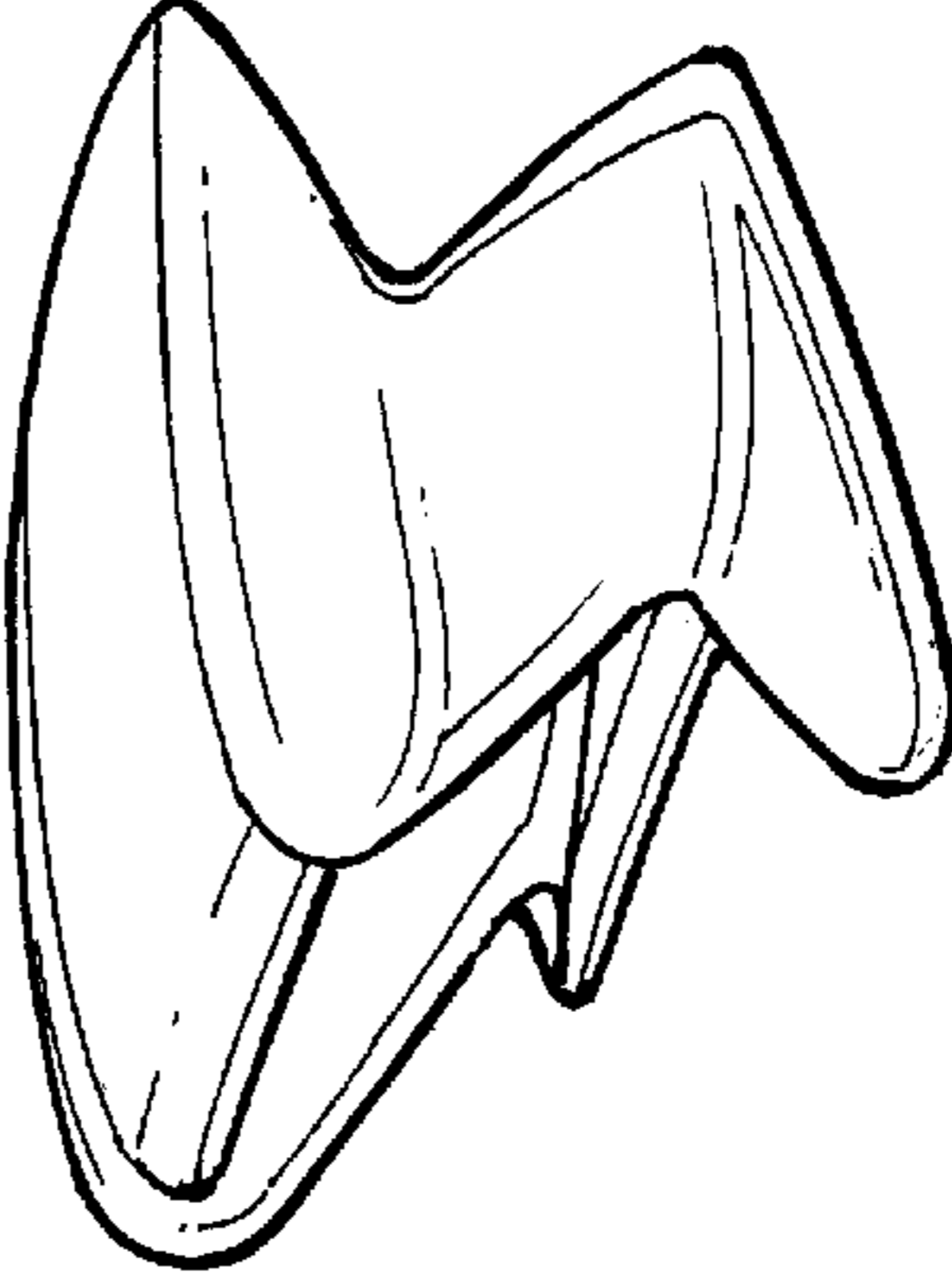


FIG. 2