



US00D514255S

(12) **United States Design Patent**
Bokelman-Dumas

(10) **Patent No.:** **US D514,255 S**
(45) **Date of Patent:** **** Jan. 31, 2006**

(54) **BEARD TRIMMER**

(75) **Inventor:** **Majonne Bokelman-Dumas,**
Amersfoort (NL)

(73) **Assignee:** **Koninklijke Philips Electronics, N.V.,**
Eindhoven (NL)

(**) **Term:** **14 Years**

(21) **Appl. No.:** **29/210,054**

(22) **Filed:** **Jul. 26, 2004**

(30) **Foreign Application Priority Data**

Feb. 3, 2004 (EM) 131776-0001

(51) **LOC (8) Cl.** **28-03**

(52) **U.S. Cl.** **D28/53**

(58) **Field of Classification Search** D28/49-54;
30/32, 34.05, 34.1, 34.2, 35, 41.9, 43, 43.1-43.9,
30/43.91, 43.92, 42, 44-46, 527, 196, 201,
30/223, 233, 233.5

See application file for complete search history.

(56) **References Cited**

U.S. PATENT DOCUMENTS

D429,377 S	*	8/2000	Allende	D28/49
D434,528 S	*	11/2000	Kling	D28/53
D454,980 S	*	3/2002	Long et al.	D28/53
D493,573 S	*	7/2004	Graf	D28/53

* cited by examiner

Primary Examiner—Jennifer Rivard


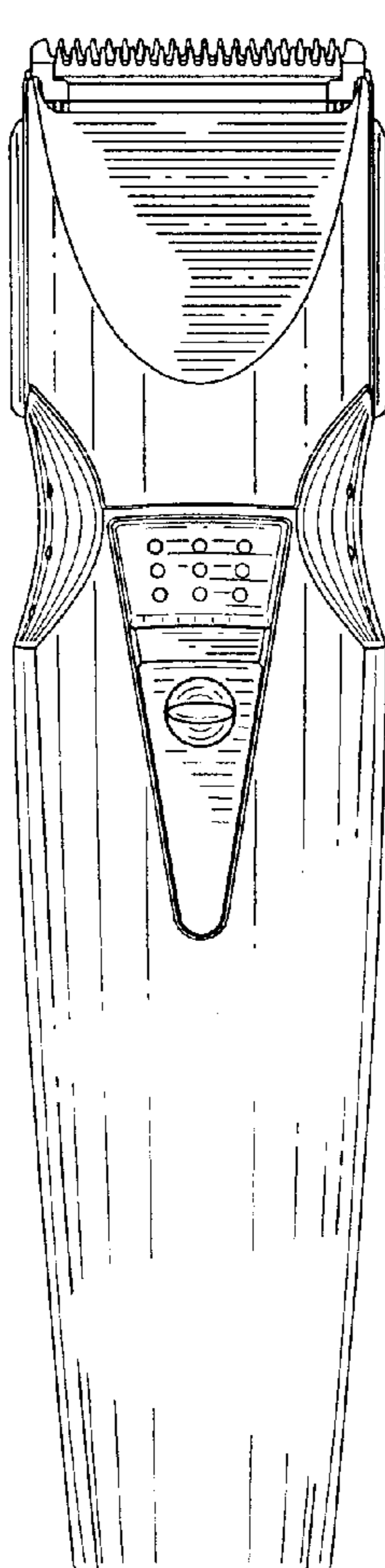
(57) **CLAIM**

The ornamental design for a beard trimmer, as shown.

DESCRIPTION

FIG. 1 is a perspective view showing my design;
FIG. 2 is a front elevational view thereof;
FIG. 3 is a rear elevational view thereof;
FIG. 4 is a right side elevational view thereof;
FIG. 5 is a left side elevational view thereof;
FIG. 6 is a top plan view thereof; and,
FIG. 7 is a bottom plan view thereof.

1 Claim, 3 Drawing Sheets



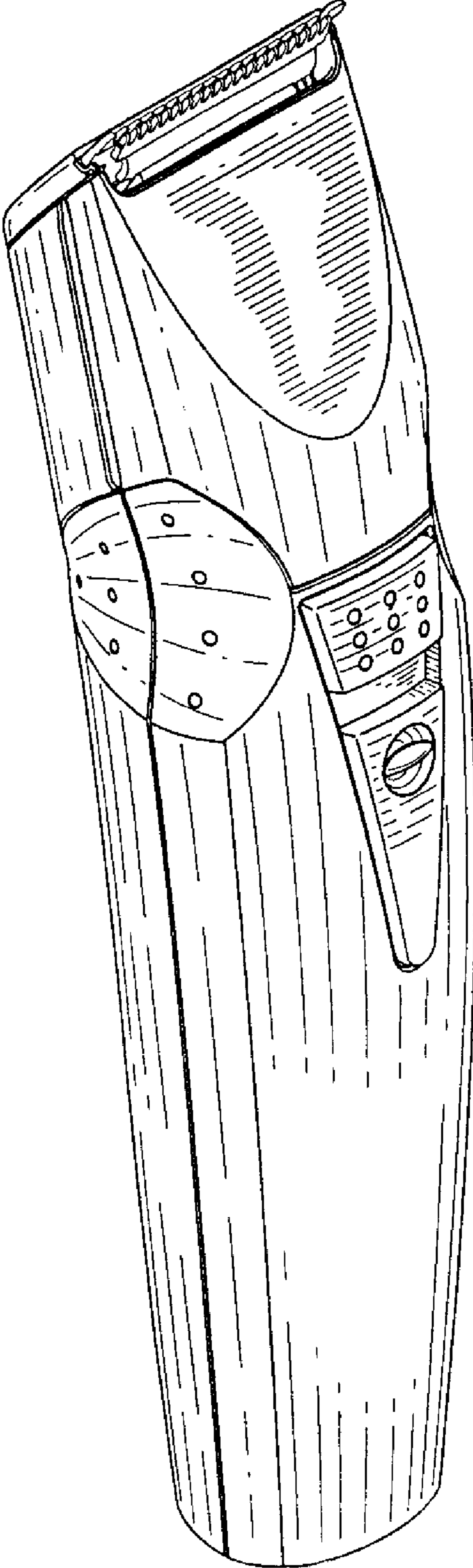


FIG. 1

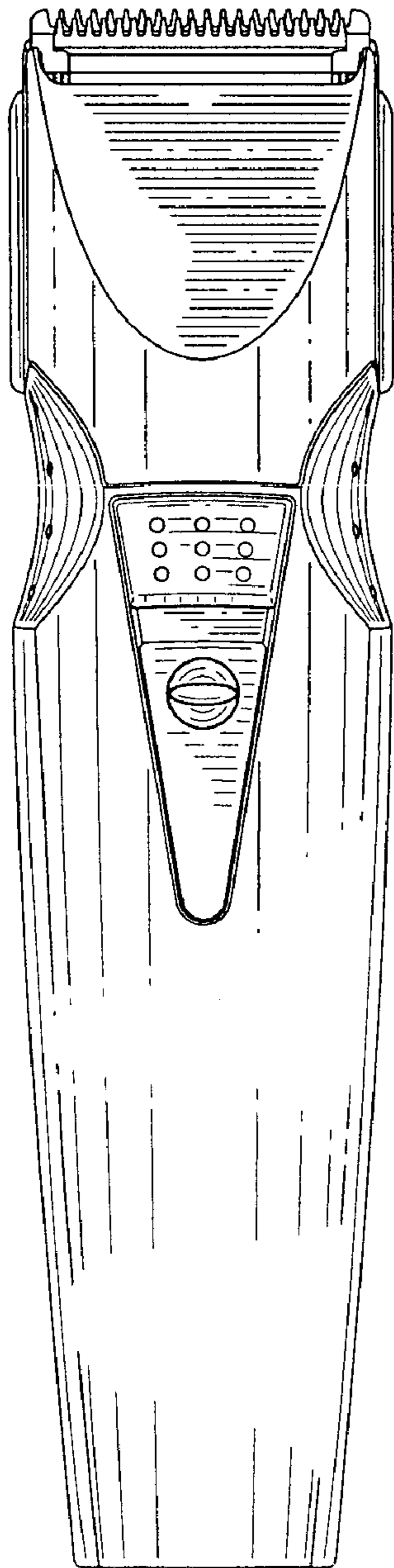


FIG. 2

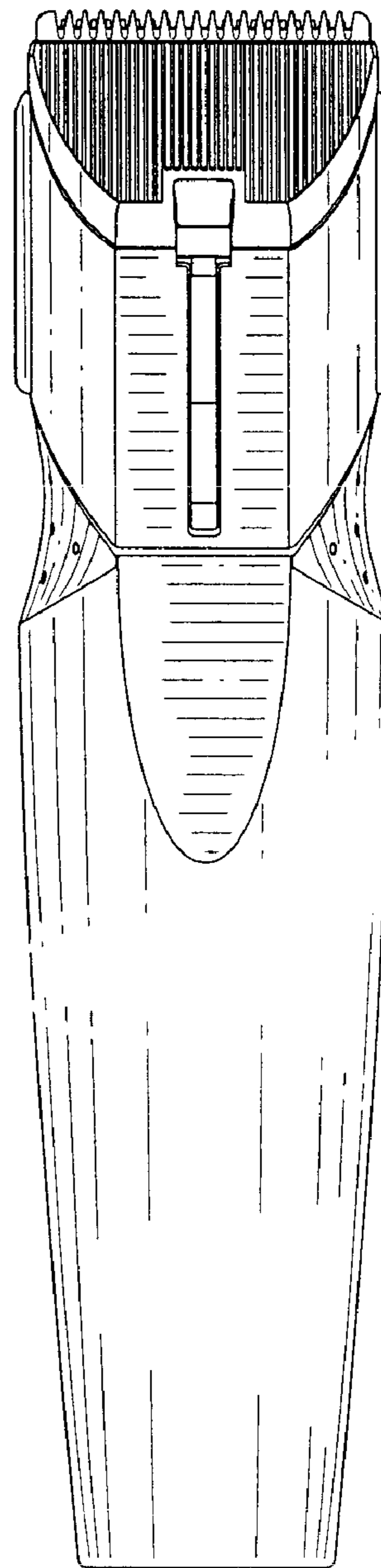


FIG. 3




FIG. 4




FIG. 5

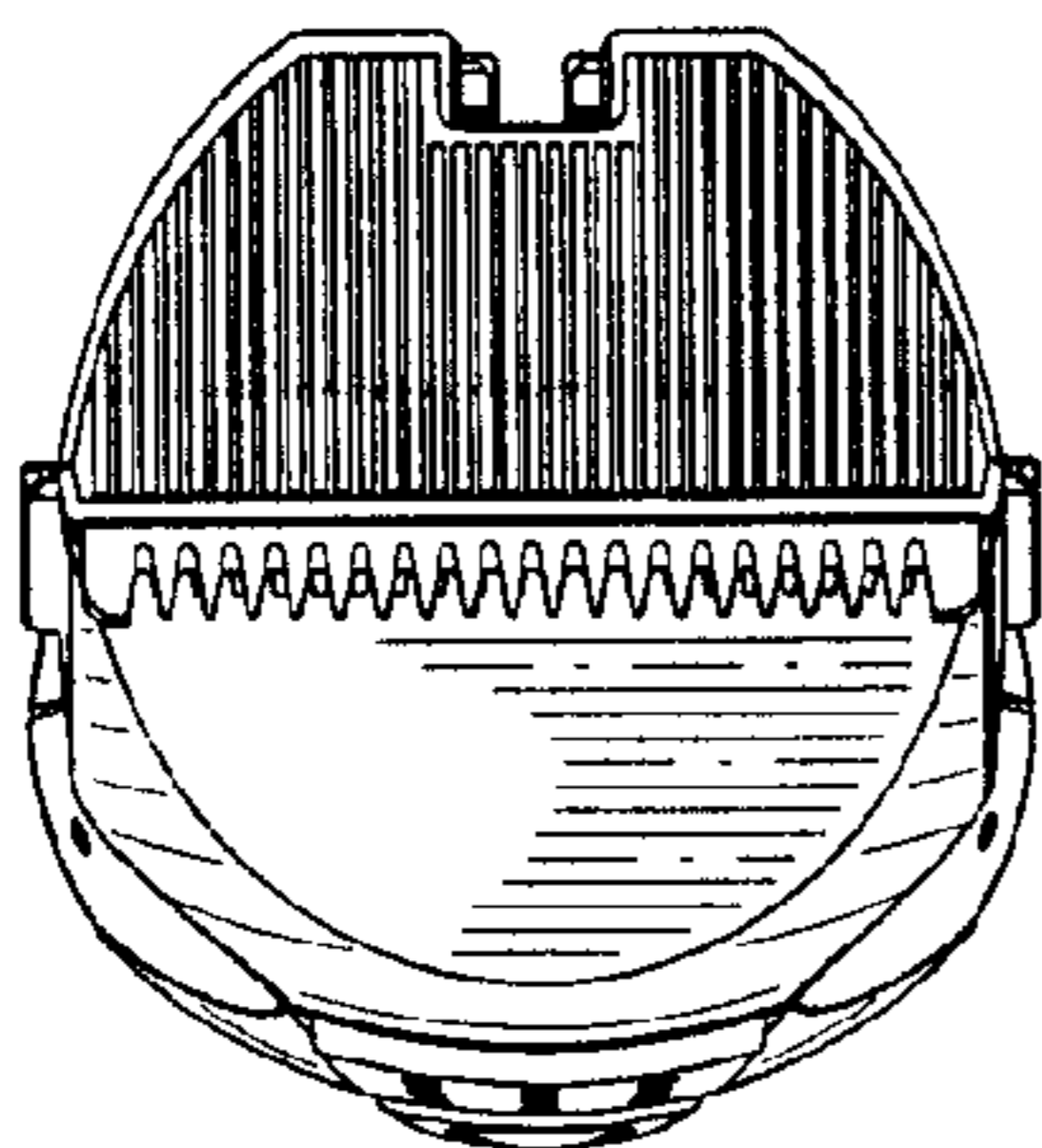


FIG. 6

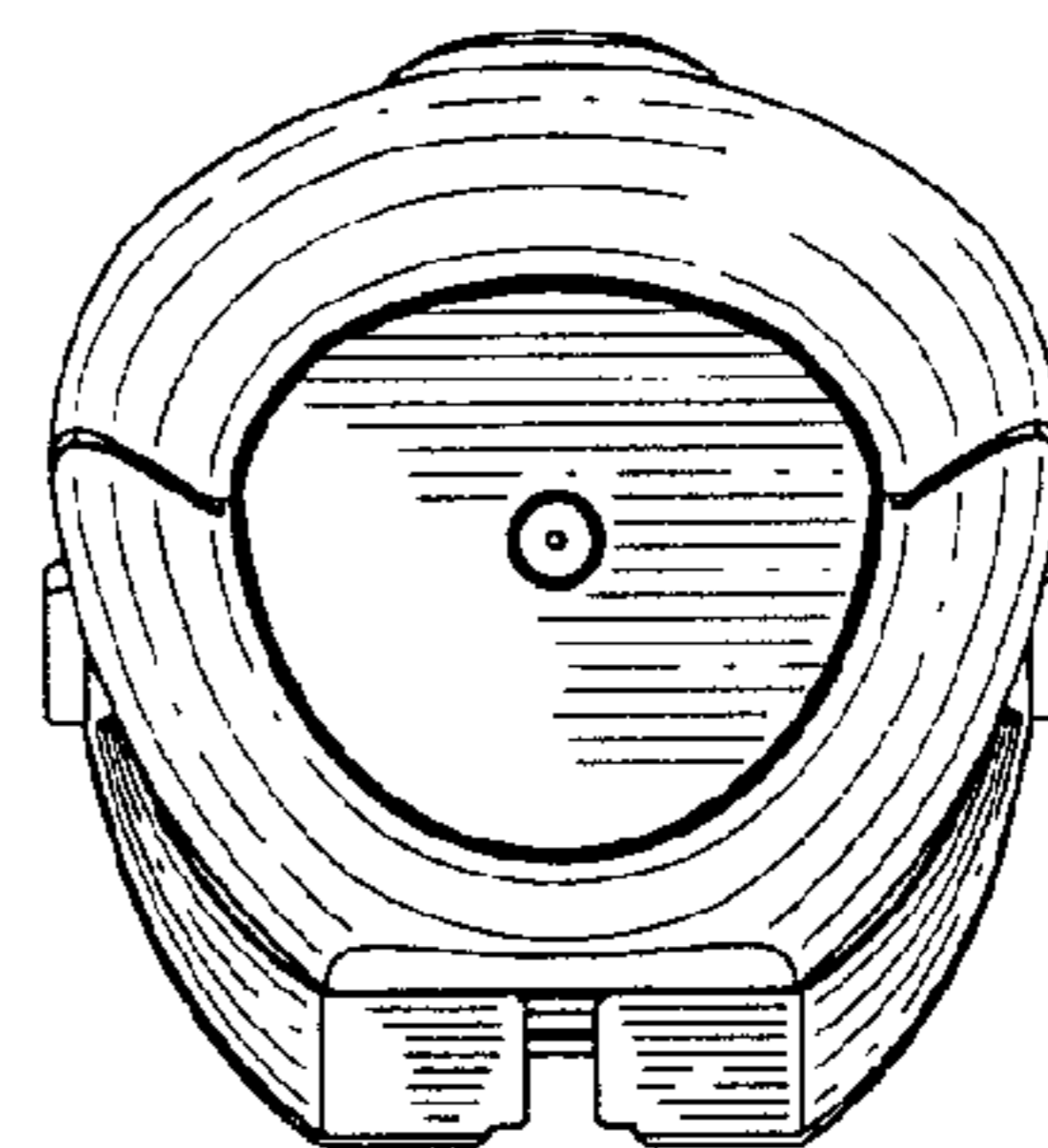


FIG. 7