



US00D511568S

(12) **United States Design Patent** (10) **Patent No.:** **US D511,568 S**
Wheatley (45) **Date of Patent:** **** Nov. 15, 2005**

(54) **AIR FRESHENER**
(75) Inventor: **Alan J. Wheatley**, Draper, UT (US)
(73) Assignee: **American Covers, Inc.**, Draper, UT (US)
(**) Term: **14 Years**
(21) Appl. No.: **29/204,959**
(22) Filed: **May 5, 2004**
(51) **LOC (8) Cl.** **23-04**
(52) **U.S. Cl.** **D23/366**
(58) **Field of Search** 239/135, 136, 239/58; 261/DIG. 17, DIG. 65; D23/356-369; 392/390, 392; D21/392; D14/402, 403, 405, 408; 345/163; 273/148 R; 463/37

5,845,847 A 12/1998 Martin et al.
5,861,128 A 1/1999 Vick et al.
D415,267 S * 10/1999 Kauzlarich et al. D23/366
D425,190 S * 5/2000 Morikawa D23/366
6,191,197 B1 2/2001 Wang et al.
6,291,371 B1 9/2001 Shefer et al.
6,309,715 B1 10/2001 Lindauer et al.
6,416,043 B1 7/2002 Eisenbraun
D478,379 S * 8/2003 Talenton et al. D23/366
D478,973 S * 8/2003 Wagner D23/367
D479,592 S * 9/2003 Lammel et al. D23/366
D485,343 S 1/2004 Wu
D488,548 S * 4/2004 Lablaine D23/366
D491,798 S * 6/2004 Buthier D23/366
2003/0097936 A1 5/2003 Maleeny et al.

FOREIGN PATENT DOCUMENTS

WO WO 02/38029 5/2002

* cited by examiner

(56) **References Cited**
U.S. PATENT DOCUMENTS

2,128,118 A 8/1938 Burford
2,466,502 A 4/1949 Stiller
2,642,248 A 6/1953 Semon
3,654,047 A 4/1972 Berkowitz
4,638,057 A 1/1987 Takahashi et al.
4,649,046 A 3/1987 Kross
4,703,070 A 10/1987 Locko et al.
4,749,222 A 6/1988 Idland
4,874,129 A 10/1989 DiSapio et al.
4,944,311 A 7/1990 Eldrige, Jr. et al.
5,008,115 A 4/1991 Lee et al.
5,036,866 A 8/1991 Eldridge, Jr. et al.
5,358,094 A 10/1994 Milinaro
D367,526 S * 2/1996 Bignon D23/366
D380,258 S * 6/1997 Muller et al. D23/369
5,638,249 A 6/1997 Rubino
D390,941 S 2/1998 Cessaroni et al.
5,780,527 A 7/1998 O'leary

Primary Examiner—Antoine Duval Davis
Assistant Examiner—Sandra Snapp
(74) *Attorney, Agent, or Firm*—Thorpe North & Western

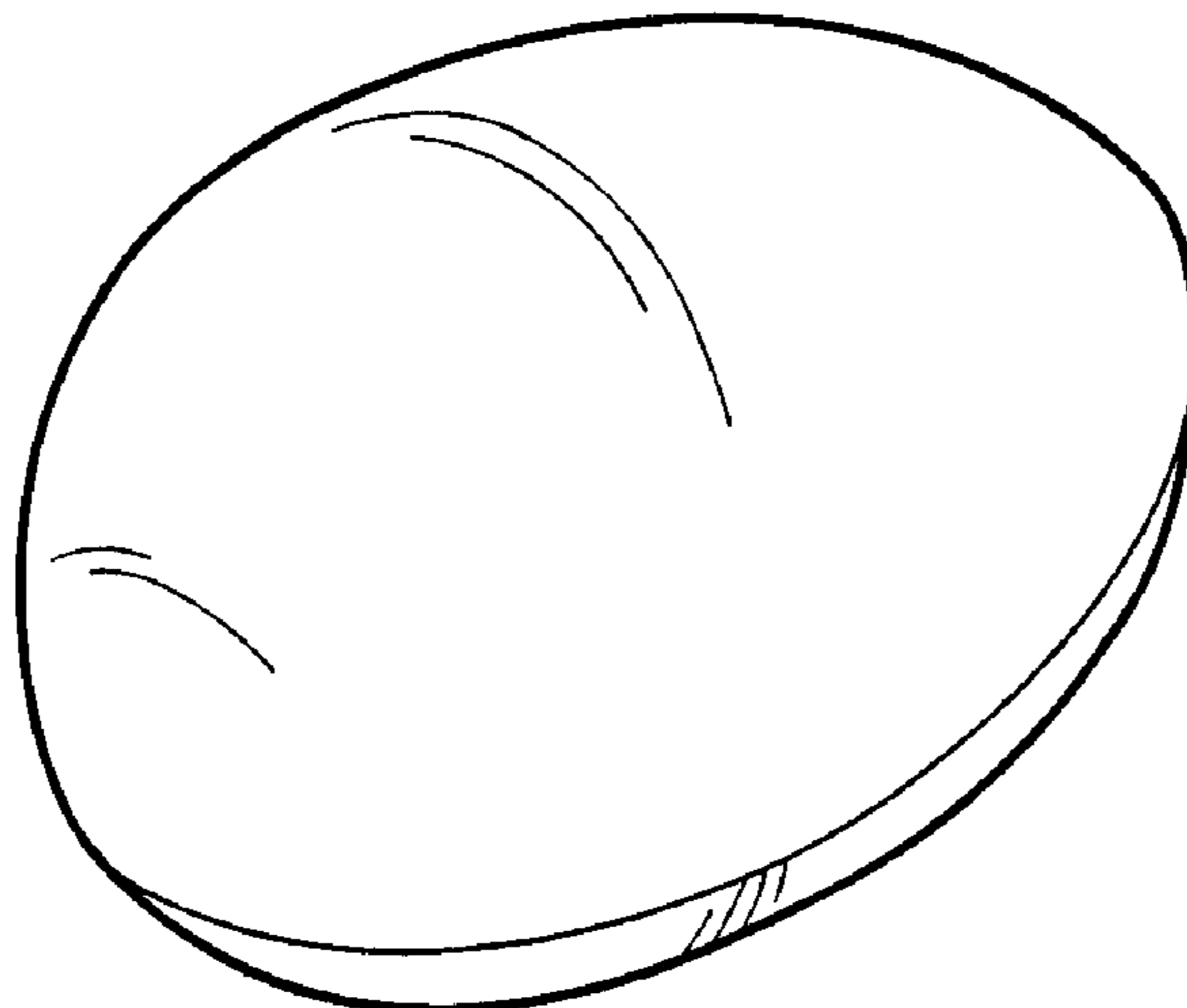
(57) **CLAIM**

The ornamental design for an air freshener, as shown and described.

DESCRIPTION

FIG. 1 is an elevated, perspective view of the air freshener in accordance with my invention;
FIG. 2 is a left side elevation view thereof;
FIG. 3 is a right side elevation view thereof;
FIG. 4 is a back elevation view thereof;
FIG. 5 is a front elevation view thereof;
FIG. 6 is a top plan view thereof; and,
FIG. 7 is a bottom plan view thereof.

1 Claim, 1 Drawing Sheet



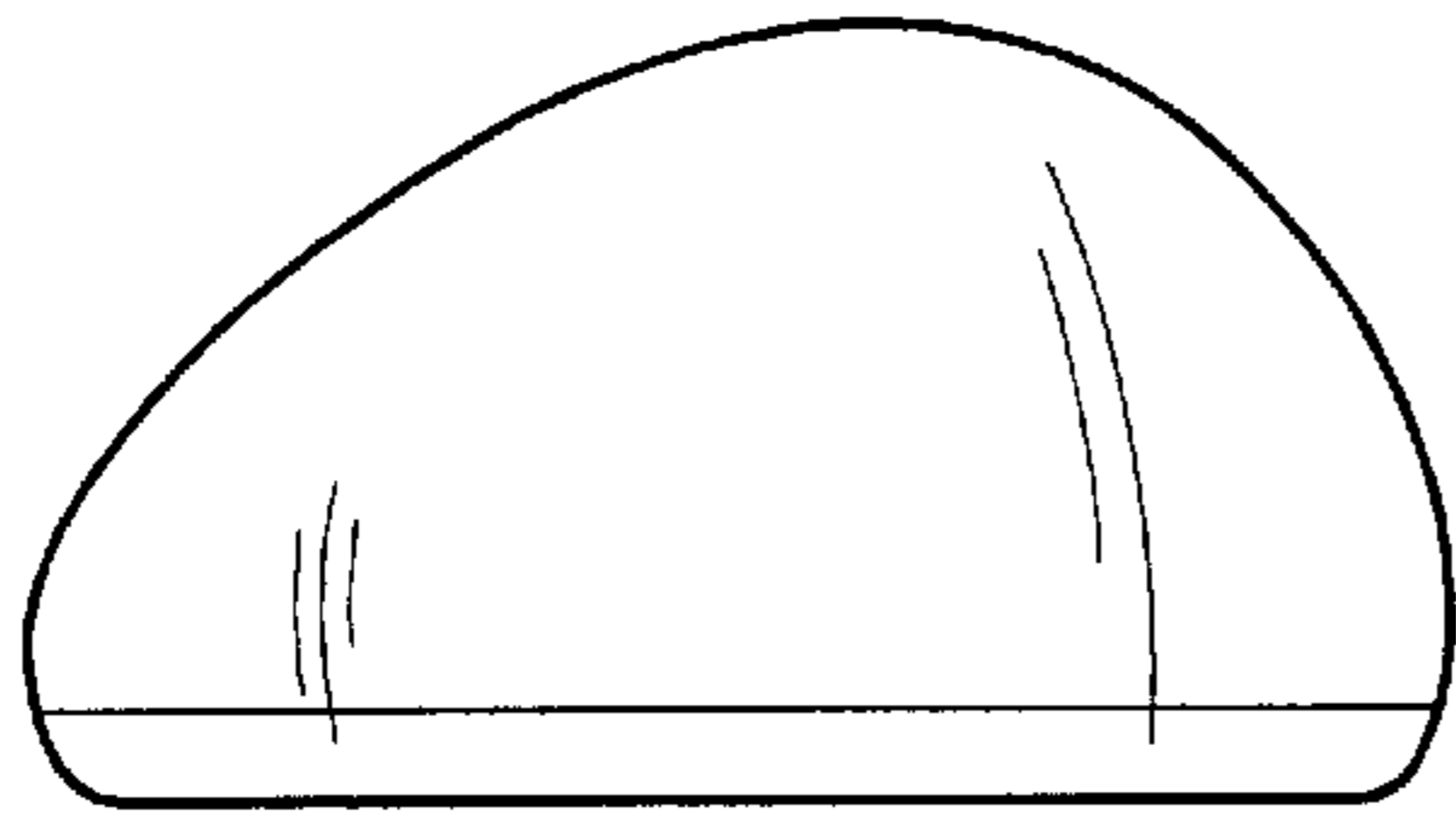


FIG. 2

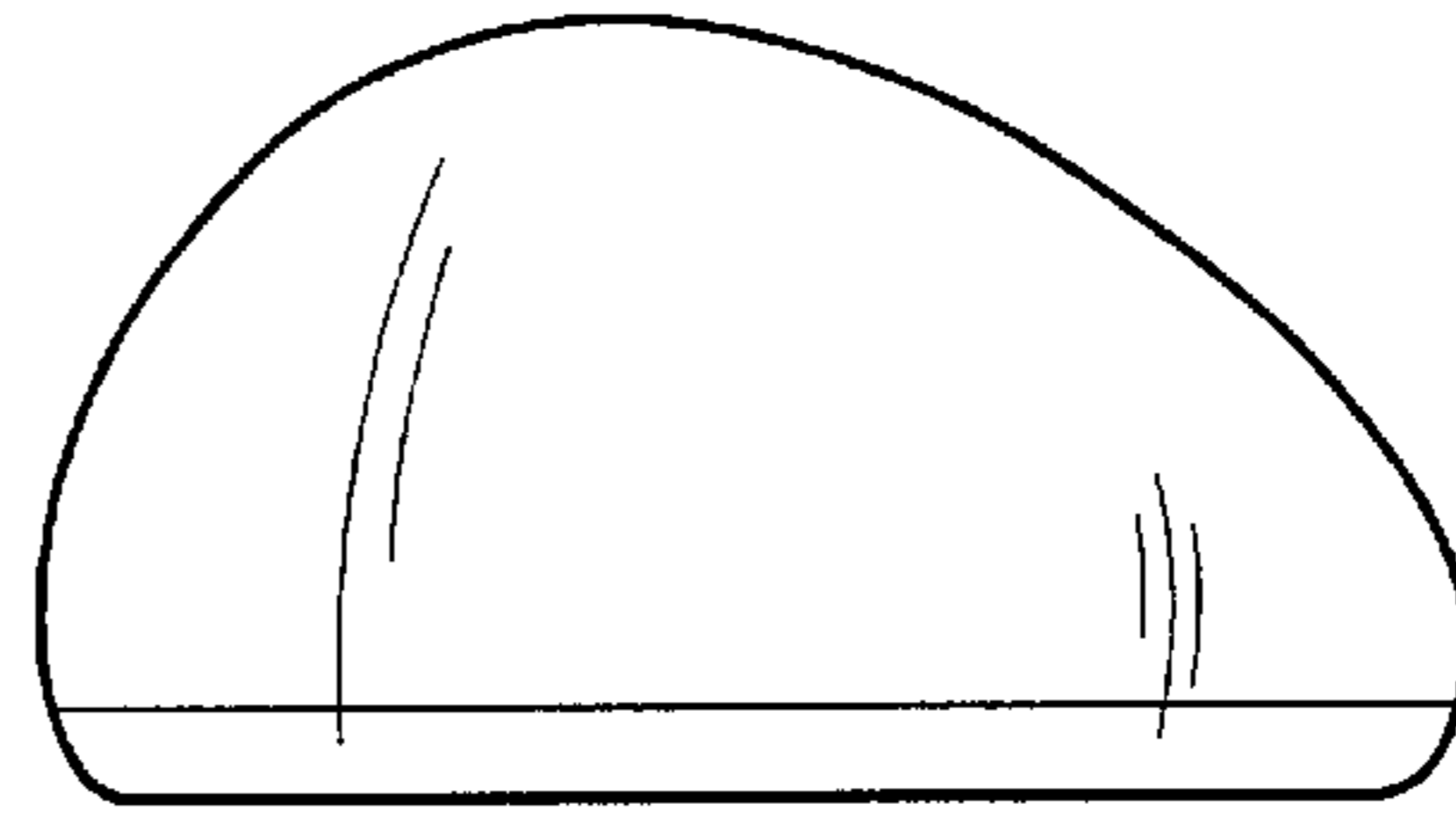


FIG. 3

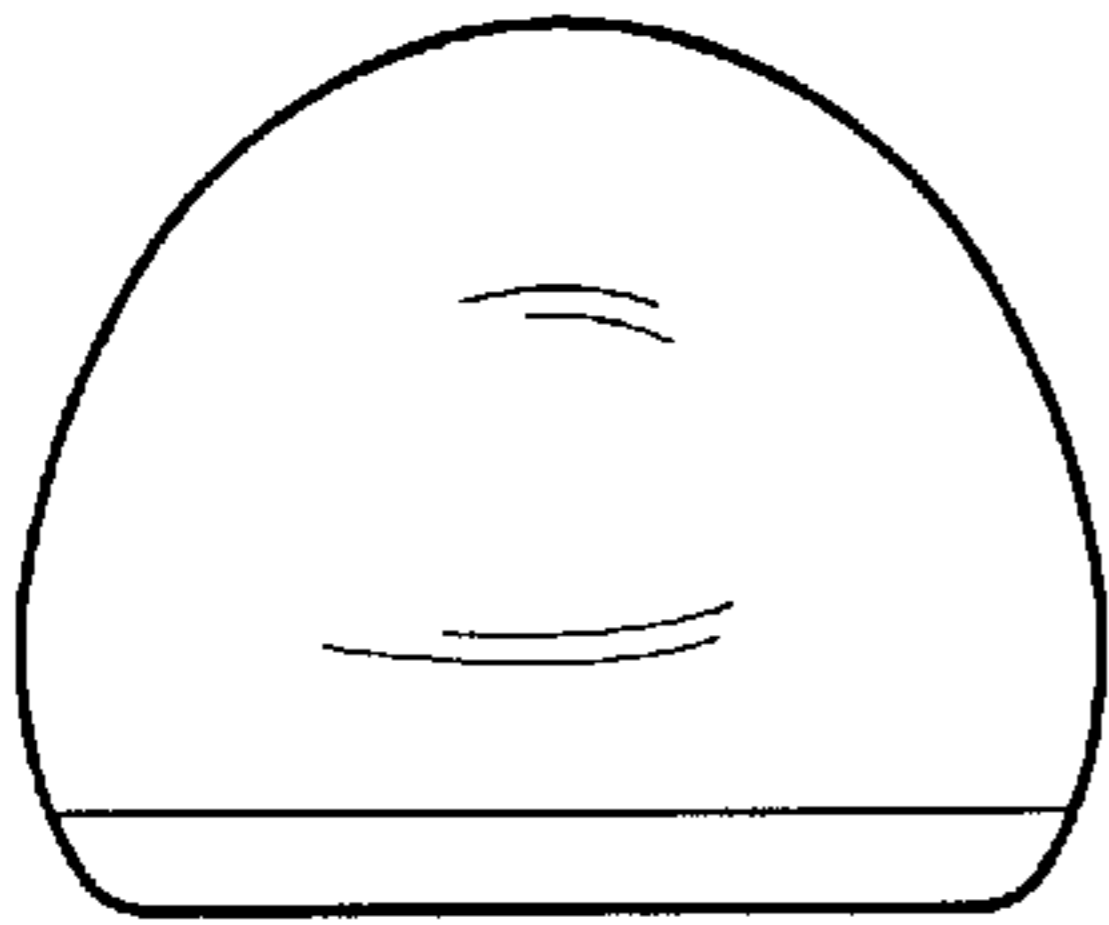


FIG. 4

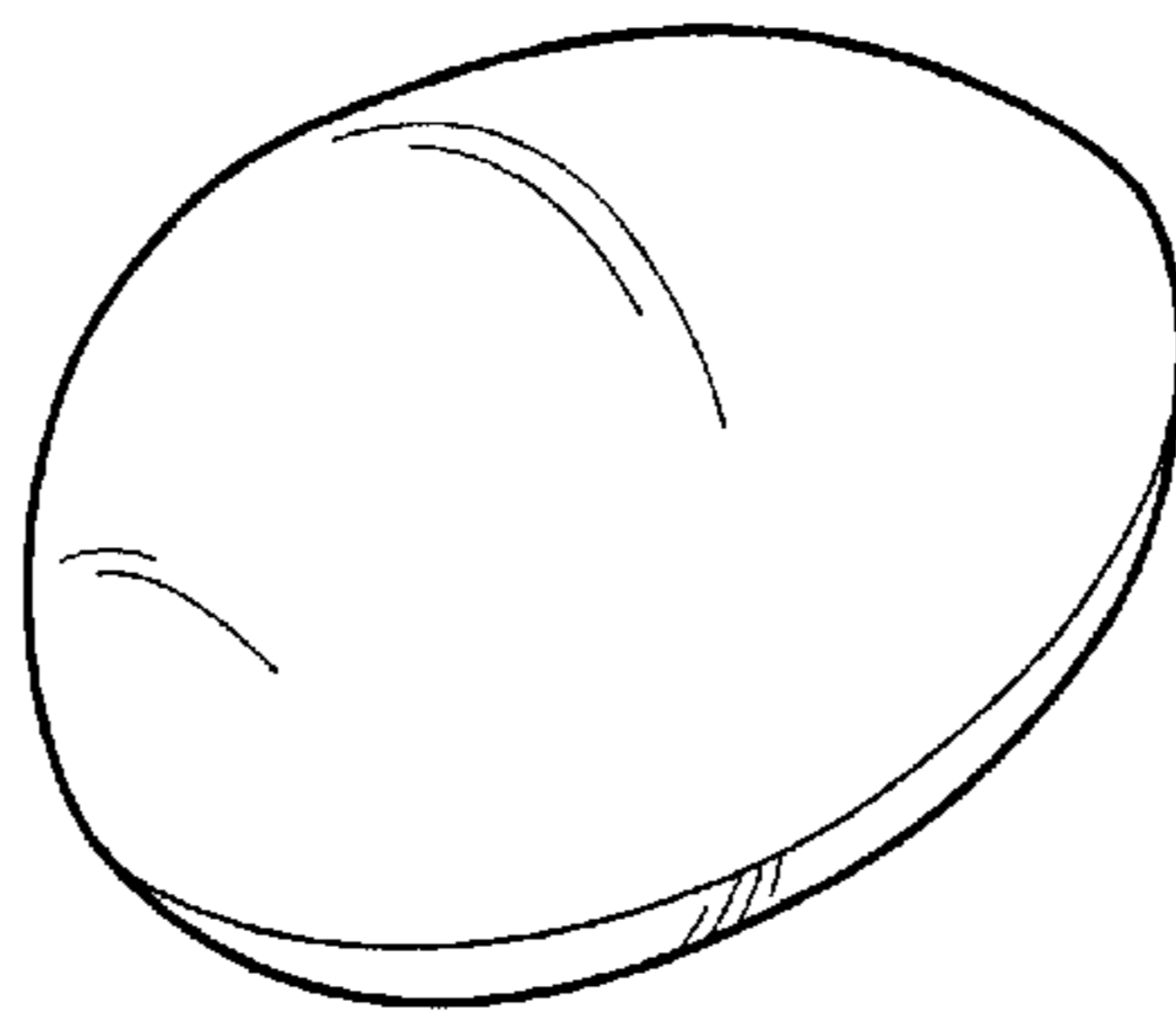


FIG. 1

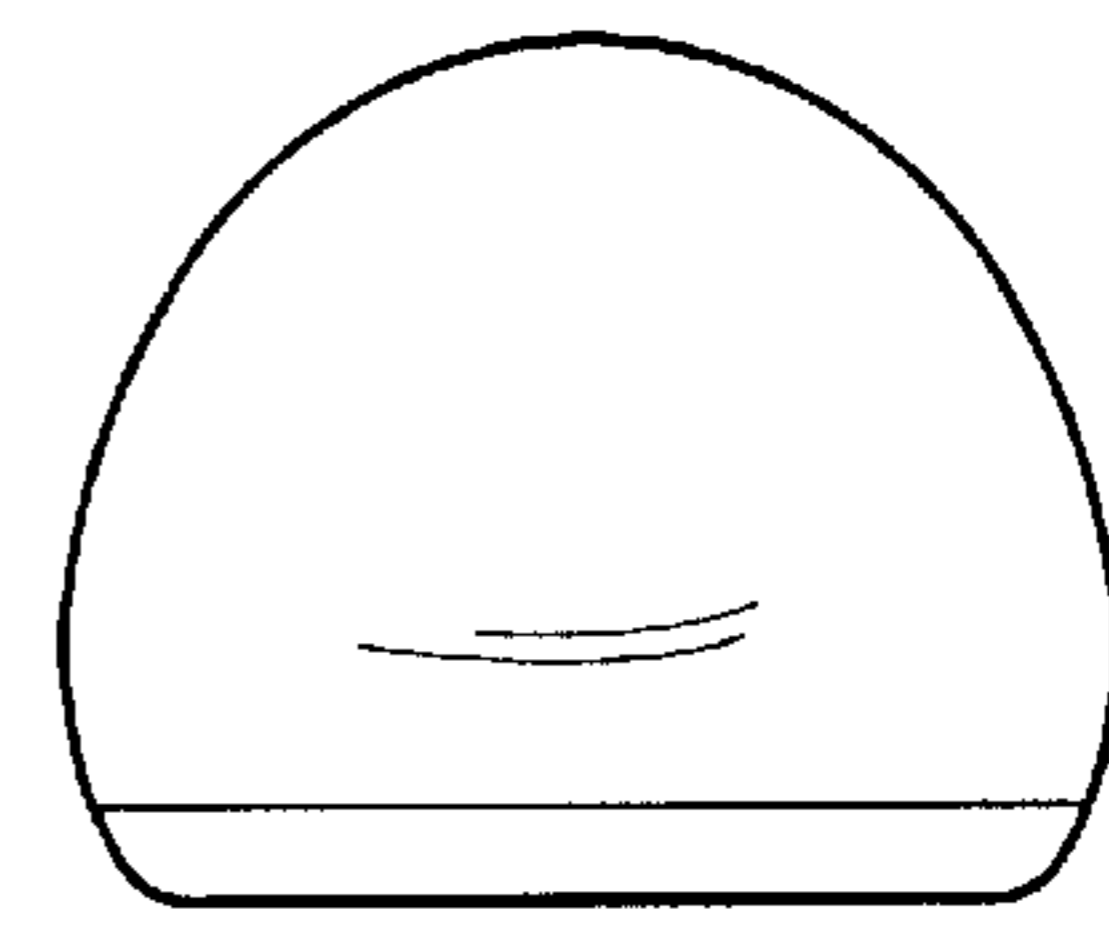


FIG. 5




FIG. 6




FIG. 7