

US00D508078S

(12) **United States Design Patent**
Caramico

(10) **Patent No.:** **US D508,078 S**

(45) **Date of Patent:** **** Aug. 2, 2005**

(54) **GOLF BALL INSCRIBER**

(75) **Inventor:** **Steven Caramico, Patchogue, NY (US)**

(73) **Assignee:** **Dorson Sports, Inc., Ronkonkoma, NY (US)**

(**) **Term:** **14 Years**

(21) **Appl. No.:** **29/203,624**

(22) **Filed:** **Apr. 19, 2004**

(51) **LOC (8) Cl.** **19-06**

(52) **U.S. Cl.** **D19/40**

(58) **Field of Search** D18/15-18, 50;
101/333-334, 338, 405, 406, 328, DIG. 40;
118/264, 268; D19/35, 40; D11/26

(56) **References Cited**

U.S. PATENT DOCUMENTS

759,218	A	*	5/1904	Miller	101/333
D149,653	S	*	5/1948	Koven	D11/38
D154,641	S	*	7/1949	Schrager	D11/30
2,616,368	A	*	11/1952	Hochman	101/333
2,753,641	A	*	7/1956	Dorman	101/328
5,878,659	A	*	3/1999	Hatter	101/35

6,209,452	B1	*	4/2001	Klimek	101/35
D450,009	S	*	11/2001	Molfese	D11/26
6,453,807	B1	*	9/2002	Ramey	101/35
6,676,544	B2	*	1/2004	Tyke	101/DIG. 40
D497,948	S	*	11/2004	Miller	D19/40

* cited by examiner

Primary Examiner—Charles A. Rademaker

(74) *Attorney, Agent, or Firm*—Furgang & Adwar, LLP


(57) **CLAIM**

The ornamental design for a golf ball inscriber, as shown and described.

DESCRIPTION

FIG. 1 is a top view of the golf ball inscriber constructed in accordance with my invention; and
FIG. 2 is a side view of the golf ball inscriber of FIG. 1; and
FIG. 3 is a perspective view of the golf ball inscriber of FIG. 1 with portions shown in broken lines to represent environment only; and,
FIG. 4 is side view of the golf ball inscriber of FIG. 1 with a golf ball shown in broken lines to represent environment only.

1 Claim, 2 Drawing Sheets






FIG. 1

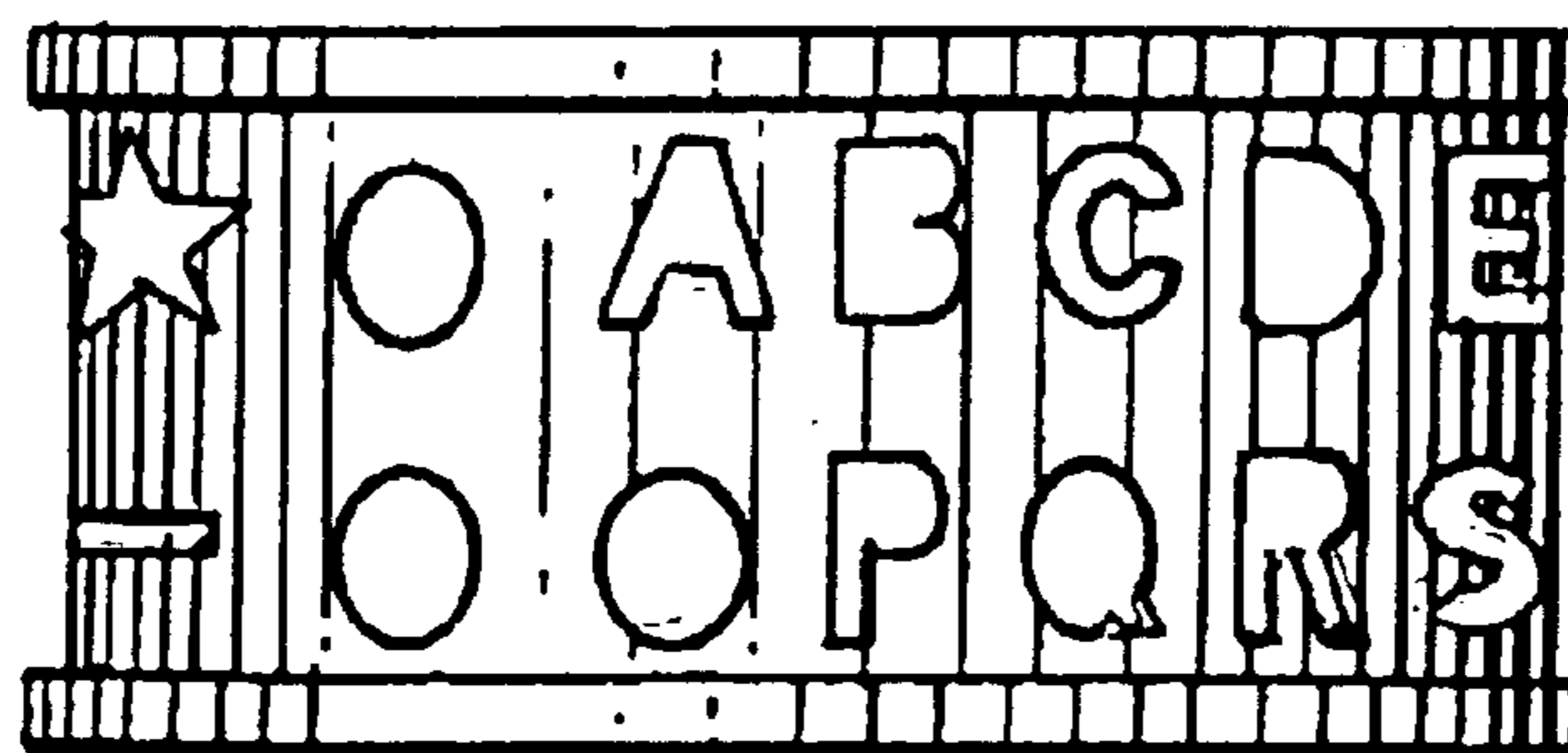


FIG. 2

FIG.3

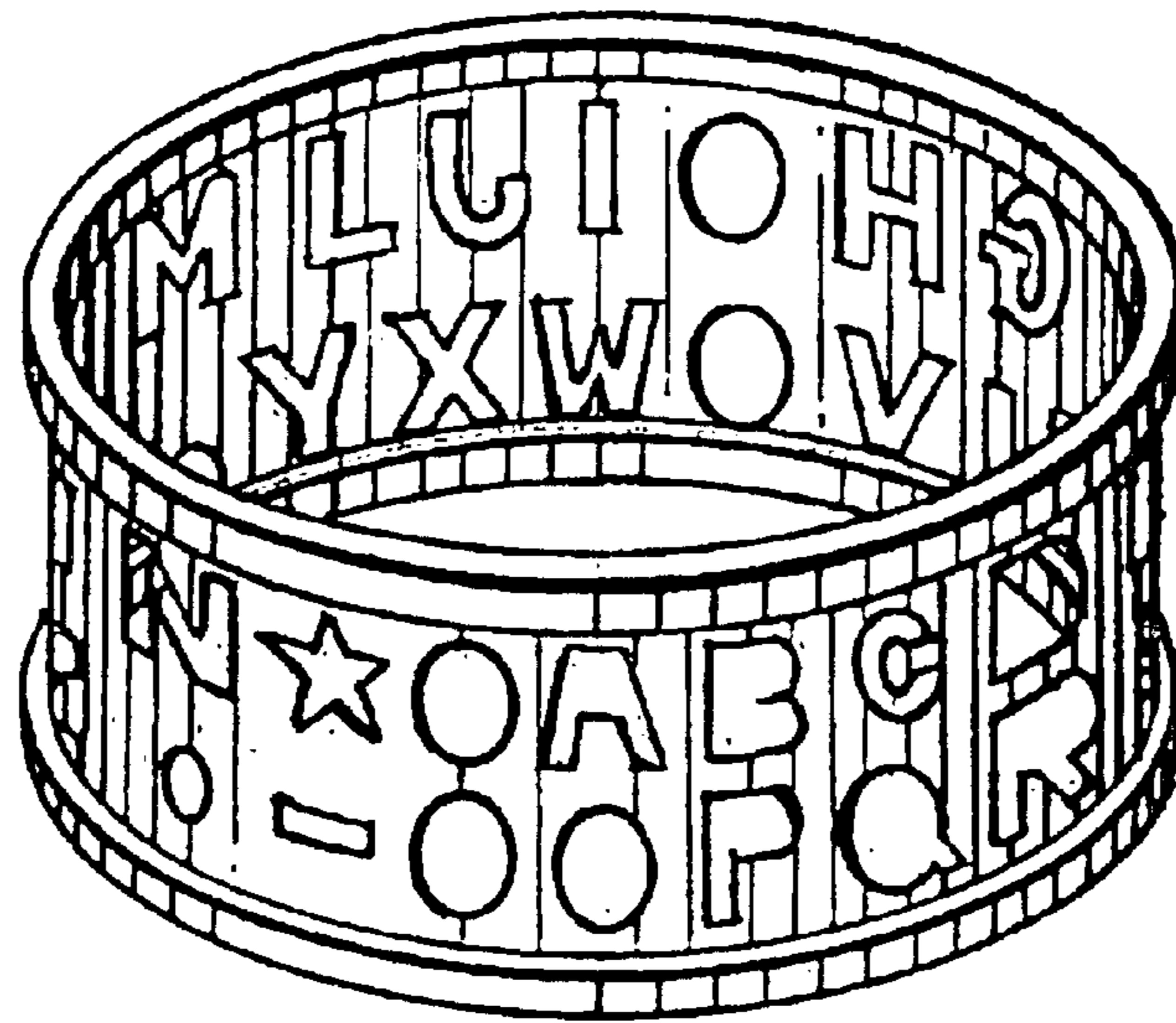


FIG.4

