



US00D504327S

(12) **United States Design Patent**
Houlihan

(10) **Patent No.:** **US D504,327 S**

(45) **Date of Patent:** **** Apr. 26, 2005**

(54) **CASING FOR A WATCH**

D491,473 S * 6/2004 Afshar D10/32
D493,111 S * 7/2004 Afshar D10/32

(75) **Inventor:** **John T. Houlihan**, Branford, CT (US)

* cited by examiner

(73) **Assignee:** **Timex Group B.V.** (NL)

Primary Examiner—Nelson C. Holtje

(**) **Term:** **14 Years**

(74) *Attorney, Agent, or Firm*—Carmody & Torrance LLP

(21) **Appl. No.:** **29/196,362**

(57) **CLAIM**

(22) **Filed:** **Dec. 29, 2003**

The ornamental design for a casing for a watch, as shown and described.

(51) **LOC (7) Cl.** **10-02**

DESCRIPTION

(52) **U.S. Cl.** **D10/30**

(58) **Field of Search** D10/30-39; 368/280-282,
368/276-277, 285, 293-294

FIG. 1 is a top plan view of a casing for a watch showing my new design;

FIG. 2 is a left side elevational view thereof;

FIG. 3 is a right side elevational view thereof;

FIG. 4 is a first end elevational view thereof;

FIG. 5 is a second end elevational view thereof; and,

FIG. 6 is a bottom plan view.

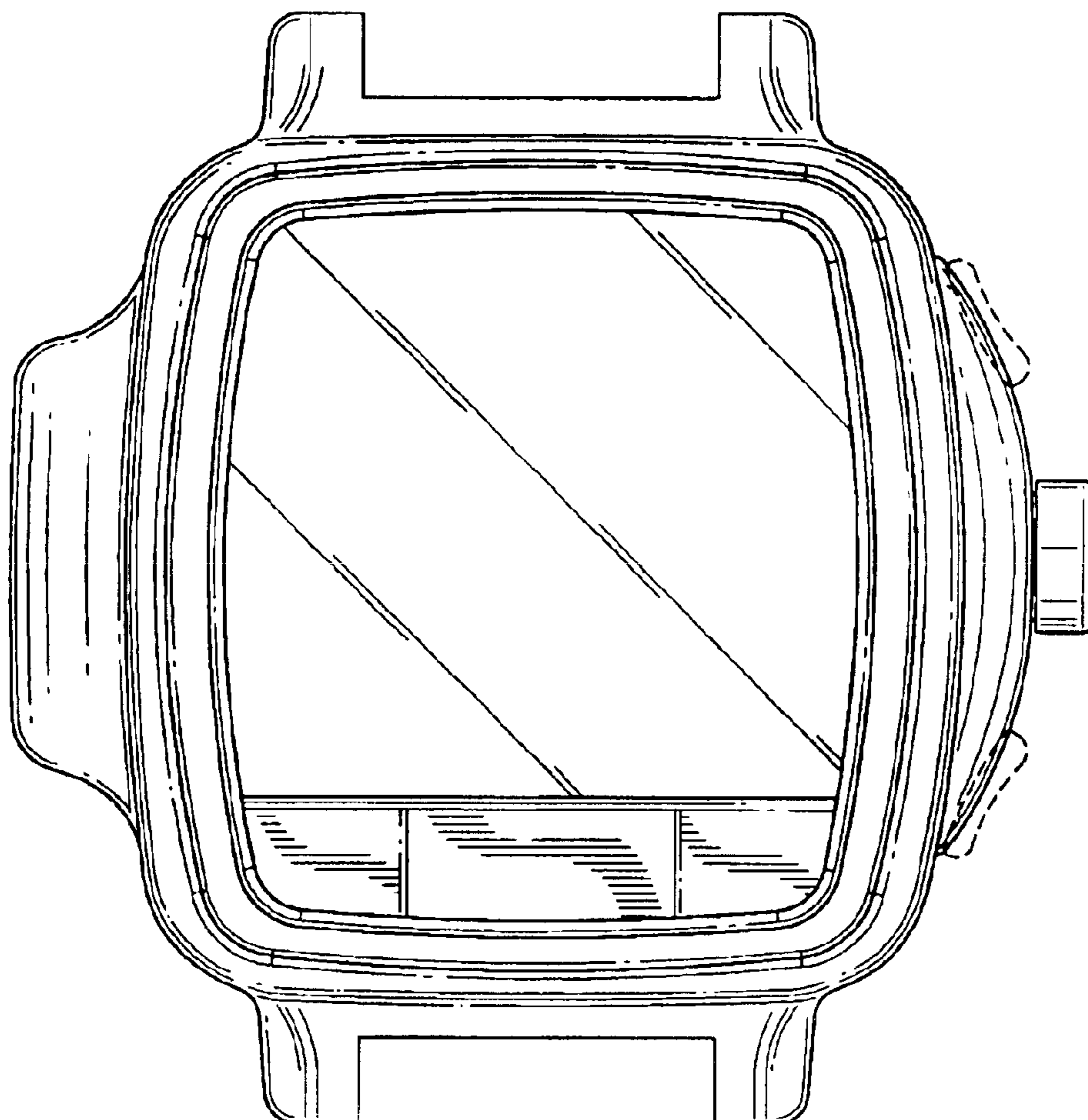
The broken lines showings are environmental only, and form no part of the claimed design.

(56) **References Cited**

U.S. PATENT DOCUMENTS

- D252,742 S * 8/1979 Perrin D10/39
- D252,856 S * 9/1979 Perrin D10/39
- D252,857 S * 9/1979 Perrin D10/39
- D384,294 S * 9/1997 Woo et al. D10/30
- D455,970 S * 4/2002 Chia-Jeng D10/39
- D462,909 S * 9/2002 Cattin D10/39

1 Claim, 3 Drawing Sheets



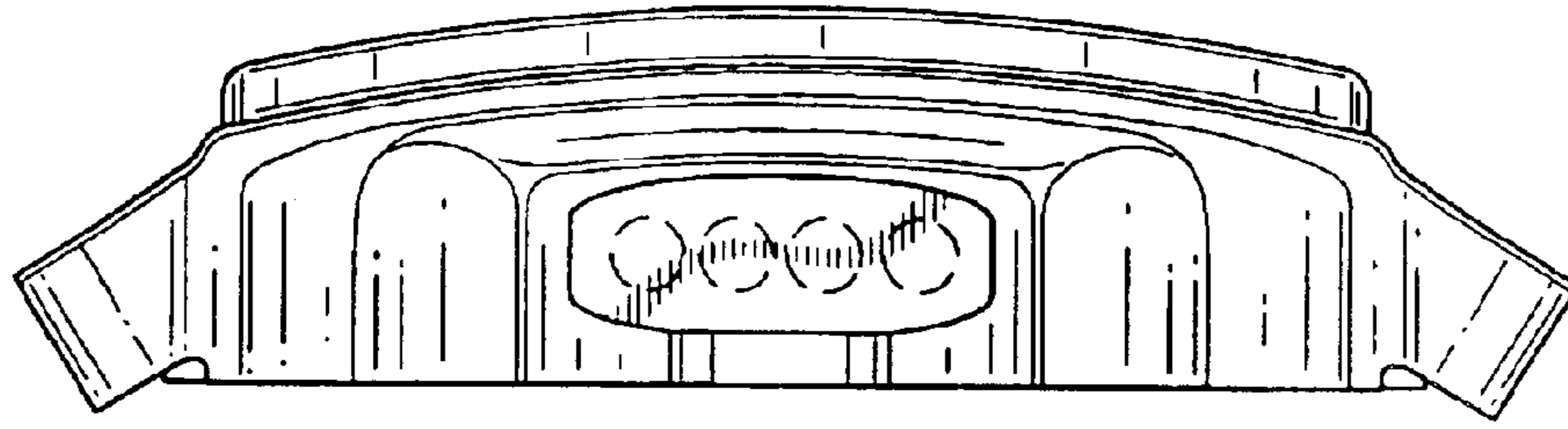


FIG. 2

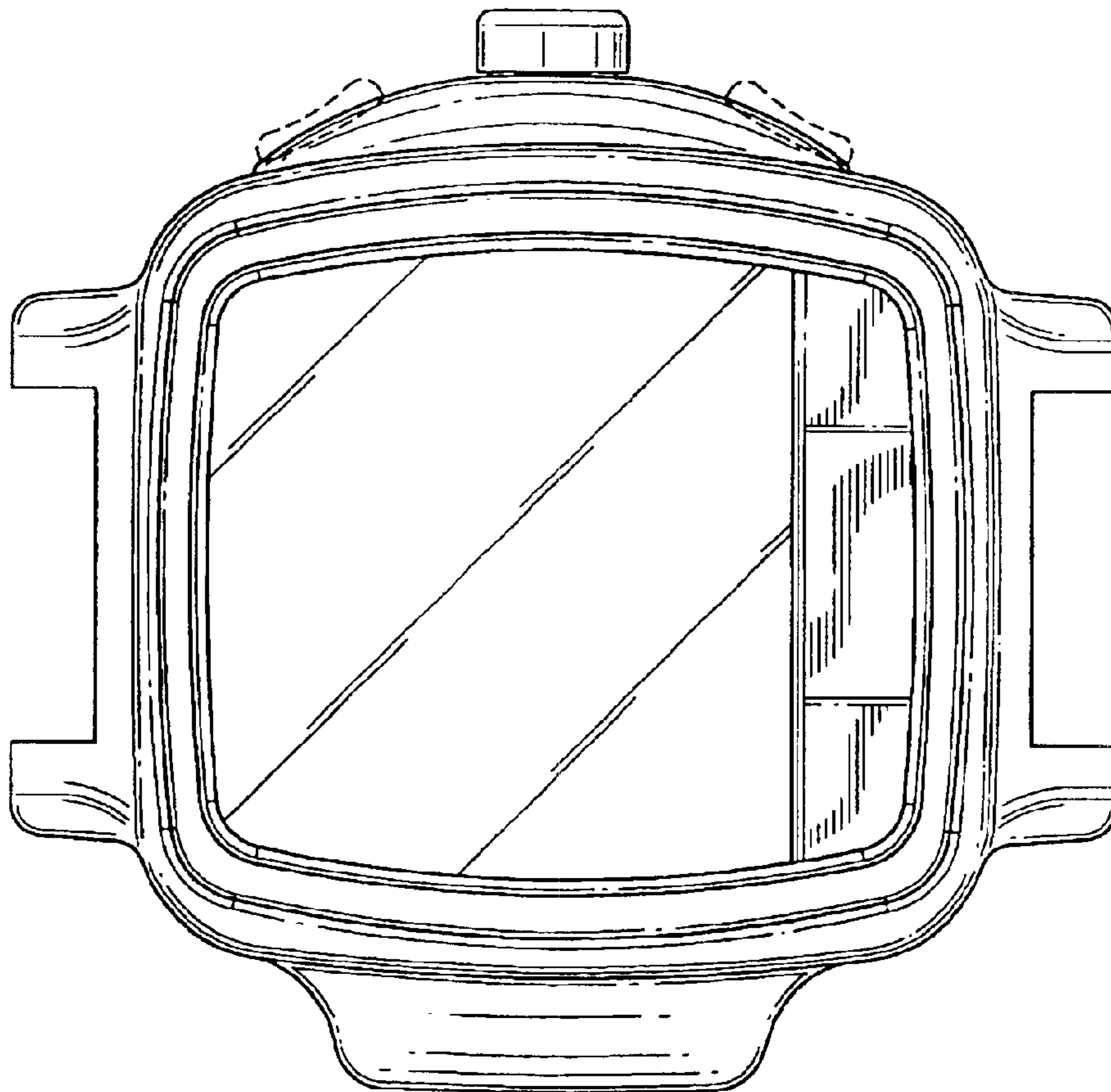


FIG. 1

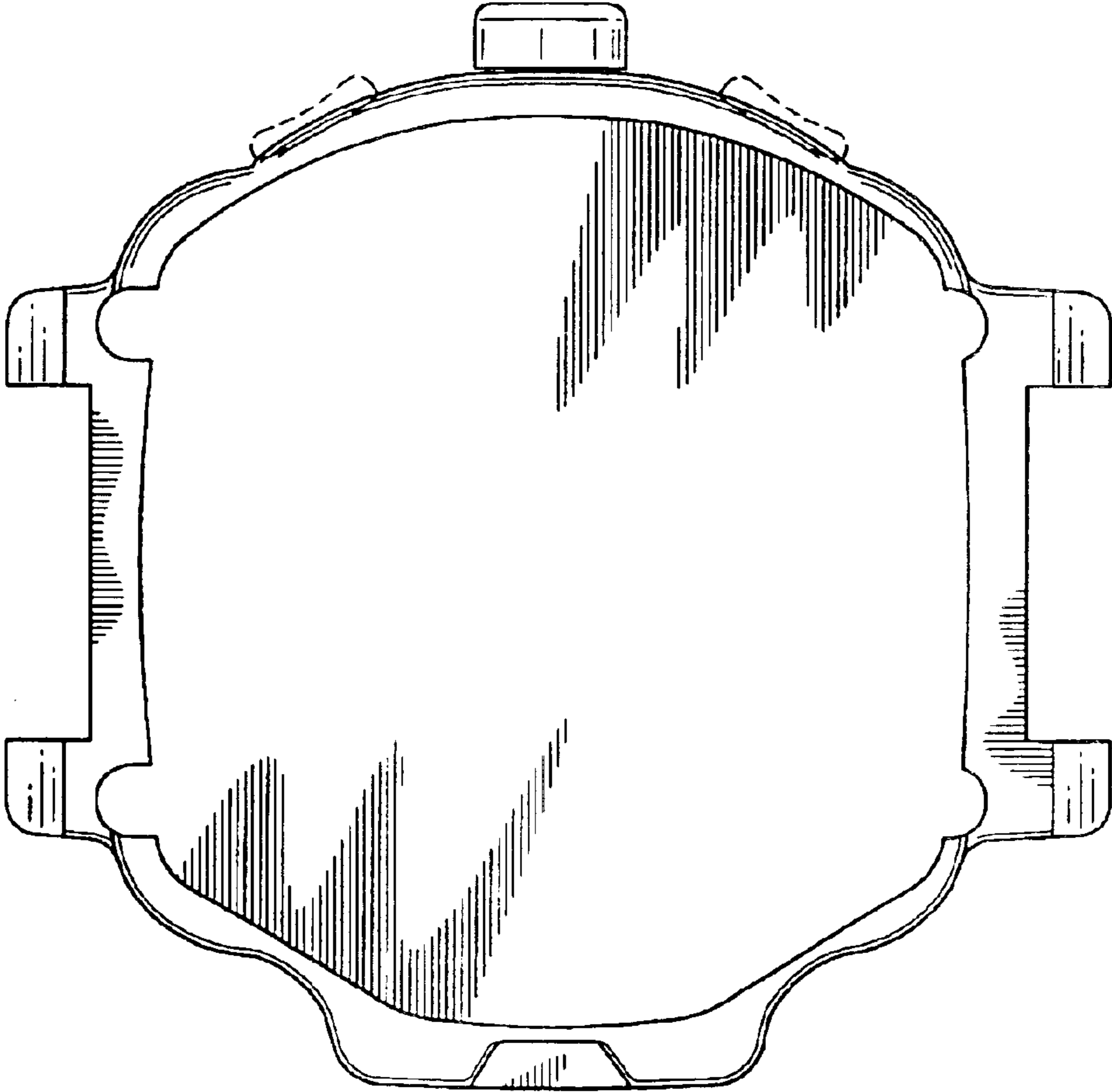


FIG. 6




FIG. 3

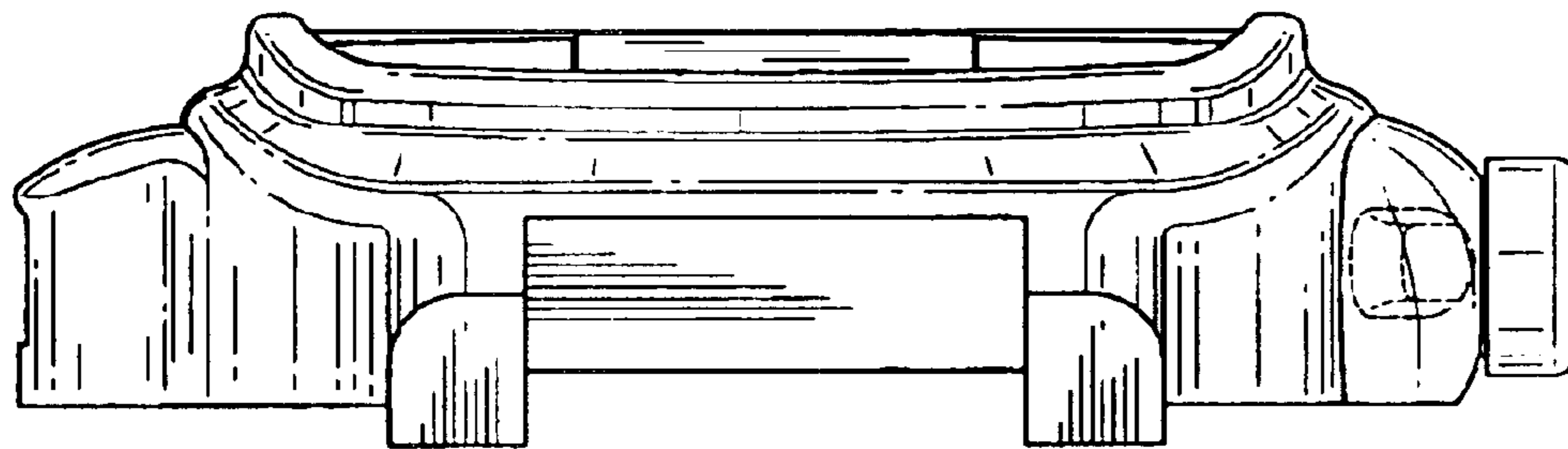


FIG. 4




FIG. 5