

US00D502995S

(12) **United States Design Patent**
Cook et al.

(10) **Patent No.:** **US D502,995 S**
(45) **Date of Patent:** **** Mar. 15, 2005**

- (54) **MOUTHGUARD FITTING TOOL**
- (75) Inventors: **William Cook**, 22860 Ridge Cir.,
Lakeville, MN (US) 55044; **Mark**
Herman, Minneapolis, MN (US)
- (73) Assignee: **William Cook**, Lakeville, MN (US)
- (**) Term: **14 Years**
- (21) Appl. No.: **29/188,757**
- (22) Filed: **Aug. 21, 2003**
- (51) **LOC (7) Cl.** **24-02**
- (52) **U.S. Cl.** **D24/152**
- (58) **Field of Search** D24/152, 153,
D24/154, 155, 156, 180, 182, 140, 141;
433/8, 9, 10, 13, 16, 6, 37, 215, 41-48;
128/861, 862, 859; D28/68

- 5,732,715 A * 3/1998 Jacobs et al. 128/861
- D397,442 S * 8/1998 Kittelsen D24/180
- 6,098,627 A * 8/2000 Kellner et al. 128/859
- 6,152,138 A * 11/2000 Brown et al. 128/859
- D441,142 S * 4/2001 Doyscher D28/65
- D448,082 S * 9/2001 Blank D24/176
- 6,584,978 B1 * 7/2003 Brett et al. 128/859

* cited by examiner

Primary Examiner—Charles A. Rademaker
(74) *Attorney, Agent, or Firm*—Briggs and Morgan, P.A.

(57) **CLAIM**

The ornamental design for a mouthguard fitting tool, as shown and described.

DESCRIPTION

FIG. 1 is a bottom plan view of a mouthguard fitting tool showing our new design;
FIG. 2 is a right side elevational view;
FIG. 3 is a top perspective view;
FIG. 4 is a front elevational view;
FIG. 5 is a rear elevational view;
FIG. 6 is a top plan view; and,
FIG. 7 is a left side elevational view.

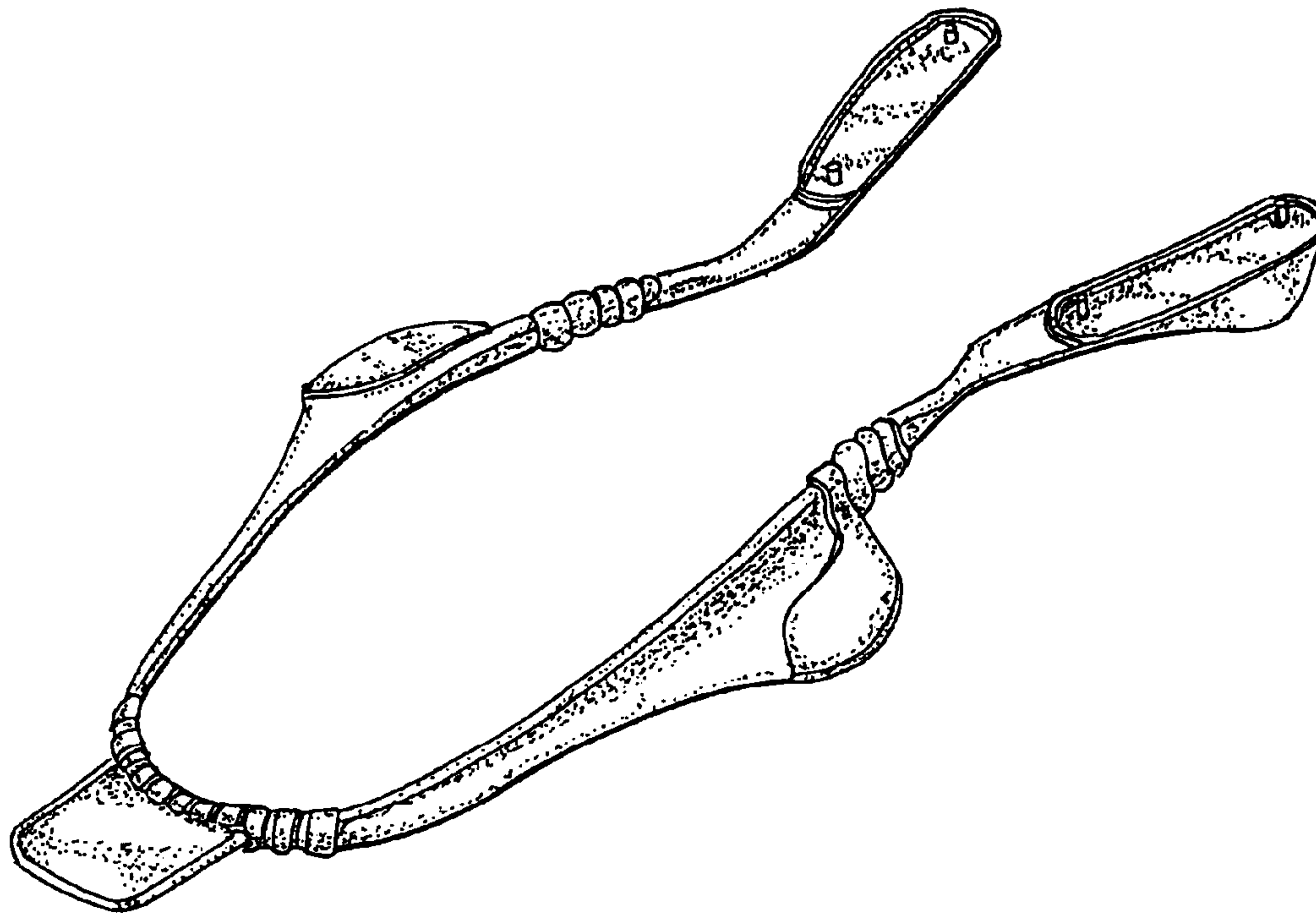
The broken line drawings of a mouthguard are for illustrative purposes only and form no part of the claimed design.

1 Claim, 3 Drawing Sheets

(56) **References Cited**

U.S. PATENT DOCUMENTS

- 2,541,435 A * 2/1951 Nock D24/153
- 3,377,705 A * 4/1968 Tofflemire 433/155
- D272,561 S * 2/1984 Pinto et al. D24/155
- D273,326 S * 4/1984 Peterson et al. D24/140
- D373,421 S * 9/1996 Brown D24/180
- D387,165 S * 12/1997 Chikami D24/180



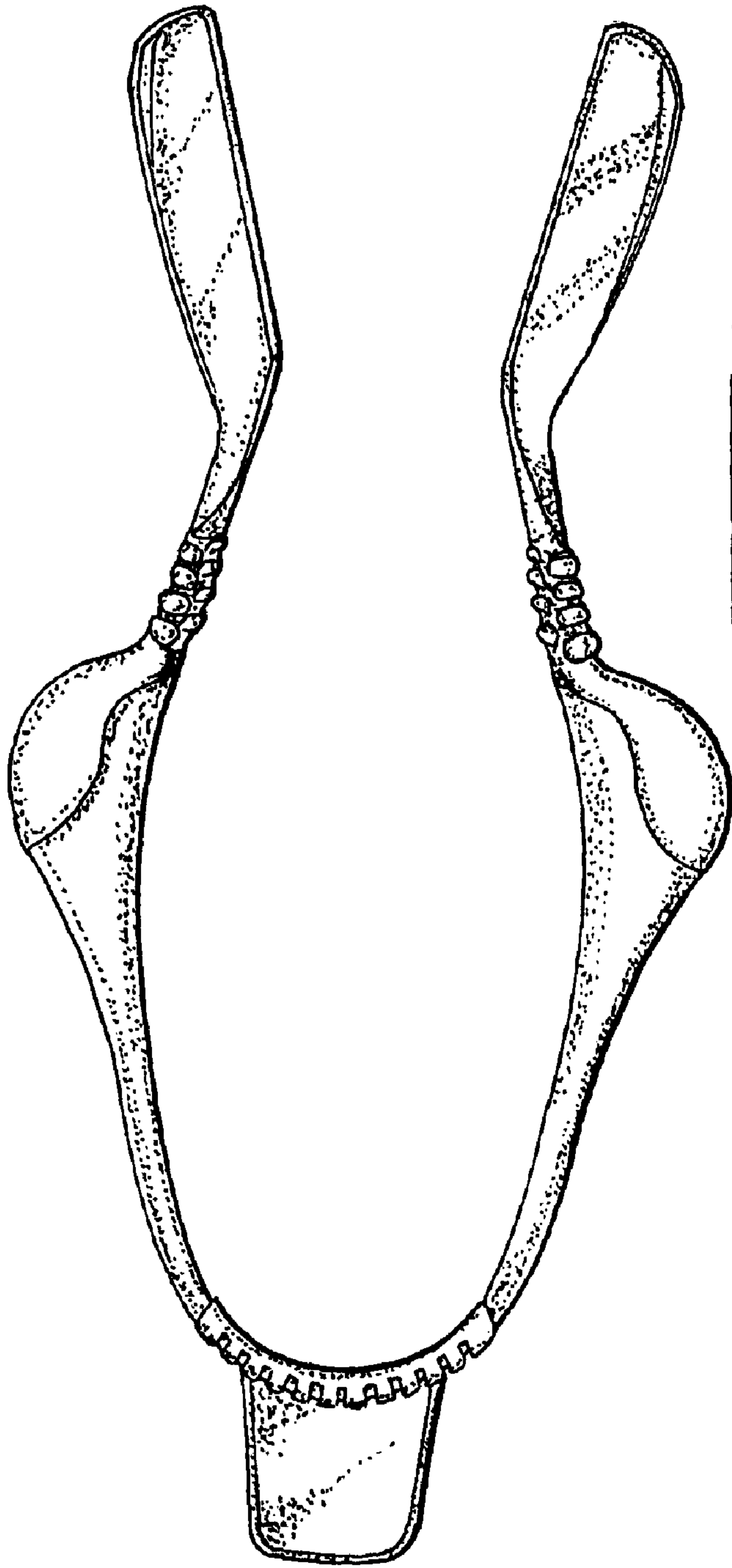


Fig. 1.

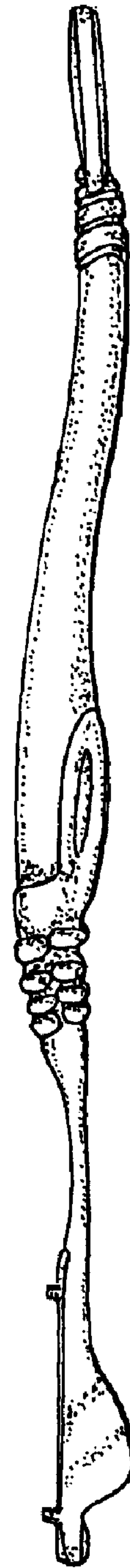


Fig. 2.

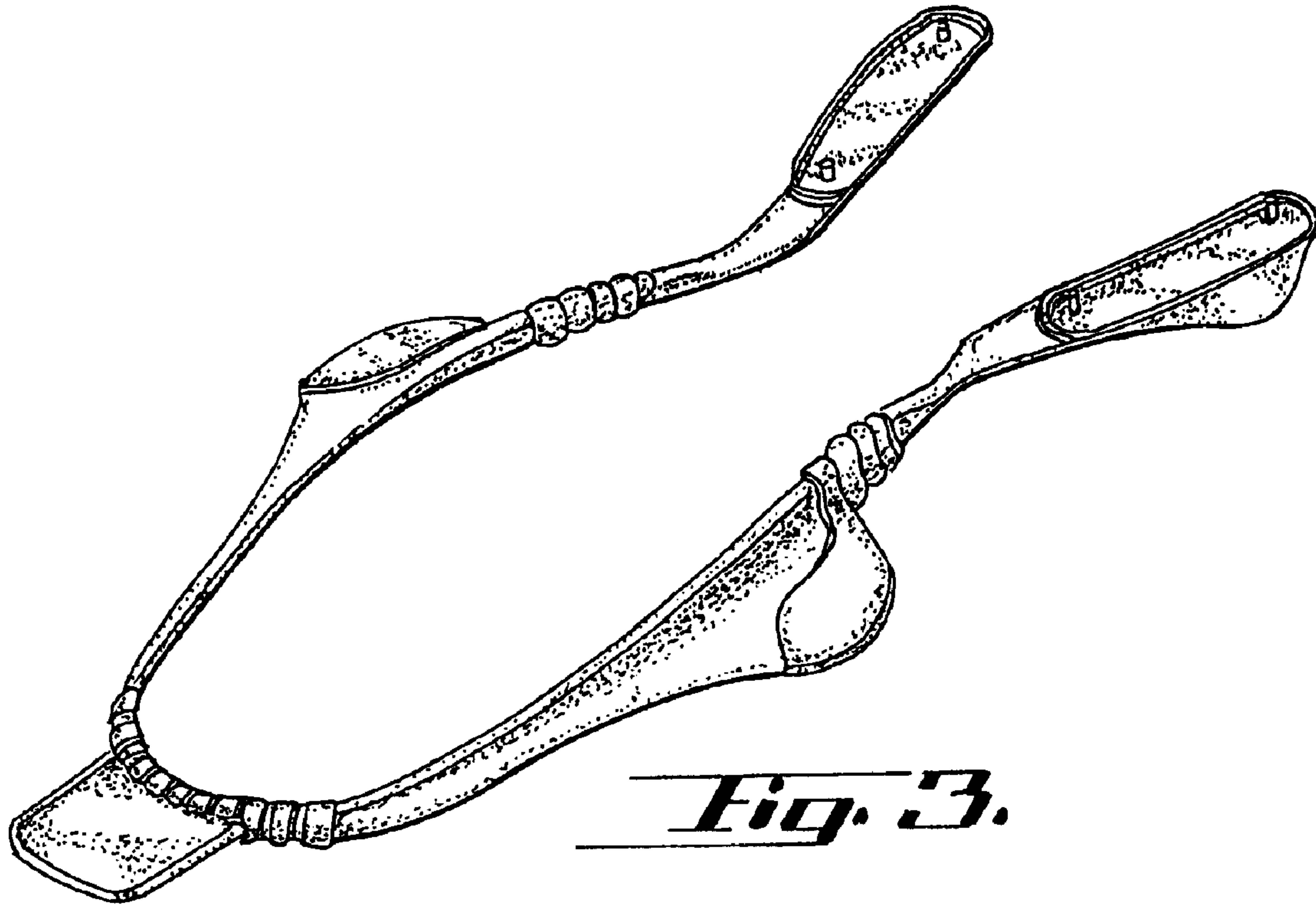


Fig. 3.




Fig. 4.




Fig. 5.

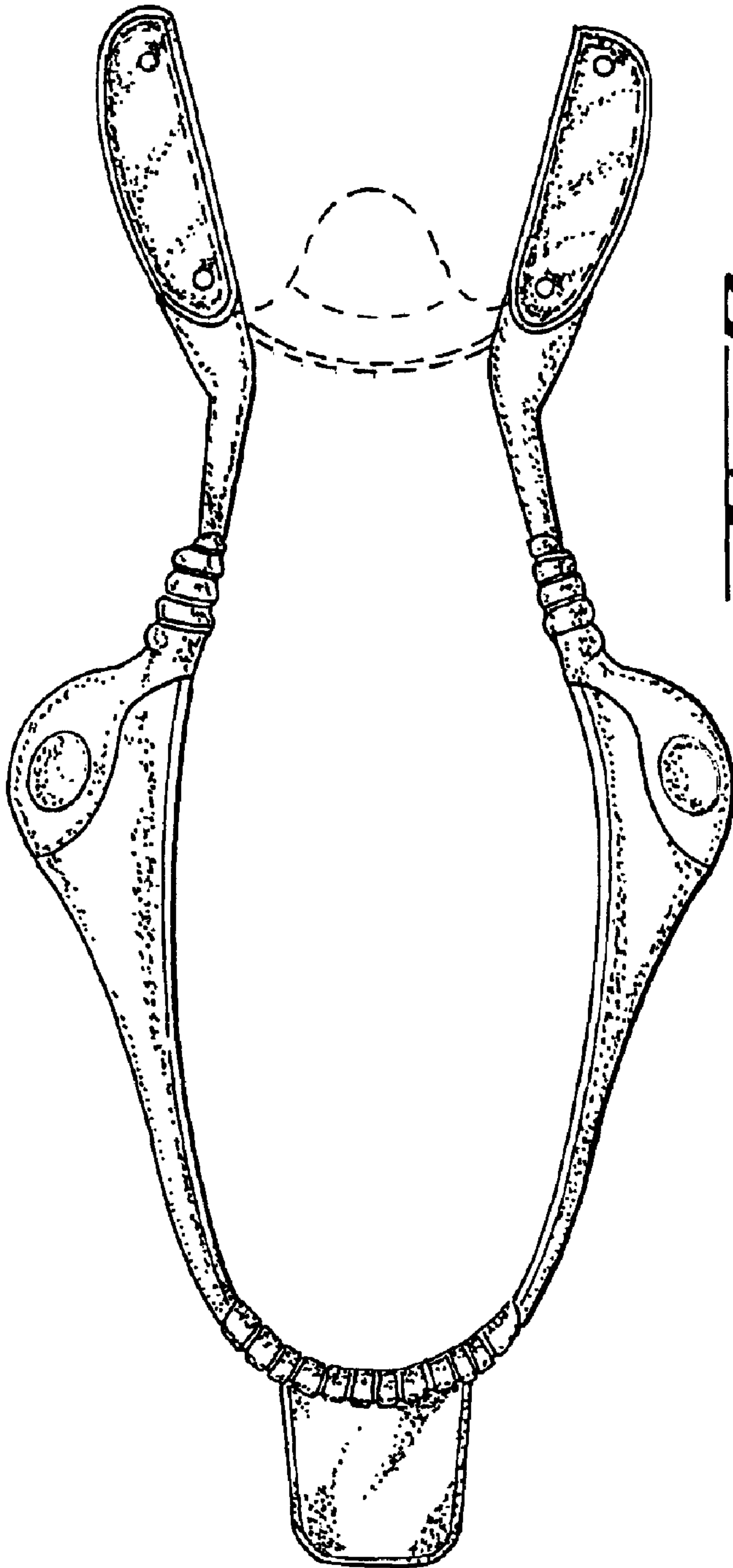


Fig. 6.

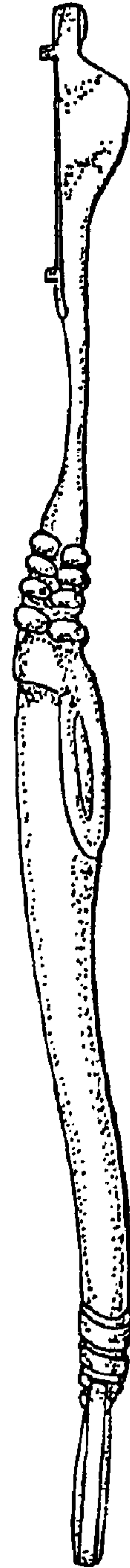


Fig. 7.

UNITED STATES PATENT AND TRADEMARK OFFICE
CERTIFICATE OF CORRECTION

PATENT NO. : Des. 502,995 S
DATED : March 15, 2005
INVENTOR(S) : William Cook and Mark Herman

Page 1 of 1

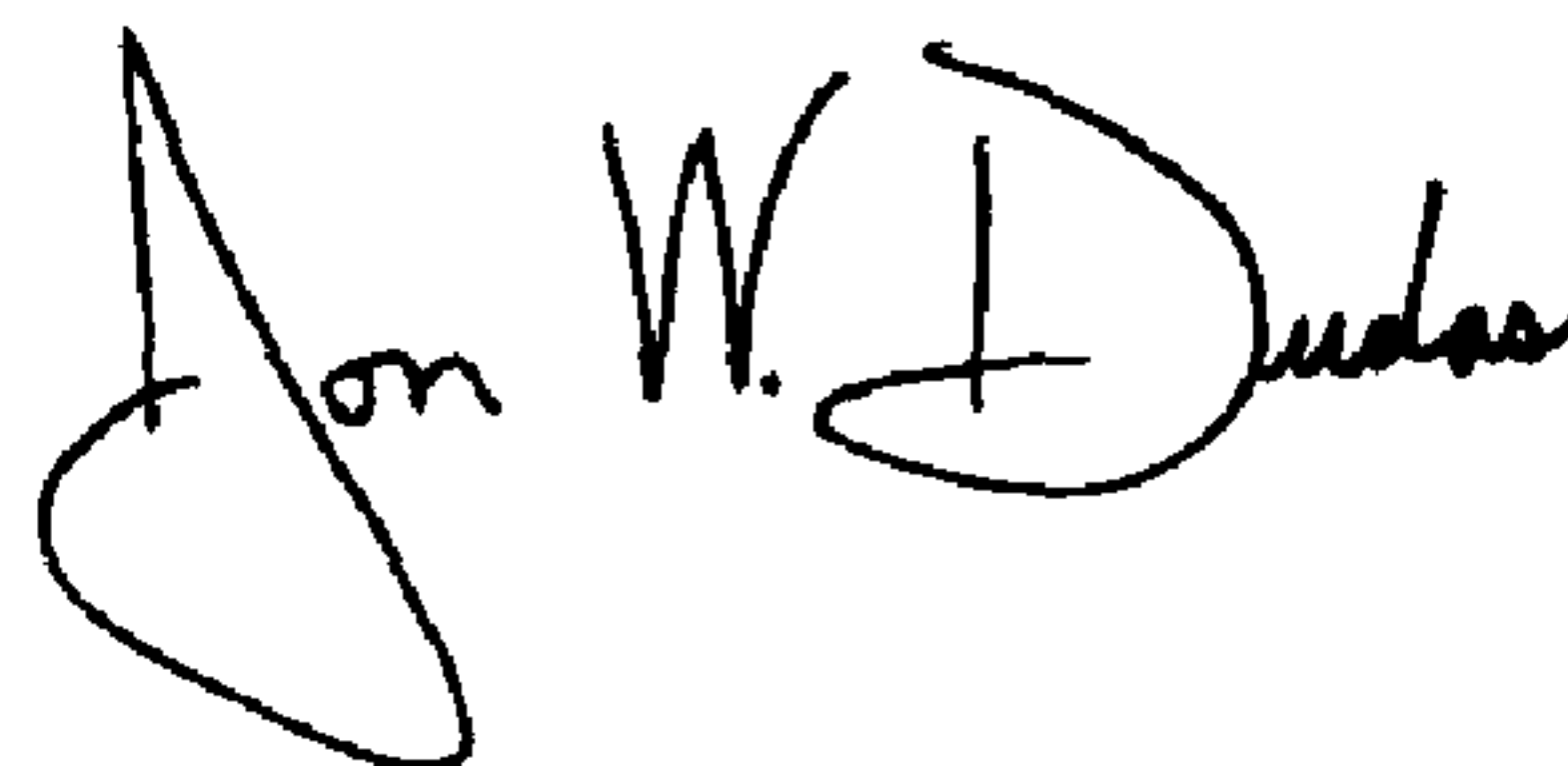
It is certified that error appears in the above-identified patent and that said Letters Patent is hereby corrected as shown below:

Title page.

Item [73], Assignee, delete "Assignee: **William Cook**, Lakeville, MN".

Signed and Sealed this

Seventeenth Day of May, 2005

A handwritten signature in black ink that reads "Jon W. Dudas". The signature is written in a cursive style with a large, looped initial "J".

JON W. DUDAS

Director of the United States Patent and Trademark Office