

US00D501073S

(12) **United States Design Patent**
Gebhardt

(10) **Patent No.:** **US D501,073 S**

(45) **Date of Patent:** **** Jan. 25, 2005**

(54) **BOOT UPPER**

D489,516 S * 5/2004 Gebhardt D2/898
D490,218 S * 5/2004 Gebhardt D2/898

(76) **Inventor:** **Joseph Gebhardt**, 3006 Lafayette,
Trenton, MI (US) 48183

* cited by examiner

(**) **Term:** **14 Years**

Primary Examiner—Dominic Simone

(74) *Attorney, Agent, or Firm*—Marshall & Melhorn, LLC

(21) **Appl. No.:** **29/187,272**

(57) **CLAIM**

(22) **Filed:** **Jul. 30, 2003**

The ornamental design for a boot upper, as shown and described.

(51) **LOC (7) Cl.** **02-99**

(52) **U.S. Cl.** **D2/970**

(58) **Field of Search** D2/897-899, 910-912,
D2/970; 36/4, 83

DESCRIPTION

FIG. 1 is a perspective view of the ornamental design for a boot upper described and shown herein.

FIG. 2 is a left side elevational view thereof.

FIG. 3 is a right side elevational view thereof.

FIG. 4 is a front elevational view thereof.

FIG. 5 is a rear elevational view thereof; and,

FIG. 6. is a top view thereof.

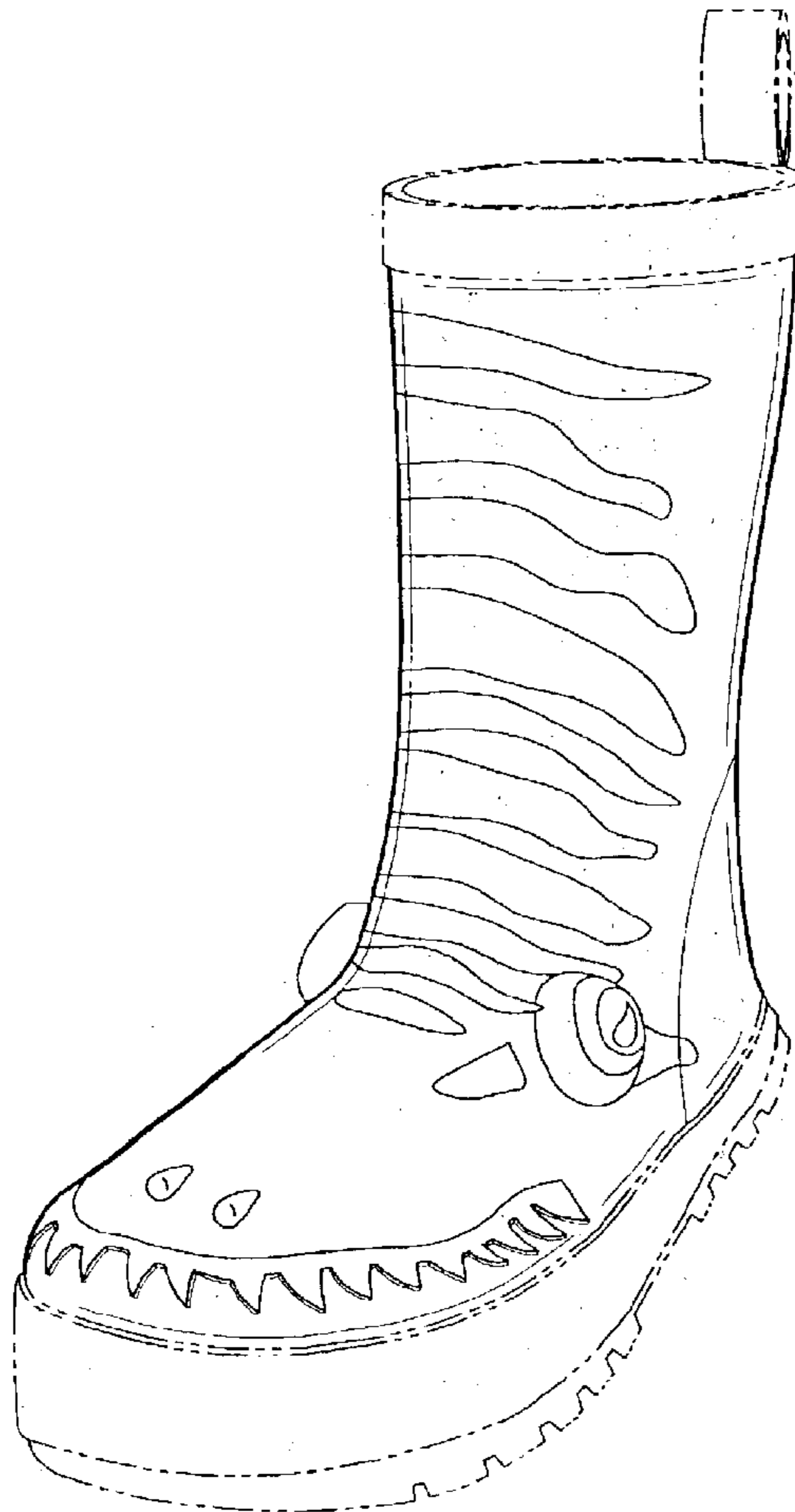
The surfaces of the articles not shown in the drawing, and the portions of articles shown in phantom lines, form no part of the claimed design.

(56) **References Cited**

U.S. PATENT DOCUMENTS

D181,761 S	*	12/1957	Thielen	D2/899
D282,310 S	*	1/1986	Valori	D2/899
D357,793 S	*	5/1995	Loader	D2/899
D422,778 S	*	4/2000	Yang	D2/899
D429,872 S	*	8/2000	Yang	D2/899
D447,319 S	*	9/2001	Yang	D2/899
D471,701 S	*	3/2003	Moehring et al.	D2/970
D479,386 S	*	9/2003	Gebhardt	D2/898

1 Claim, 6 Drawing Sheets



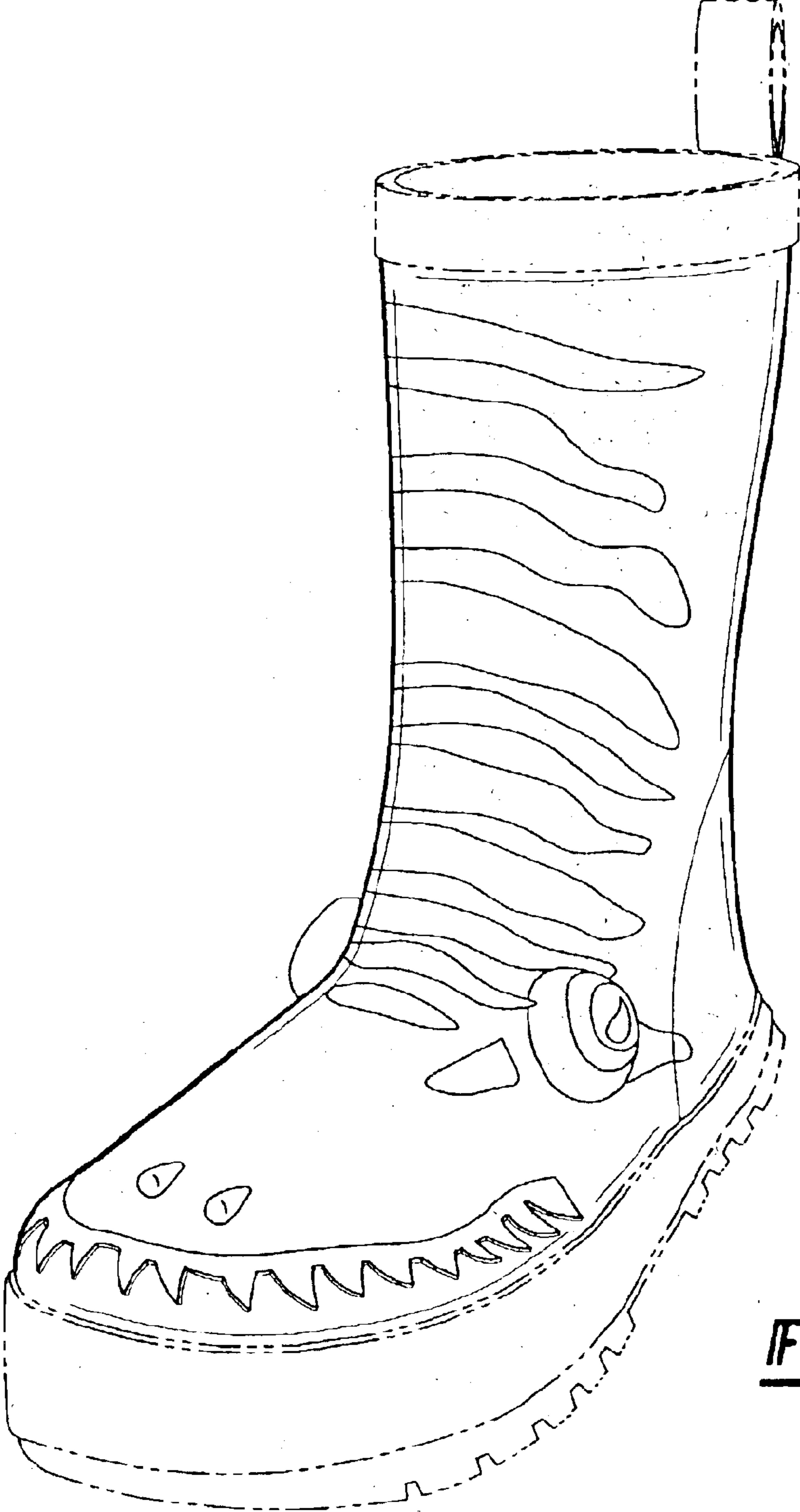


Fig-1



Fig-2



Fig-3

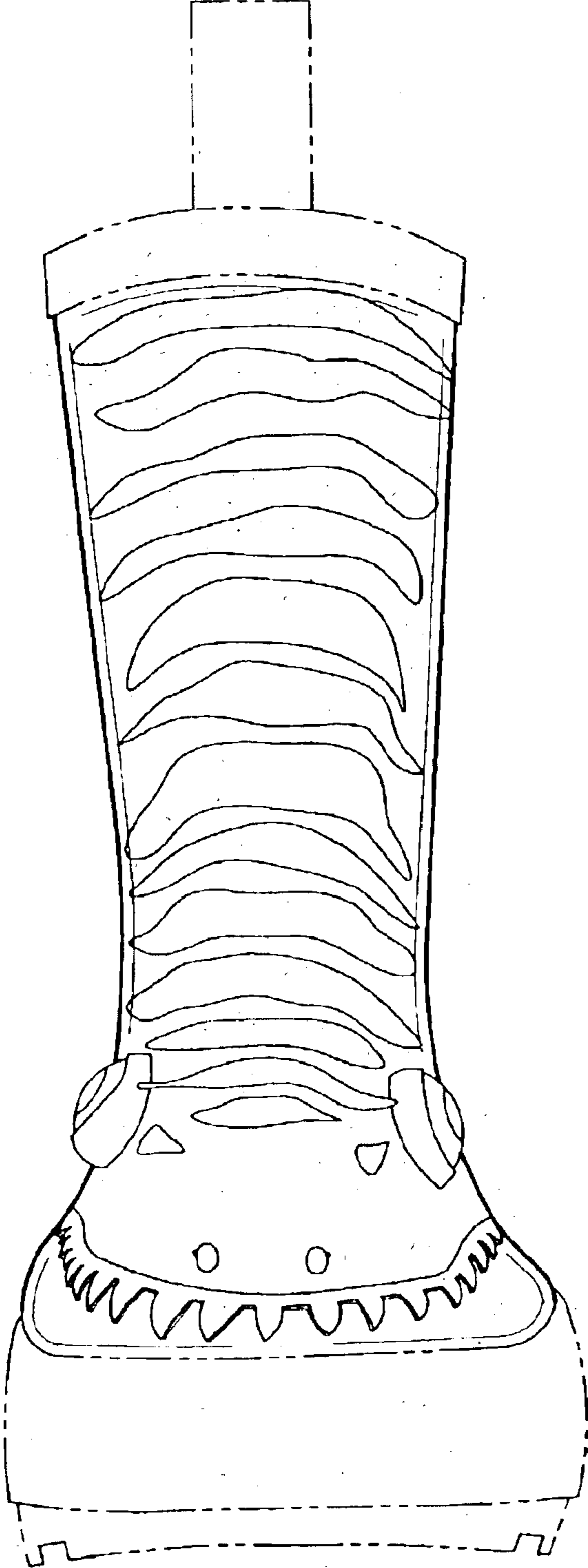


Fig-4

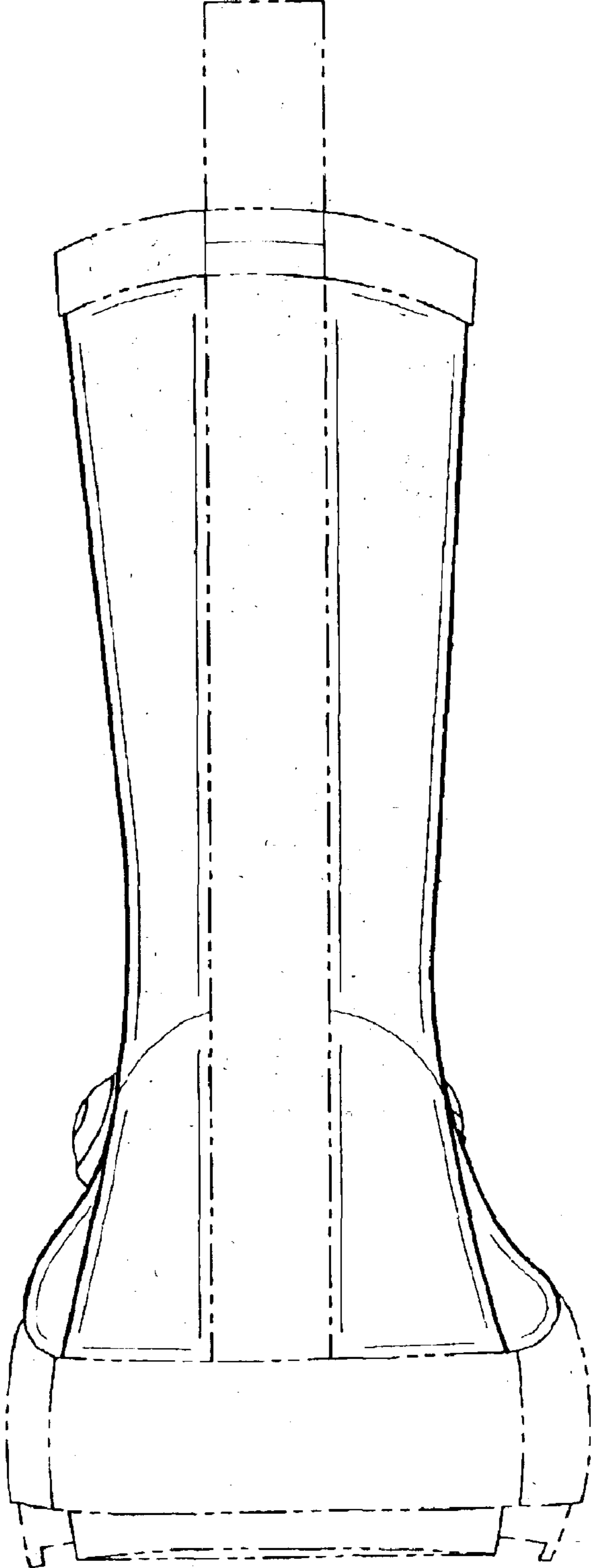


Fig-5

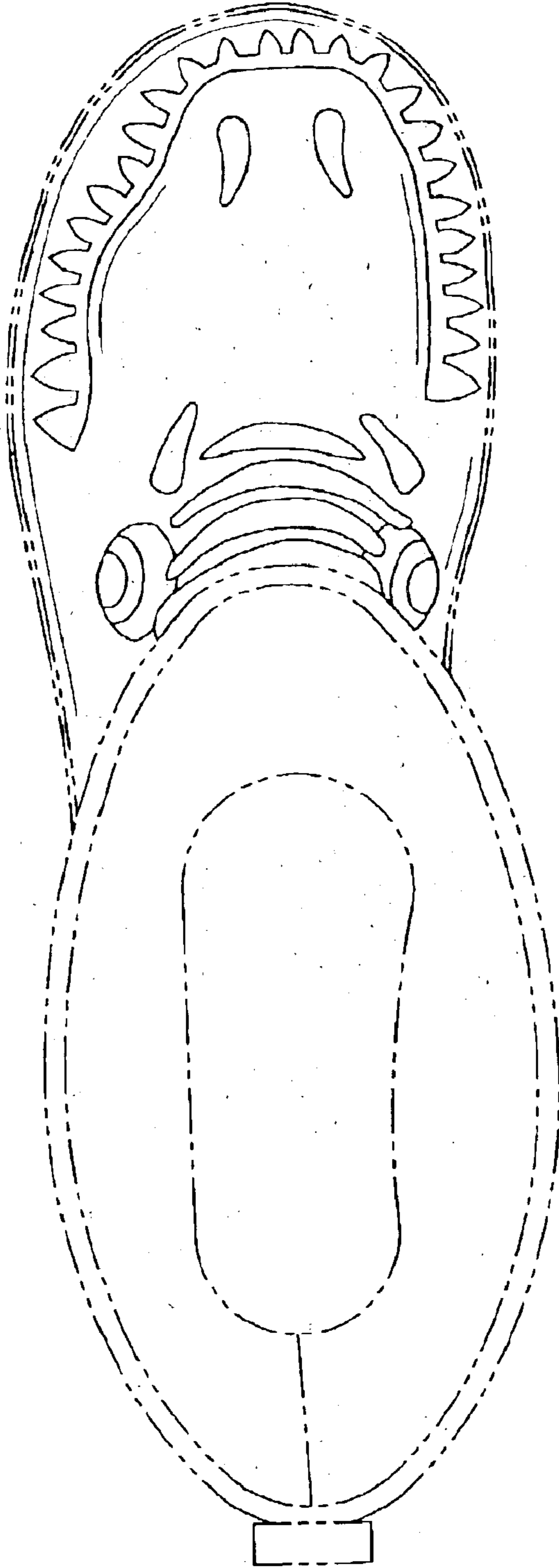


Fig-6