

US00D496136S1

(12) **United States Design Patent**  
**Byrne**

(10) **Patent No.:** **US D496,136 S**

(45) **Date of Patent:** **\*\* Sep. 14, 2004**

(54) **DOG CHEW TOY**

(76) **Inventor:** **Charles A. Byrne**, P.O. Box 1645,  
Mammoth Lakes, CA (US) 93546

(\*\*) **Term:** **14 Years**

(21) **Appl. No.:** **29/179,937**

(22) **Filed:** **Apr. 15, 2003**

(51) **LOC (7) Cl.** ..... **30-99**

(52) **U.S. Cl.** ..... **D30/160; D12/503**

(58) **Field of Search** ..... **D12/501, 503;**  
**473/576; 472/118, 122; 446/46; D21/824-825,**  
**444**

(56) **References Cited**

**U.S. PATENT DOCUMENTS**

- D46,772 S \* 12/1914 Kessler ..... D12/503
- D50,881 S \* 6/1917 Vargyas ..... D12/503
- D54,063 S \* 11/1919 Christy ..... D12/503

- D270,672 S \* 9/1983 Zelinger ..... D30/130
- D323,411 S \* 1/1992 Oathout ..... D30/130
- D466,655 S \* 12/2002 Zelinger ..... D30/129
- D475,504 S \* 6/2003 Hodgdon ..... D1/130
- D488,122 S \* 4/2004 Palo et al. .... D12/503

\* cited by examiner

*Primary Examiner*—Cathy Anne MacCormac

(74) *Attorney, Agent, or Firm*—Kelly Lowry & Kelley, LLP

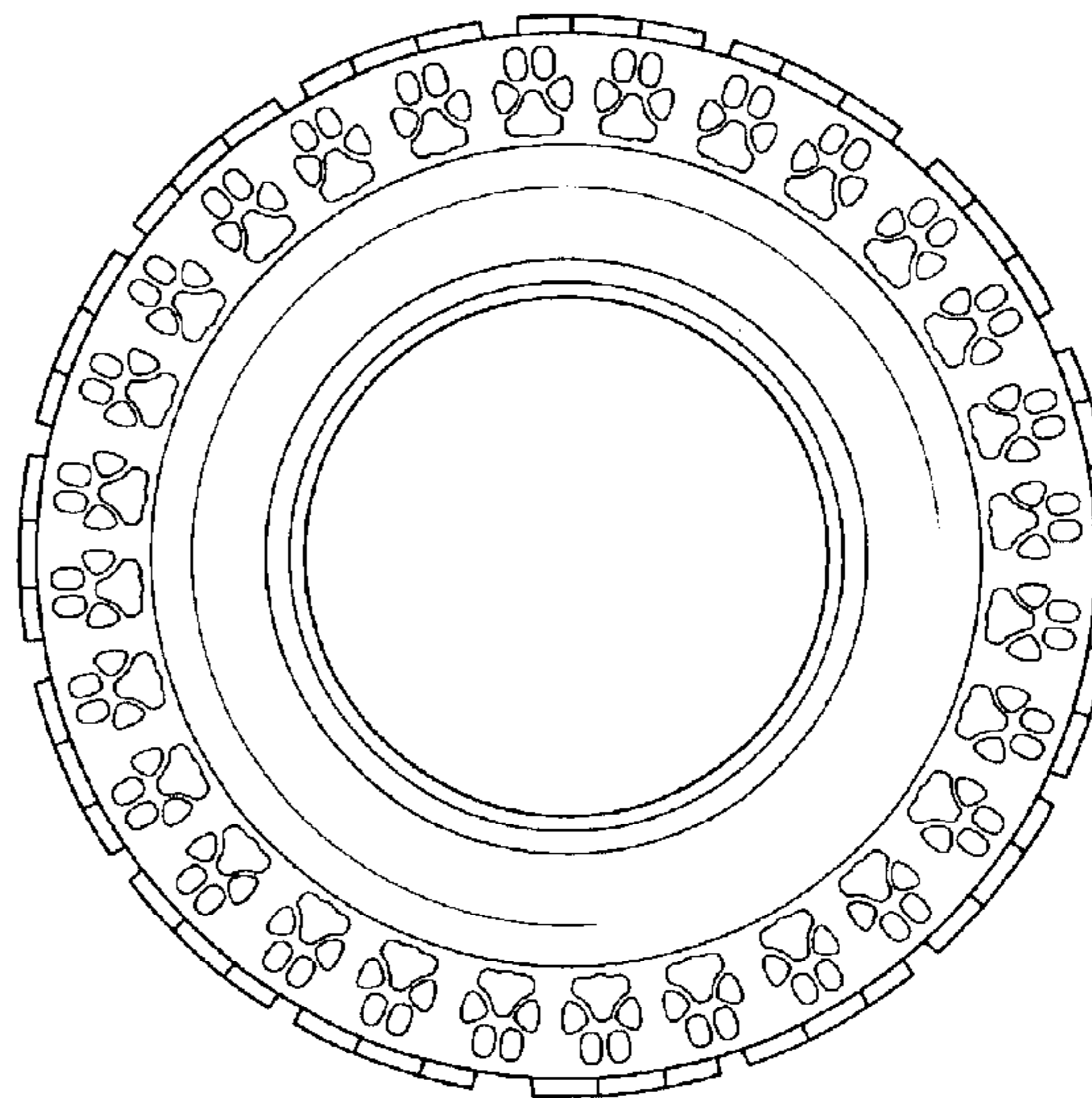
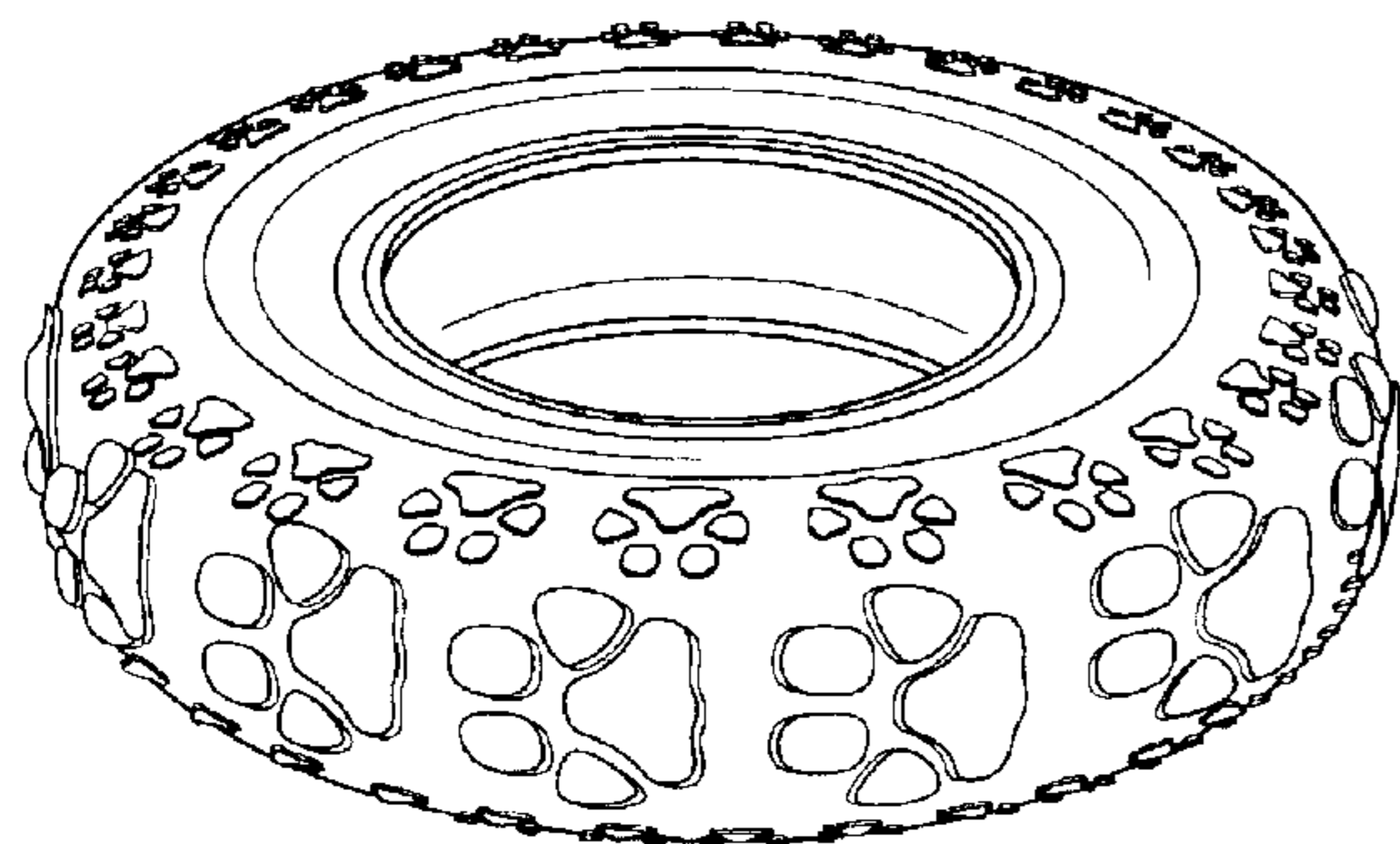
(57) **CLAIM**

The ornamental design for a dog chew toy, as shown.

**DESCRIPTION**

FIG. 1 is a top and side perspective view of the dog chew toy embodying my new design;  
FIG. 2 is a side elevational view thereof; and,  
FIG. 3 is a top plan view thereof, the bottom plan view being a mirror image.

**1 Claim, 1 Drawing Sheet**



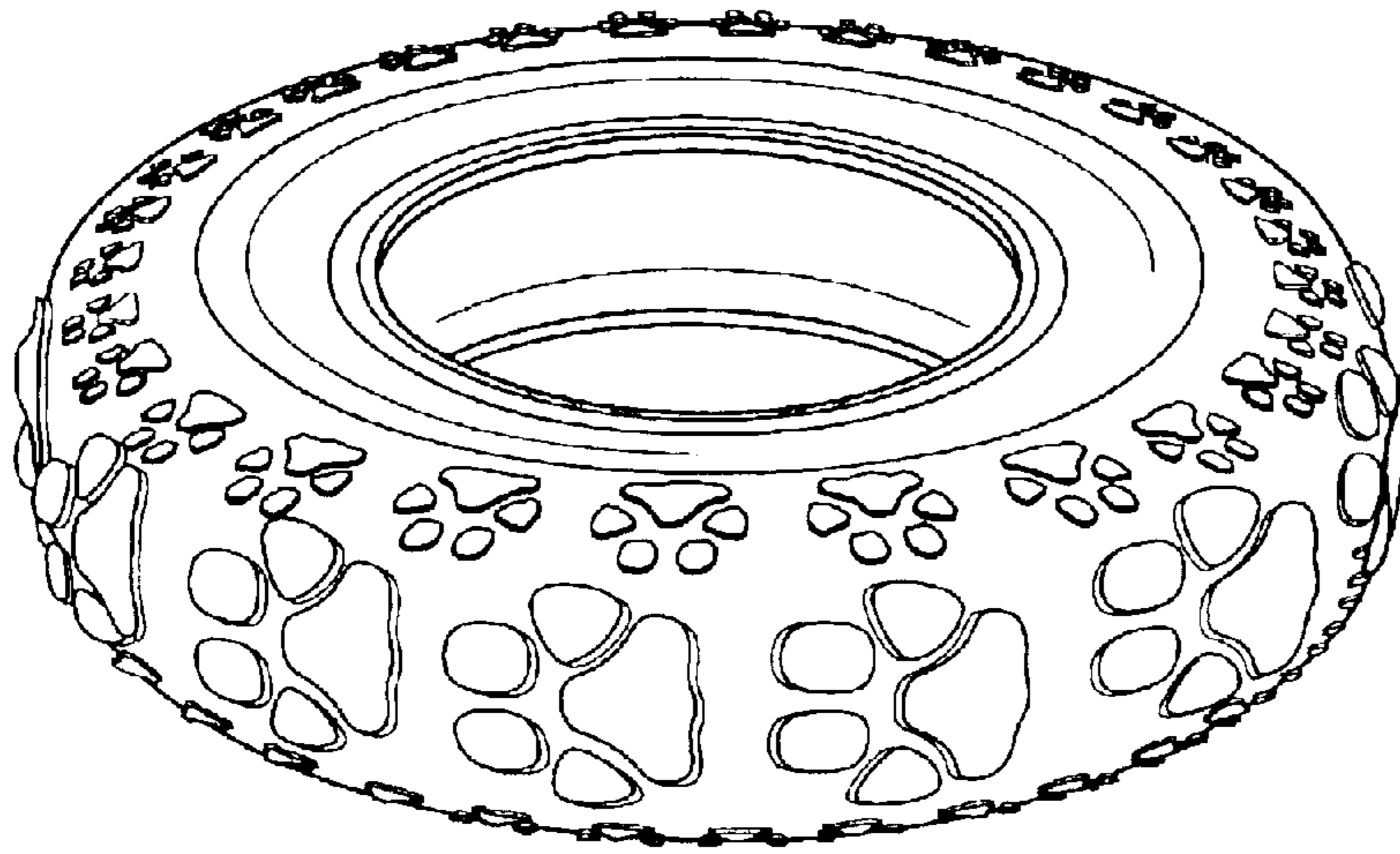


FIG. 1

FIG. 2





FIG. 3