

US00D495687S1

(12) **United States Design Patent** (10) **Patent No.:** **US D495,687 S**
Arbisi (45) **Date of Patent:** **** Sep. 7, 2004**

(54) **KEY BUTTON ARRANGEMENT FOR A HANDSET**

(75) Inventor: **Thomas Arbisi**, Newbury Park, CA (US)

(73) Assignee: **Nokia Corporation**, Espoo (FI)

(**) Term: **14 Years**

(21) Appl. No.: **29/198,680**

(22) Filed: **Feb. 3, 2004**

Related U.S. Application Data

(62) Division of application No. 29/176,068, filed on Feb. 19, 2003.

(51) **LOC (7) Cl.** **14-03**

(52) **U.S. Cl.** **D14/247**

(58) **Field of Search** D14/137, 192, D14/138, 218, 147-148, 247-248, 144, 401, 341-347, 191; 379/433.01-433.13, 419, 434, 428.01-428.04, 420.01-420.04, 440; D10/65, 78; 455/550.1-90.3; D21/517, 329, 331; D13/168; D18/2, 7; 345/168, 169

(56) **References Cited**

U.S. PATENT DOCUMENTS

- D348,666 S * 7/1994 Taylor et al. D14/138
- D362,249 S * 9/1995 Burstedt et al. D14/138
- D388,784 S 1/1998 Phillips et al.
- D394,433 S 5/1998 Lindeman et al.
- D407,399 S 3/1999 Frye et al.
- D409,204 S 5/1999 Vuolteenaho
- D409,600 S 5/1999 Yang et al.
- D420,677 S * 2/2000 Kolinen D14/247
- D421,020 S * 2/2000 Curtis D14/247
- D424,571 S 5/2000 Finkbeiner
- D425,904 S 5/2000 Frye et al.
- D439,573 S 3/2001 DeLeon
- D440,561 S 4/2001 Kolinen
- D441,357 S * 5/2001 Kolinen D14/247
- D448,021 S 9/2001 Arbisi et al.
- D448,367 S 9/2001 Johansson

- D450,690 S 11/2001 Higashi et al.
- D453,150 S 1/2002 Murray
- D455,134 S 4/2002 Kolinen
- D455,421 S 4/2002 Lee
- D455,737 S 4/2002 Salmi et al.
- D456,391 S 4/2002 Kolinen
- D457,878 S * 5/2002 Higashi D14/247
- D459,324 S 6/2002 Ahlgren
- D459,332 S * 6/2002 Peiker D14/147
- D459,344 S 6/2002 Vuolteenaho
- D465,466 S * 11/2002 Hyun D14/138
- D466,096 S * 11/2002 Takada D14/138
- D468,304 S 1/2003 Ruohonen
- D469,757 S 2/2003 Majanen
- D469,758 S 2/2003 Langford
- D470,134 S * 2/2003 Majanen D14/247
- D471,901 S 3/2003 Dalby et al.
- D471,903 S 3/2003 Burns et al.
- D475,034 S * 5/2003 Arbisi et al. D14/138

(List continued on next page.)

FOREIGN PATENT DOCUMENTS

- FI 21913 5/2001
- FI 21973 6/2001
- FI 21974 6/2001
- FI 21975 6/2001
- FI 22898 10/2002
- FI 22899 10/2002
- WO WO-DM/060 034 6/2002
- WO WO DM/062 301 1/2003

Primary Examiner—Jeffrey Asch

(74) *Attorney, Agent, or Firm*—Banner & Witcoff, Ltd.

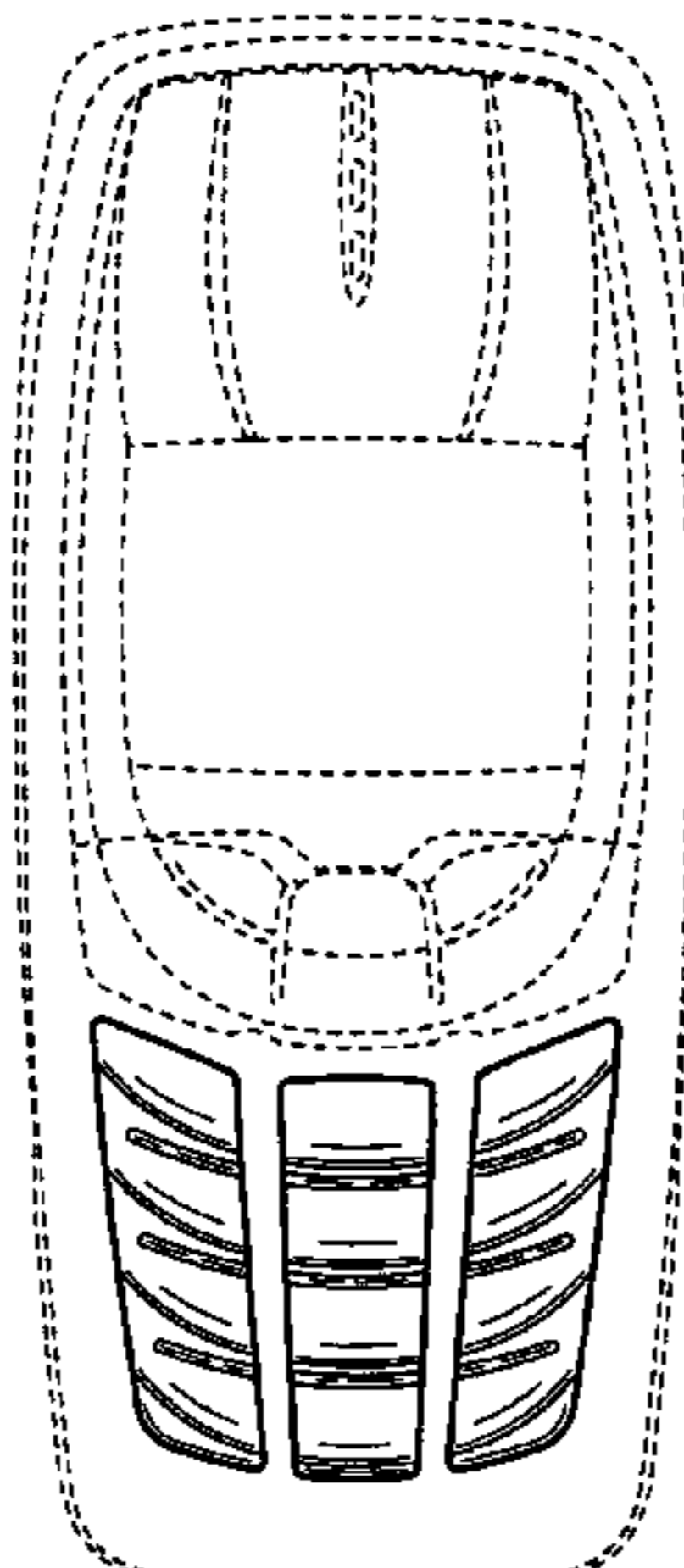
(57) **CLAIM**

The ornamental design for a key button arrangement for a handset, as shown and described.

DESCRIPTION

FIG. 1 is a front view of a key button arrangement for a handset showing my new design; FIG. 2 is a perspective front view thereof; and, FIG. 3 is a right side view thereof. The uneven broken line showing of the remainder handset is for illustrative purposes only and forms no part of the claimed design.

1 Claim, 2 Drawing Sheets



US D495,687 S

Page 2

U.S. PATENT DOCUMENTS

D475,042 S	5/2003	Lehtonen	
D475,999 S	6/2003	Pottie et al.	
D476,320 S	6/2003	Arbisi et al.	
D476,647 S	7/2003	Lehtonen	
D476,648 S	7/2003	Salmi	
D476,649 S	7/2003	Langford	
D476,983 S	7/2003	Salmi	
D476,984 S	* 7/2003	Salmi	D14/247
D479,514 S	* 9/2003	Chan	D14/138
D481,714 S	* 11/2003	Sinclair	D14/247
D484,475 S	* 12/2003	Sheu	D14/138
D484,865 S	1/2004	Arbisi	
D485,547 S	* 1/2004	Olson et al.	D14/218
D487,438 S	* 3/2004	Sheu	D14/138
D487,572 S	* 3/2004	Münstermann	D14/138
D488,143 S	* 4/2004	Ting et al.	D14/138
2003/0038787	A1	2/2003	Nishiyama
2003/0083021	A1	5/2003	Hsu et al.

* cited by examiner

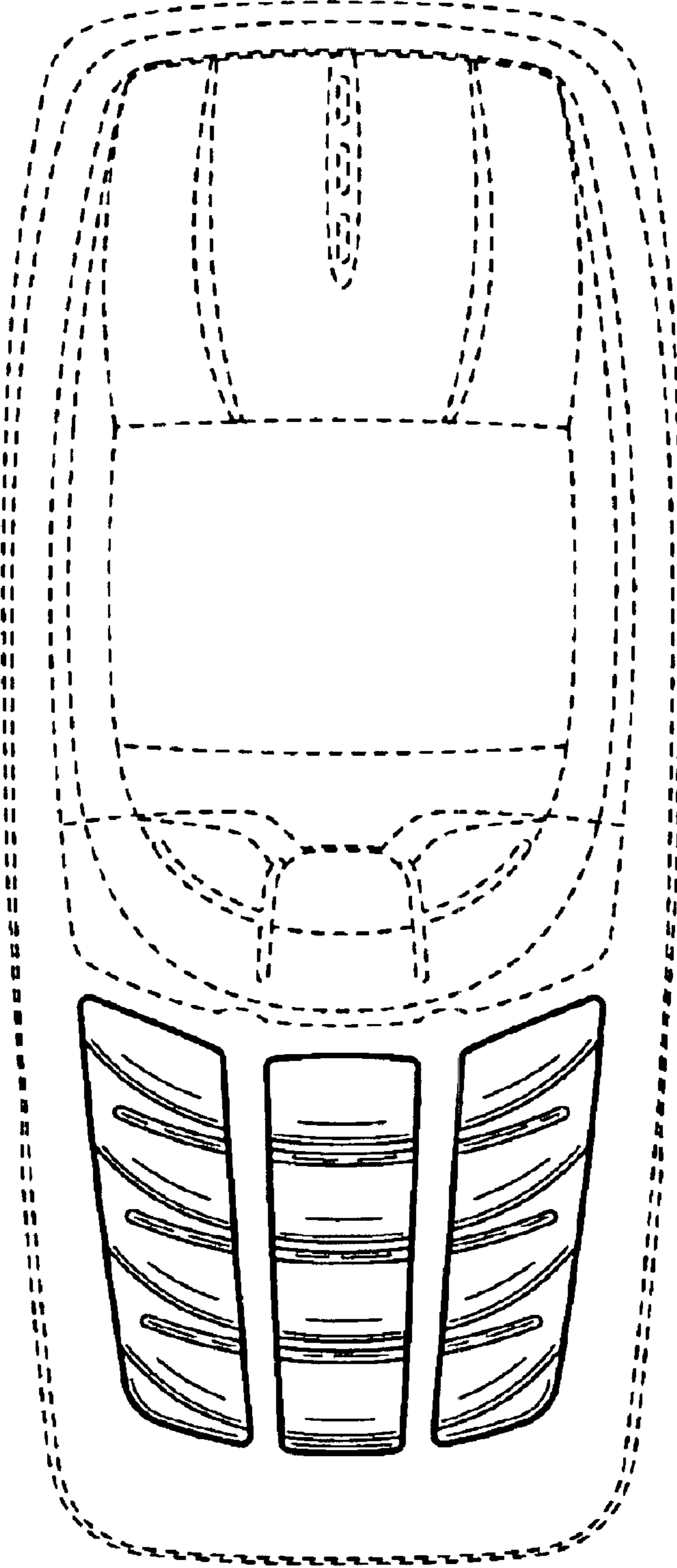


FIG. 1

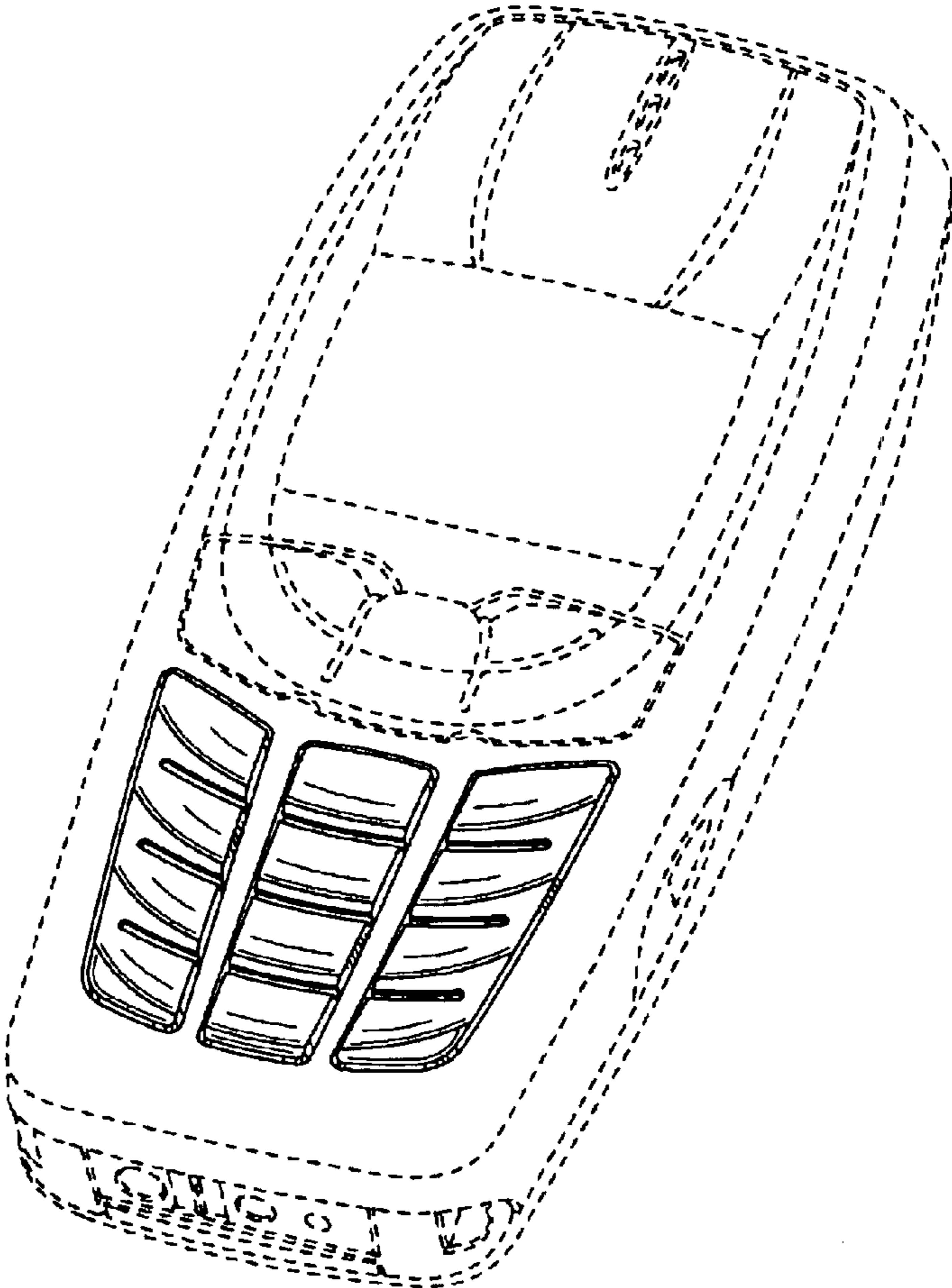


FIG. 2

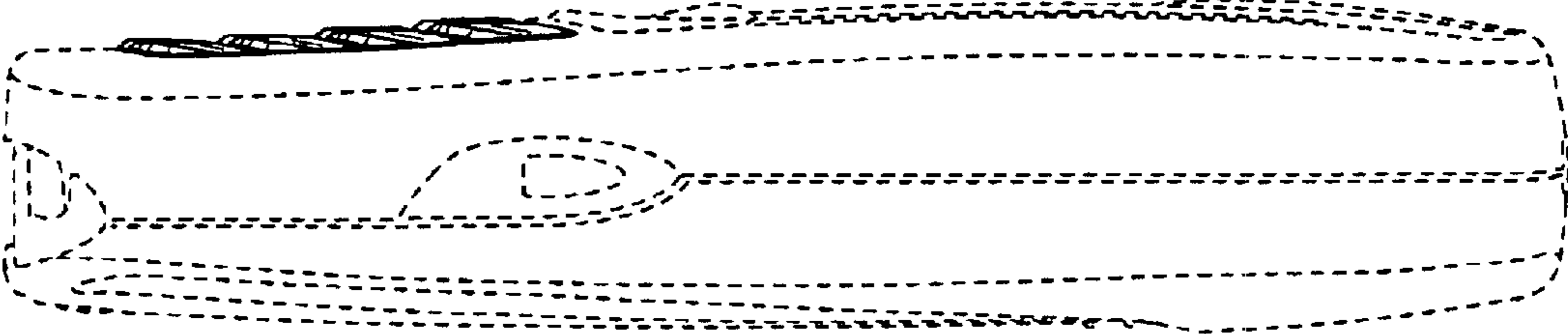


FIG. 3