

US00D495423S1

(12) **United States Design Patent**  
**Nan**

(10) **Patent No.:** **US D495,423 S**

(45) **Date of Patent:** **\*\* Aug. 31, 2004**

(54) **SPONGE MASSAGER**

(75) **Inventor:** **Simon Sui Man Nan**, Richmond Hill  
(CA)

(73) **Assignee:** **Nanma Manufacturing Co., Ltd.**,  
Hong Kong (HK)

(\*\*) **Term:** **14 Years**

(21) **Appl. No.:** **29/190,579**

(22) **Filed:** **Sep. 23, 2003**

(51) **LOC (7) Cl.** ..... **24-04**

(52) **U.S. Cl.** ..... **D24/211; D24/214**

(58) **Field of Search** ..... D24/200, 211,  
D24/214, 205, 195, 198; D1/106, 115;  
D11/81, 84, 117, 121, 125, 131, 133, 139,  
241; D19/34.3, 96, 97; D21/496; D9/329,  
515; D23/367

(56) **References Cited**

**U.S. PATENT DOCUMENTS**

D7,235 S \* 3/1874 Burns et al. .... D28/8.2  
279,812 A \* 6/1883 Richter ..... 426/104  
1,436,024 A \* 11/1922 Emery ..... 428/21

2,800,187 A \* 7/1957 Lehder ..... 169/26  
D187,879 S \* 5/1960 Burnbaum ..... D11/121  
D210,922 S \* 4/1968 Tavel ..... D24/214  
D292,556 S \* 11/1987 Daugherty ..... D9/329  
D338,263 S \* 8/1993 Davies ..... D23/367  
D426,311 S \* 6/2000 Horowitz et al. .... D24/215  
6,105,196 A \* 8/2000 Chang ..... 15/209.1  
D442,031 S \* 5/2001 Perez ..... D7/628  
D454,959 S \* 3/2002 Harris et al. .... D24/215  
D485,910 S \* 1/2004 Chan ..... D24/215

\* cited by examiner

*Primary Examiner*—Stella Reid

(57) **CLAIM**

The ornamental design for a sponge massager, as shown and described.

**DESCRIPTION**

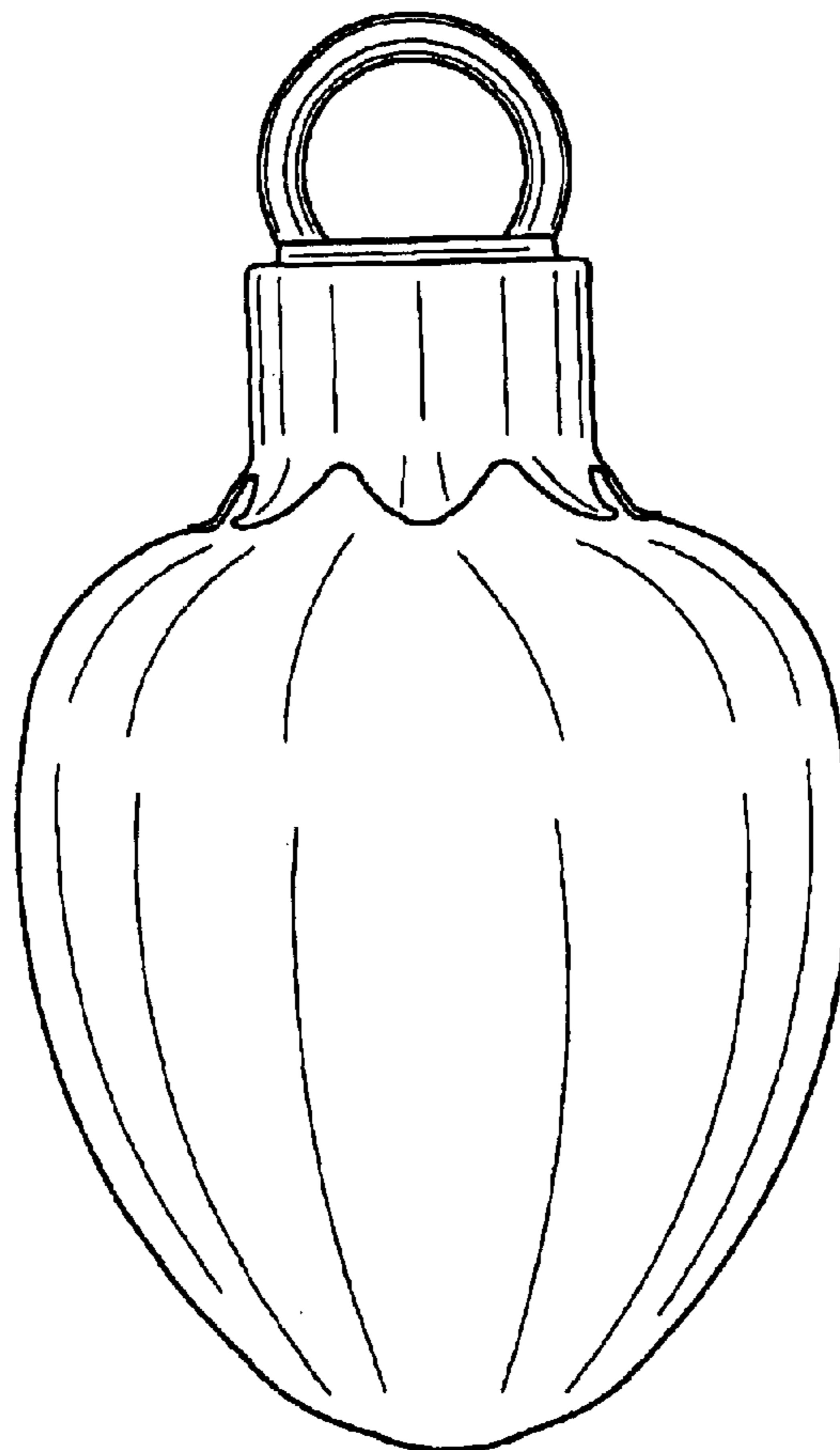
FIG. 1 is a side view of a sponge massager, showing my new design.

FIG. 2 is a side view thereof, rotated 90° from that shown in FIG. 1.

FIG. 3 is a top plan view thereof; and,

FIG. 4 is a bottom plan view thereof.

**1 Claim, 1 Drawing Sheet**



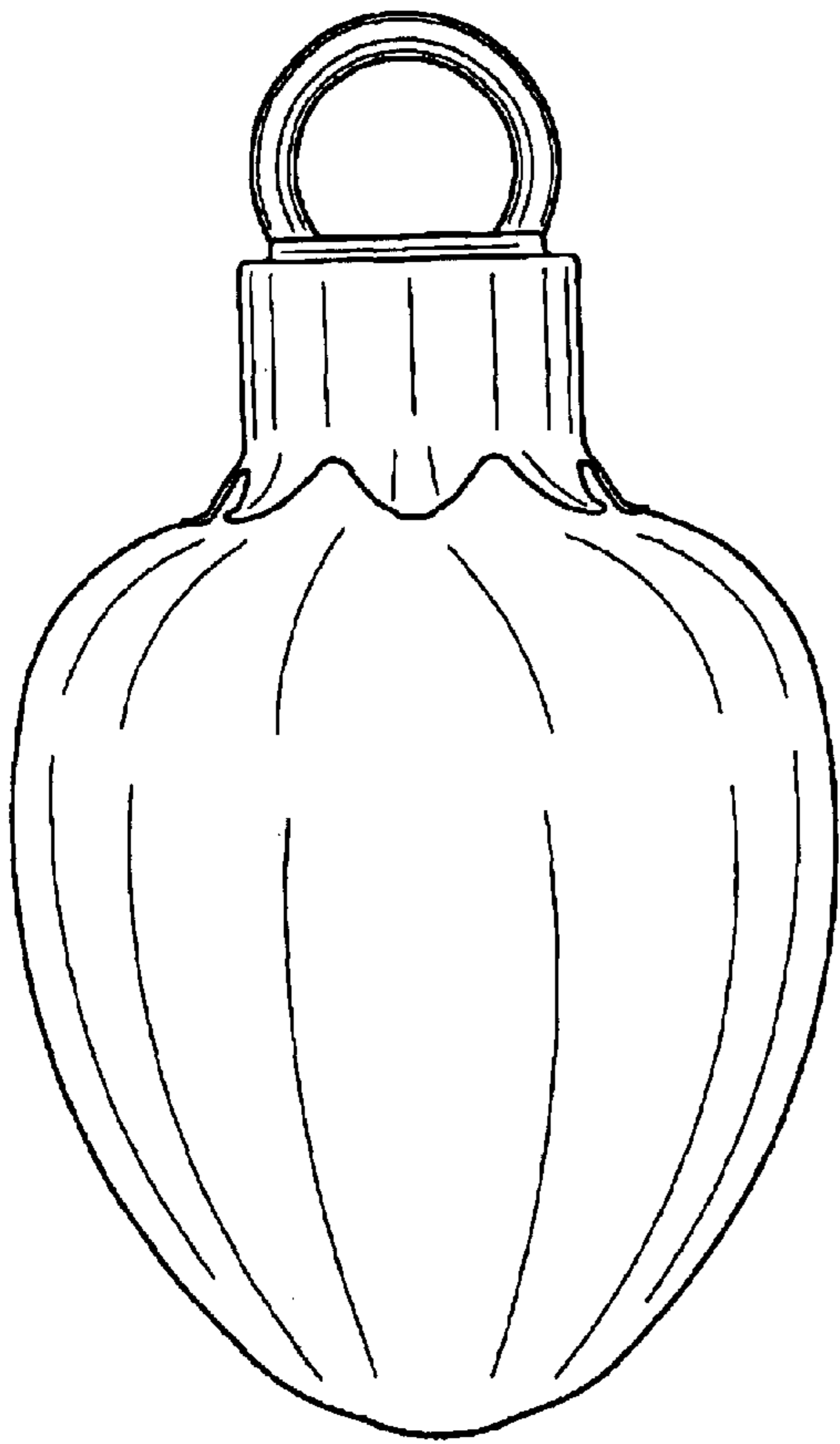


FIG. 1

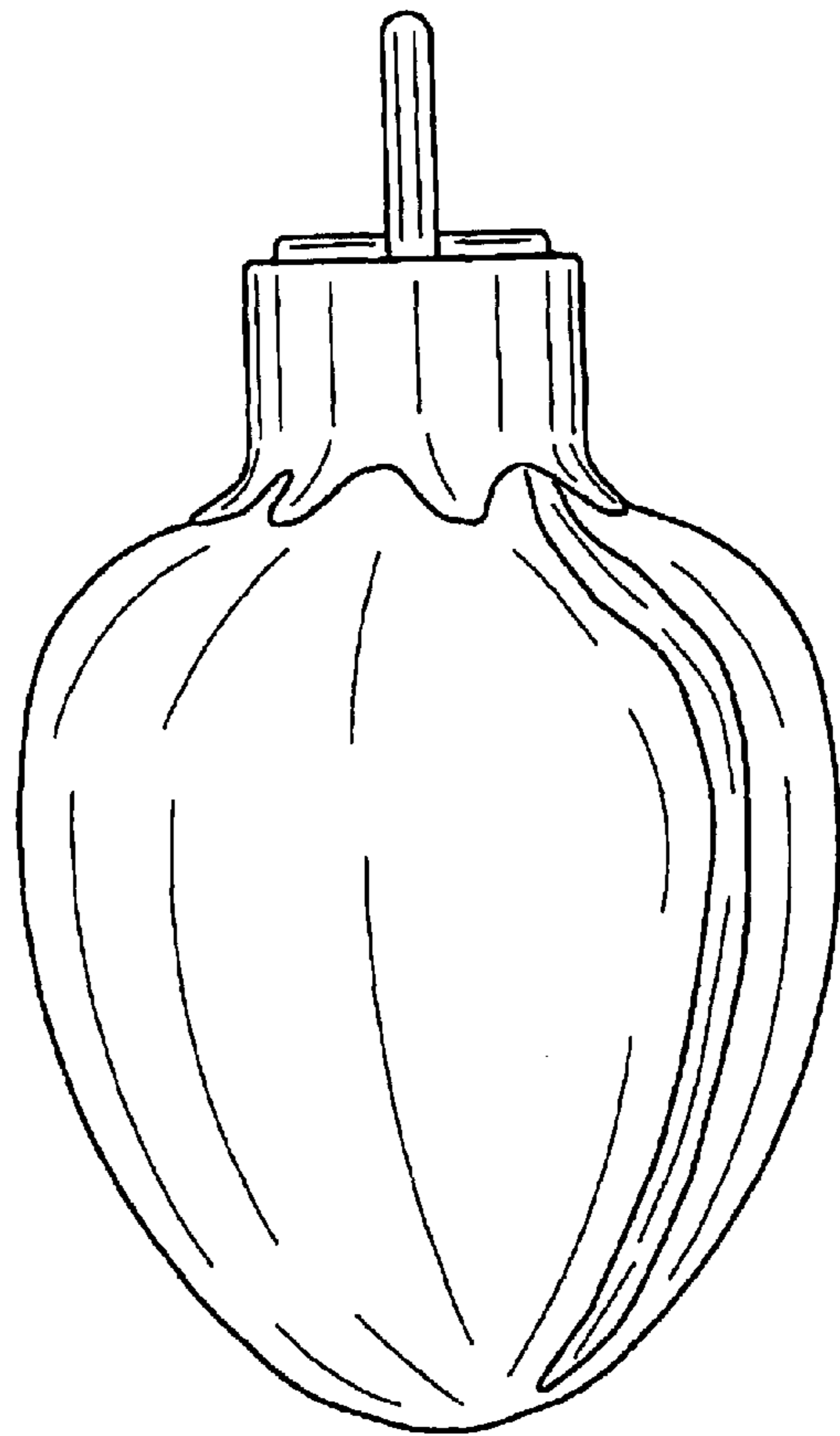


FIG. 2

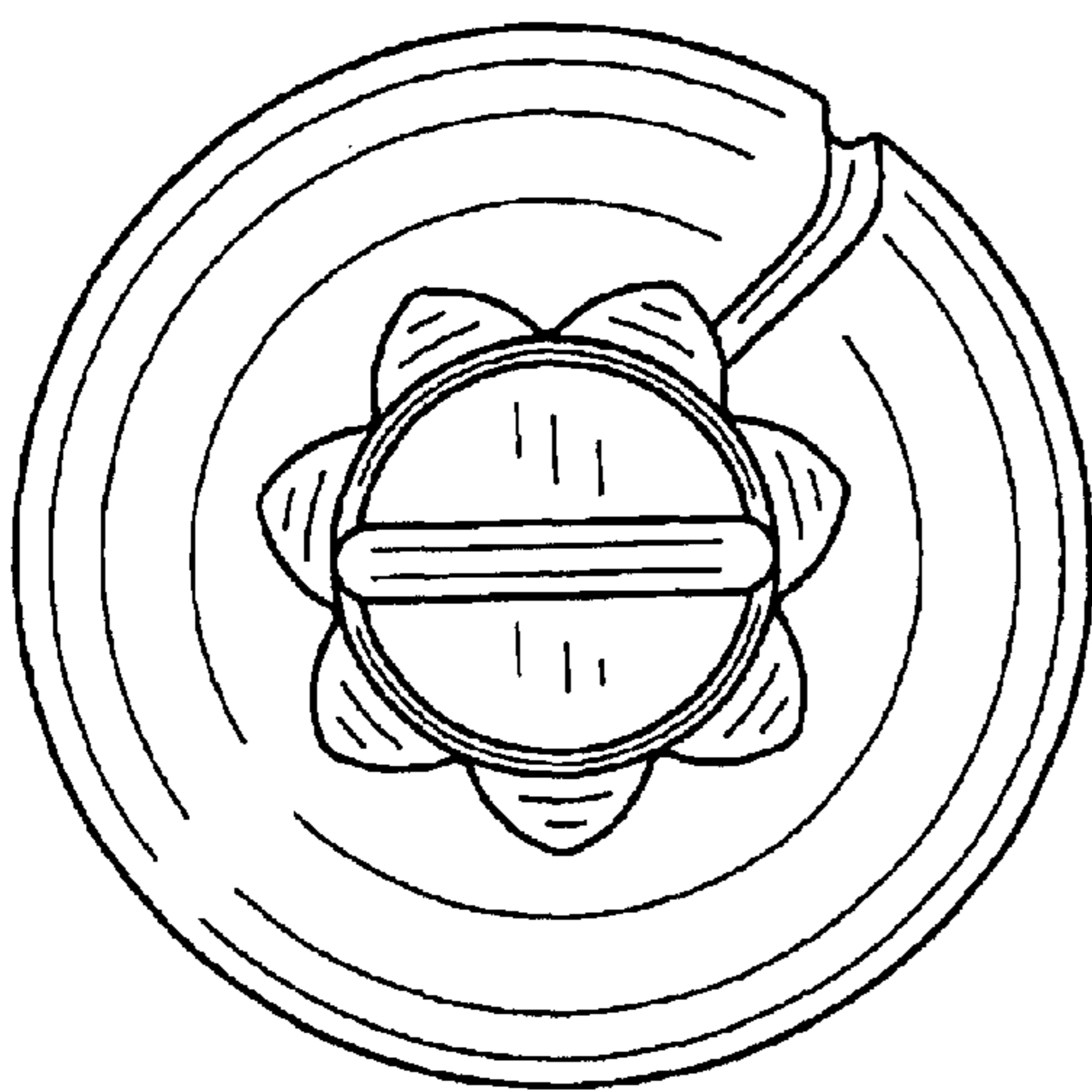


FIG. 3




FIG. 4