

US00D494518S1

(12) **United States Design Patent**
Kraus et al.

(10) **Patent No.: US D494,518 S**

(45) **Date of Patent: ** Aug. 17, 2004**

(54) **INSTRUMENT CLUSTER**

(75) Inventors: **Ulrich Kraus**, Villingen-Schwenningen (DE); **Gert-Dieter Tuzar**, Obereschach (DE)

(73) Assignee: **Siemens Aktiengesellschaft**, Munich (DE)

(**) Term: **14 Years**

(21) Appl. No.: **29/191,700**

(22) Filed: **Oct. 10, 2003**

Related U.S. Application Data

(62) Division of application No. 29/167,226, filed on Sep. 11, 2002.

(30) **Foreign Application Priority Data**

Mar. 11, 2002 (DE) 402 02 249

(51) **LOC (7) Cl.** **12-16**

(52) **U.S. Cl.** **D12/192**

(58) **Field of Search** D12/192; 180/90; 280/750-752; 296/190-191, 70; D10/46, 102, 98, 122-127

(56) **References Cited**

U.S. PATENT DOCUMENTS

D54,139 S * 11/1919 Smith D12/192

D276,715 S	*	12/1984	Morioka et al.	D12/192
D277,176 S	*	1/1985	Komuro	D12/192
D293,777 S	*	1/1988	Flowers	D12/192
D307,127 S	*	4/1990	Simons et al.	D12/192
D410,608 S	*	6/1999	Kraus	D12/192
D440,924 S	*	4/2001	Bartholomai	D12/192
D440,925 S	*	4/2001	Pfeiffer	D12/192
D450,023 S	*	11/2001	Rayburn	D12/192
D456,754 S	*	5/2002	Keating	D12/192
D466,062 S	*	11/2002	Tsay et al.	D12/192
D470,090 S	*	2/2003	Sawabe	D12/192
D483,310 S	*	12/2003	Knecht	D12/192

* cited by examiner

Primary Examiner—Stacia Cadmus

(74) *Attorney, Agent, or Firm*—Cohen, Pontani, Lieberman & Pavane

(57) **CLAIM**

The ornamental design for an instrument cluster, as shown and described.

DESCRIPTION

FIG. 1 is a front view of an instrument cluster, showing our new design;

FIG. 2 is a left side view thereof;

FIG. 3 is a right side view thereof; and,

FIG. 4 is a top view thereof.

Portions of the instrument cluster which are not shown in the drawings are disclaimed.

1 Claim, 1 Drawing Sheet

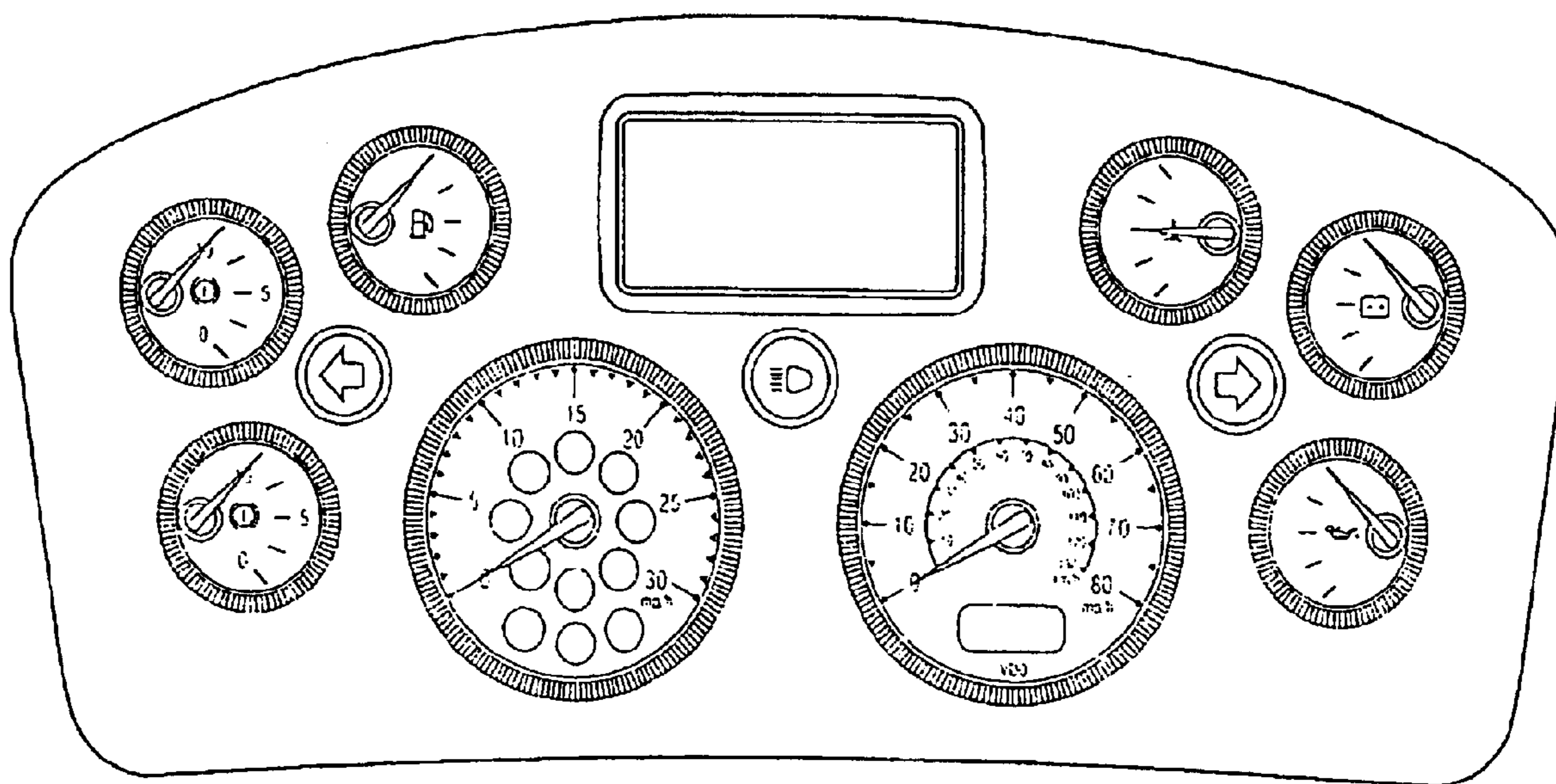


FIG 1




FIG 2

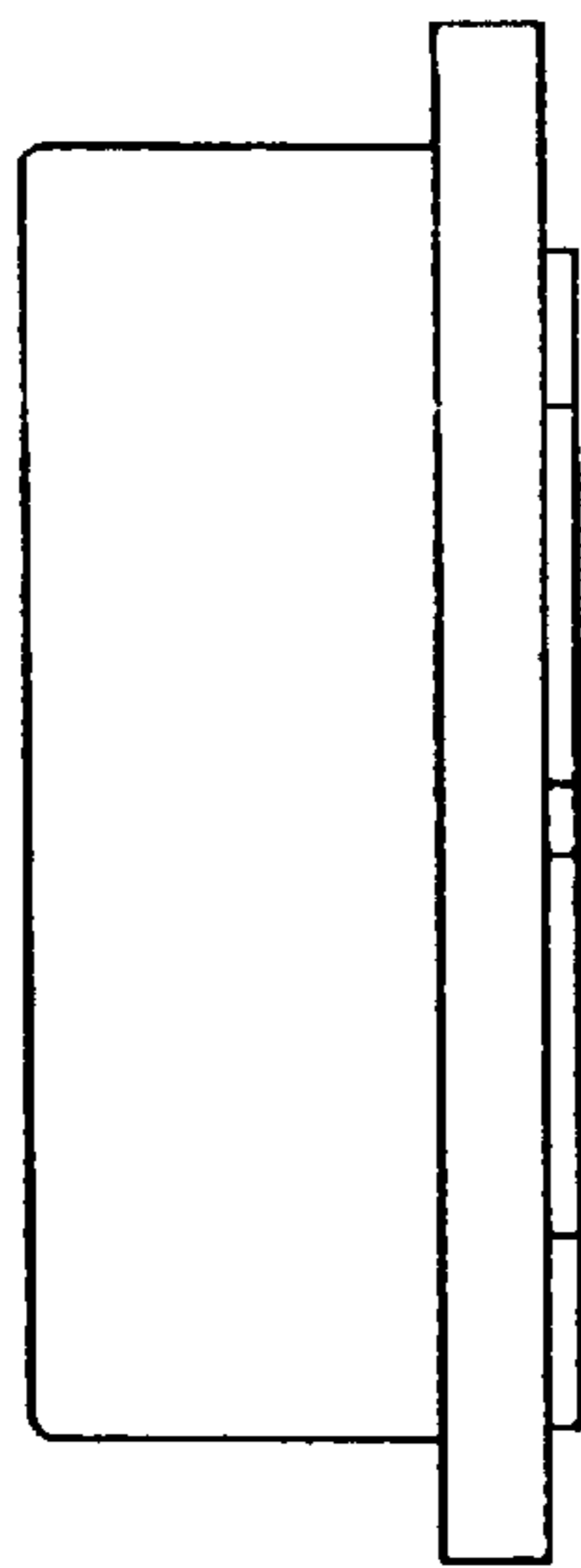


FIG 3

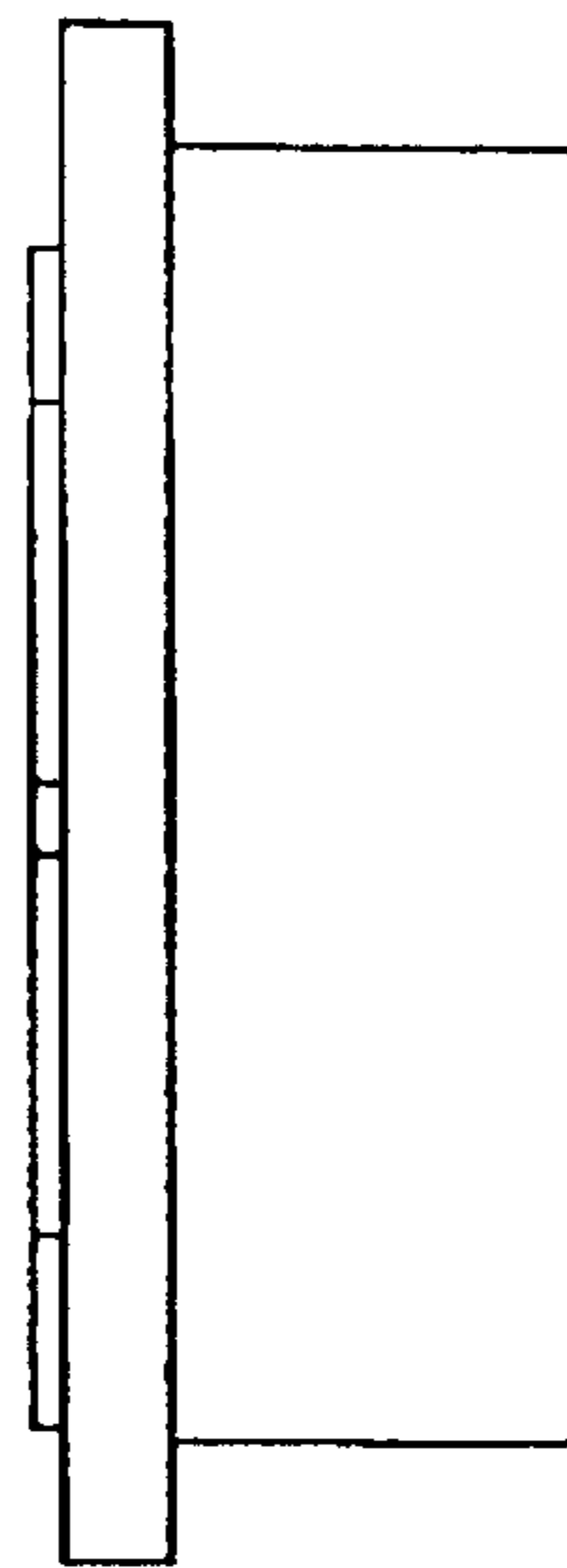


FIG 4

