

US00D493292S1

(12) **United States Design Patent**
Seiler

(10) **Patent No.:** **US D493,292 S**
(45) **Date of Patent:** **** Jul. 27, 2004**

(54) **WORK ASSISTANT**

(75) Inventor: **Matthias Seiler**, Loerrach (DE)

(73) Assignee: **Sedus Stoll AG**, Waldshut-Tiengen (DE)

(**) Term: **14 Years**

(21) Appl. No.: **29/195,083**

(22) Filed: **Dec. 8, 2003**

D445,581 S	7/2001	Su	
D449,174 S	10/2001	Neil	
D449,457 S	10/2001	Su	
D451,293 S	12/2001	Su	
D453,079 S	1/2002	Ma	
D456,626 S	5/2002	Su	
D458,776 S	* 6/2002	Patton D6/498
D461,323 S	8/2002	Su	
D462,547 S	* 9/2002	Chen D6/498
D465,938 S	11/2002	Huang	
6,604,786 B1	* 8/2003	Benden et al. 297/163

* cited by examiner

Related U.S. Application Data

(62) Division of application No. 29/139,610, filed on Apr. 4, 2001.

(51) **LOC (7) Cl.** **06-01**

(52) **U.S. Cl.** **D6/342**

(58) **Field of Search** D6/334, 335, 336, D6/364, 365, 366, 367, 498, 500-502; 297/124, 125, 126, 135, 146, 163, 173

(56) **References Cited**

U.S. PATENT DOCUMENTS

2,630,855 A	*	3/1953	Malco	297/126
D176,648 S	*	1/1956	Wilson	D6/342
D273,916 S		5/1984	Murry		
4,767,159 A	*	8/1988	Opsvik	297/172
D346,279 S		4/1994	Stumpf et al.		
D423,259 S		4/2000	Grove		
6,135,548 A	*	10/2000	McGuire	297/163
D436,260 S		1/2001	Nagamitsu		
D436,456 S		1/2001	Neil		
D437,132 S		2/2001	Nagamitsu		

Primary Examiner—Stacia Cadmus

Assistant Examiner—Mimosa De

(74) *Attorney, Agent, or Firm*—Oblon, Spivak, McClelland, Maier & Neustadt, P.C.

(57) **CLAIM**

The ornamental design for a work assistant, as shown and described.

DESCRIPTION

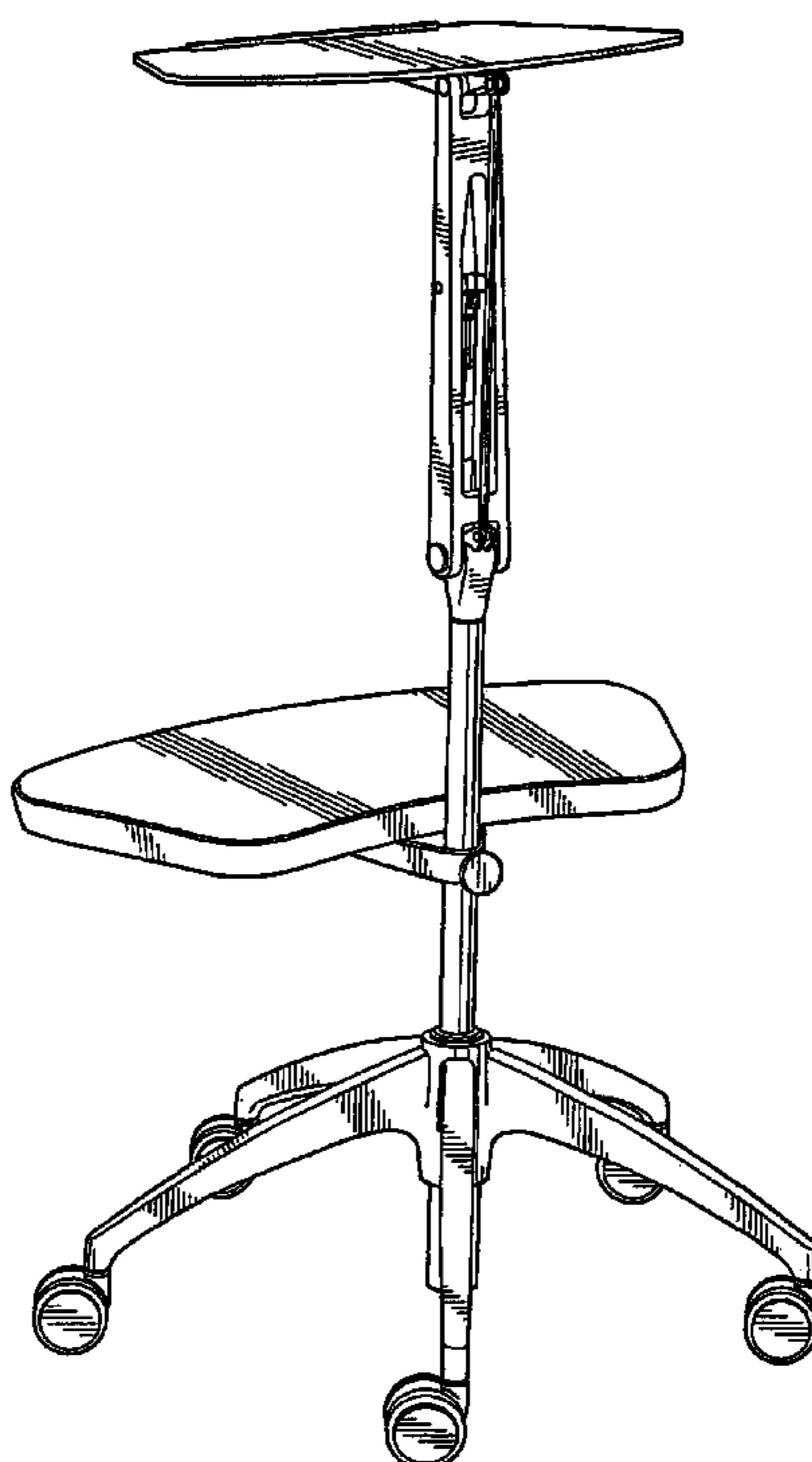
FIG. 1 is a top and left front perspective view of a work assistant showing my new design;

FIG. 2 is a left side elevational view thereof when in use; and,

FIG. 3 is a right side elevational view thereof in a second position, the left side view thereof being a mirror image of the side view shown.

The individual and lap top computer shown in FIG. 2 are shown for illustrative purposes only and form no part of the claimed invention.

1 Claim, 3 Drawing Sheets



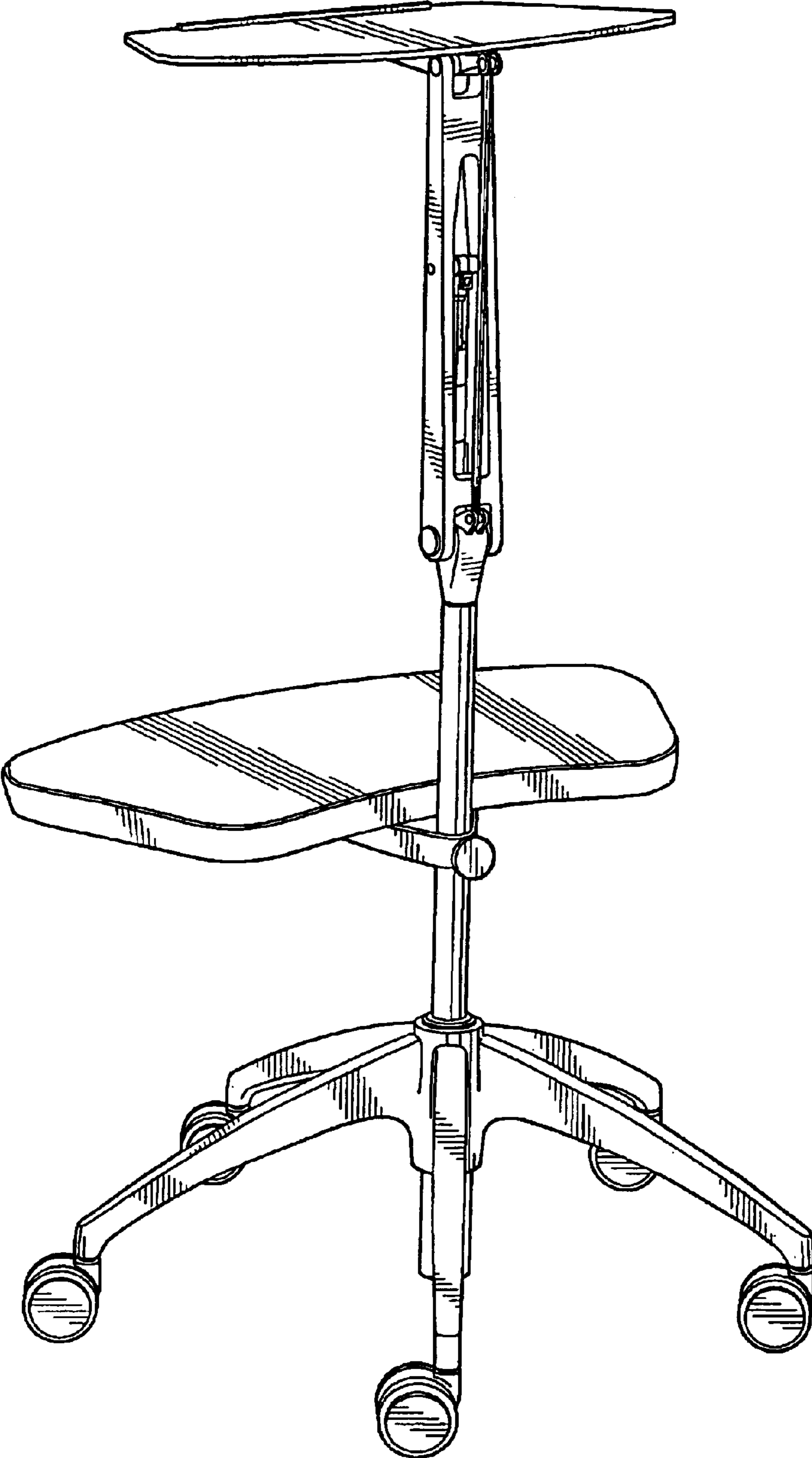


FIG. 1

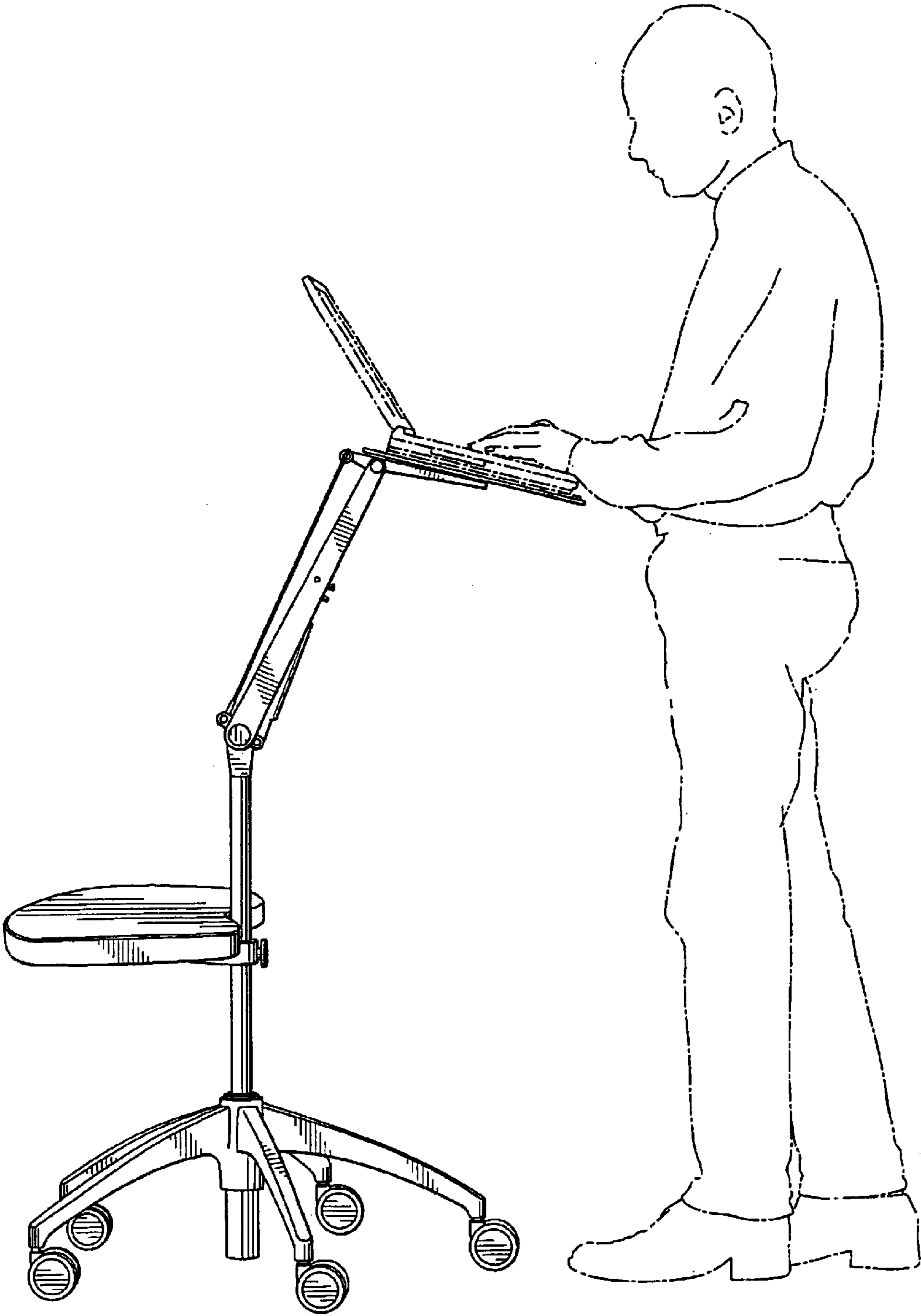


FIG. 2



FIG. 3