



US00D493126S1

(12) **United States Design Patent**  
**Suzuki et al.**

(10) **Patent No.: US D493,126 S**  
(45) **Date of Patent: \*\* Jul. 20, 2004**

(54) **BUMPER OF MOTOR VEHICLE**

JP 1126061 11/2001

(75) Inventors: **Hideki Suzuki**, Aki-gun (JP); **Hiroshi Takezawa**, Aki-gun (JP); **Takeshi Fujii**, Aki-gun (JP); **Kouichi Hayashi**, Aki-gun (JP); **Kunihiko Kurisu**, Aki-gun (JP)

**OTHER PUBLICATIONS**

Design Application No. D2002-035096 p. 2937 of the German Design Publication Published Jul. 25, 2002, JPO Design Division Documentation Section, Document No. HH14021014.

(73) Assignee: **Mazda Motor Corporation**, Hiroshima (JP)

Notification of Reason(s) for Refusal Dated Oct. 6, 2003. Japanese Design Application No. 2001-19076 filed Jun. 29, 2001, Etsuji Kotani.

(\*\*) Term: **14 Years**

Japanese Design Application No. 2001-30107 filed Oct. 12, 2001, Etsuji Kotani.

(21) Appl. No.: **29/178,328**

\* cited by examiner

(22) Filed: **Mar. 26, 2003**

*Primary Examiner*—Melody N. Brown

(30) **Foreign Application Priority Data**

(74) *Attorney, Agent, or Firm*—Nixon Peabody LLP; Donald R. Studebaker

Dec. 18, 2002 (JP) ..... 2002-035096

(51) **LOC (7) Cl.** ..... **12-16**

(52) **U.S. Cl.** ..... **D12/169**

(58) **Field of Search** ..... D12/169, 196,  
D12/90-92, 86; 296/180.1, 180.2; 293/102,  
113, 115, 117, 120

(57) **CLAIM**

The ornamental design for a bumper of motor vehicle, as shown and described.

(56) **References Cited**

**DESCRIPTION**

**U.S. PATENT DOCUMENTS**

This application has at least one drawing executed in color. FIG. 1 is a front perspective view of a bumper of motor vehicle;

D470,086 S \* 2/2003 Koizumi et al. .... D12/169  
D472,191 S \* 3/2003 Yamaguchi et al. .... D12/169  
D472,856 S \* 4/2003 Oishi et al. .... D12/169  
D473,499 S \* 4/2003 Tanabe et al. .... D12/169  
D474,720 S \* 5/2003 Tachibana et al. .... D12/169

FIG. 2 is a front view thereof;

FIG. 3 is a rear view thereof;

FIG. 4 is a left side view thereof;

FIG. 5 is a right side view thereof;

FIG. 6 is a top view thereof; and,

FIG. 7 is a bottom view thereof.

**FOREIGN PATENT DOCUMENTS**

JP 1030655 1/1999  
JP 1064679 3/2000  
JP 1041186 4/2001  
JP 1112306 6/2001  
JP 1118680 8/2001

Portion in pink is shown for illustrative purposes only and forms no part of the claimed design.

**1 Claim, 4 Drawing Sheets**

**(4 of 4 Drawing Sheet(s) Filed in Color)**




Fig. 1




Fig. 2




Fig. 3




Fig. 4




Fig. 5




Fig. 6




Fig. 7

