



US00D489300S

(12) **United States Design Patent**  
**Chang et al.**

(10) **Patent No.:** **US D489,300 S**

(45) **Date of Patent:** **\*\* May 4, 2004**

(54) **PERSONAL TRANSPORTER FENDER**

(75) Inventors: **Shin-Tao Chang**, Nashua, NH (US);  
**Scott Waters**, Hollis, NH (US)

(73) Assignee: **Segway LLC**, Manchester, NH (US)

(\*\*) Term: **14 Years**

(21) Appl. No.: **29/171,881**

(22) Filed: **Dec. 2, 2002**

(51) **LOC (7) Cl.** ..... **12-14**

(52) **U.S. Cl.** ..... **D12/186; D12/1**

(58) **Field of Search** ..... D12/1, 128, 131,  
D12/107, 121, 174-175, 178-181, 184-186;  
180/180; 280/220-221, 11.115, 842

(56) **References Cited**

**U.S. PATENT DOCUMENTS**

D237,961 S \* 12/1975 Petty ..... D12/186  
D252,458 S \* 7/1979 Laine ..... D12/184

D409,539 S \* 5/1999 Hanlon et al. .... D12/186  
D409,964 S \* 5/1999 Hanlon et al. .... D12/186  
D443,000 S \* 5/2001 Chen ..... D21/423  
D461,150 S \* 8/2002 Myers et al. .... D12/186

\* cited by examiner

*Primary Examiner*—Nelson C. Holtje

(74) *Attorney, Agent, or Firm*—Bromberg & Sunstein LLP

(57) **CLAIM**

The ornamental design for a personal transporter fender, as shown and described.

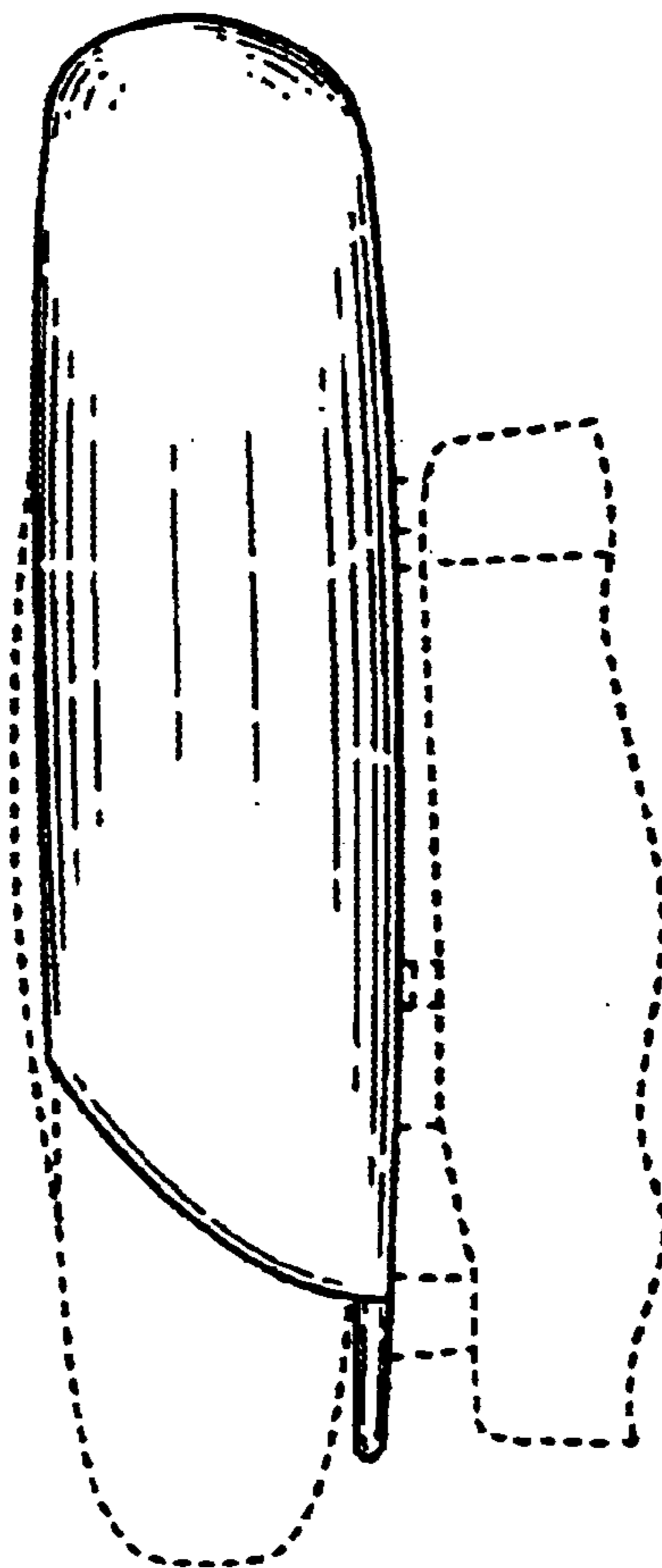
**DESCRIPTION**

FIG. 1 shows a top view of a personal transporter fender according to a preferred embodiment.

FIG. 2 shows a side view of a personal transporter fender according to FIG. 1; and,

FIG. 3 shows a rear view of a personal transporter fender according to FIG. 1.

**1 Claim, 1 Drawing Sheet**






FIG. 1

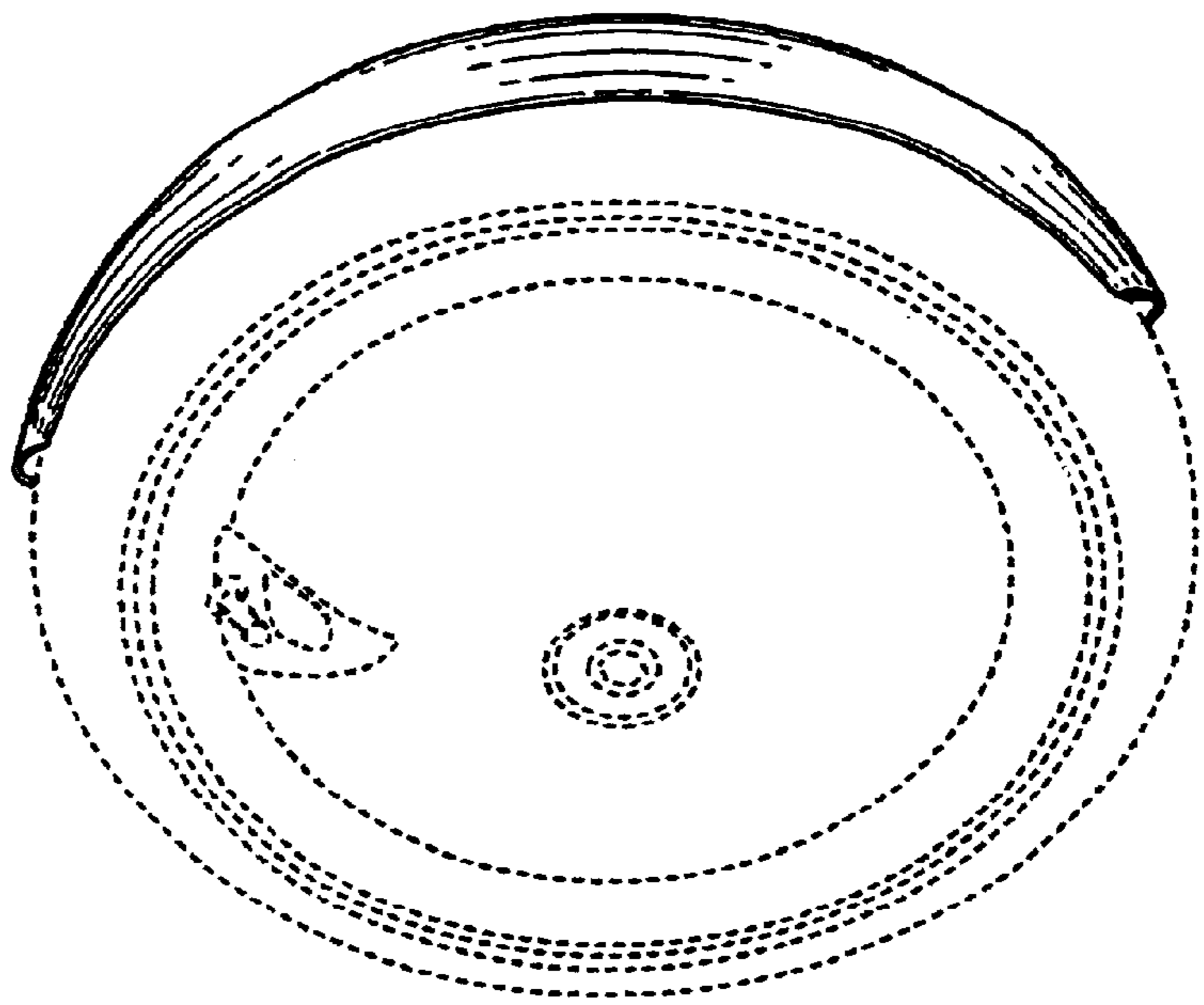


FIG. 2

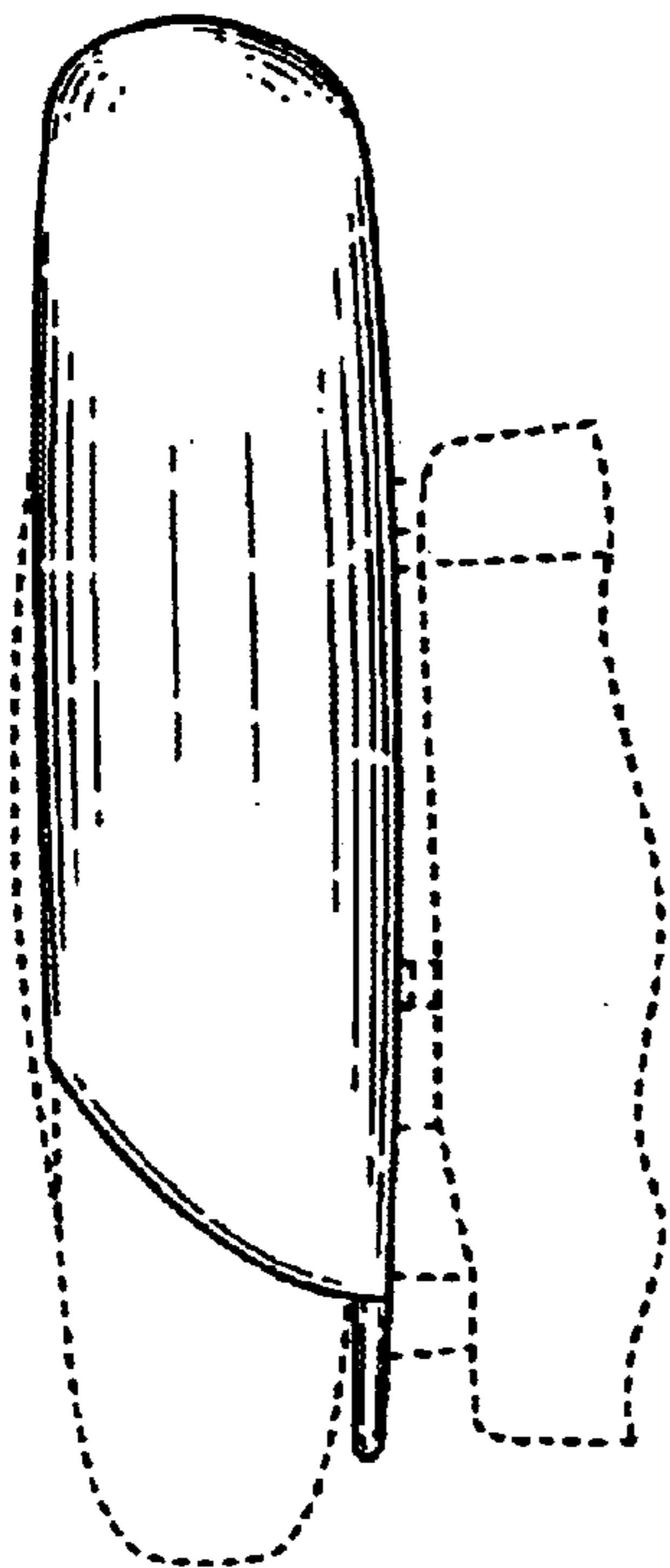


FIG. 3