



US00D488536S

(12) **United States Design Patent**  
**Year**

(10) **Patent No.:** **US D488,536 S**

(45) **Date of Patent:** **\*\* Apr. 13, 2004**

(54) **SPRAYER HEAD**

D465,827 S \* 11/2002 Yean ..... D23/226

D468,805 S \* 1/2003 Czerwinski, Jr. .... D23/226

(75) Inventor: **Her Far Yean**, Changhua Hsien (TW)

\* cited by examiner

(73) Assignee: **Chia Ye Industrial Co. Ltd.**, Changhua Hsien (TW)

*Primary Examiner*—Robin V. Taylor

(74) *Attorney, Agent, or Firm*—Troxell Law Office PLLC

(\*\*) Term: **14 Years**

(57) **CLAIM**

(21) Appl. No.: **29/181,467**

The ornamental design for the “sprayer head”, as shown and described.

(22) Filed: **May 13, 2003**

(51) **LOC (7) Cl.** ..... **23-01**

(52) **U.S. Cl.** ..... **D23/226**

(58) **Field of Search** ..... D23/213, 223,  
D23/226; 239/525, 526, 527

**DESCRIPTION**

(56) **References Cited**

**U.S. PATENT DOCUMENTS**

D415,822 S \* 10/1999 Ouyoung ..... D23/226

D434,830 S \* 12/2000 Liou ..... D23/226

D459,439 S \* 6/2002 Hsu ..... D23/226

FIG. 1 is a perspective view of a sprayer head showing my new design;

FIG. 2 is a front view thereof;

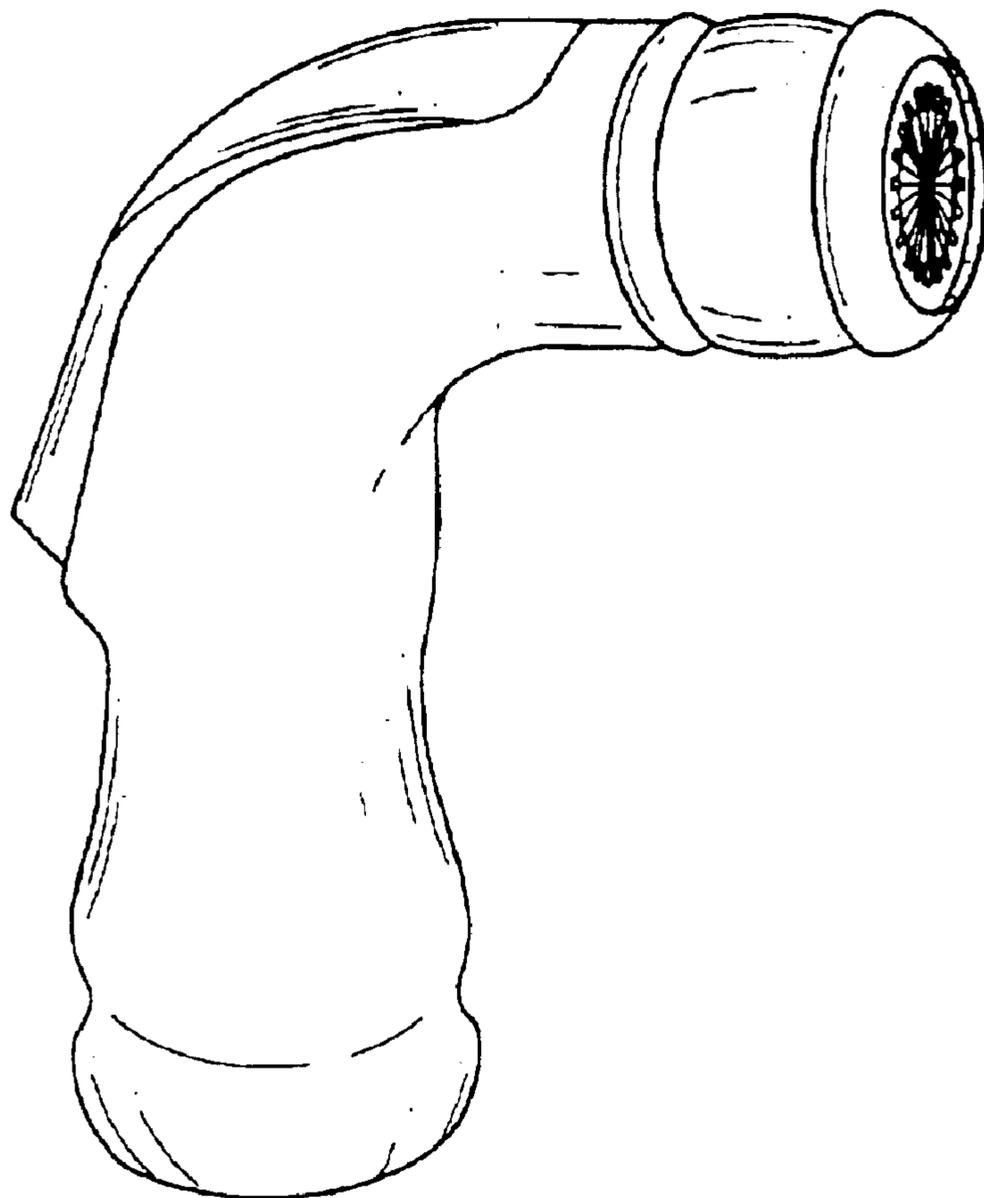
FIG. 3 is a rear view thereof;

FIG. 4 is a left and right side view thereof;

FIG. 5 is a top view thereof; and,

FIG. 6 is a bottom view thereof.

**1 Claim, 3 Drawing Sheets**



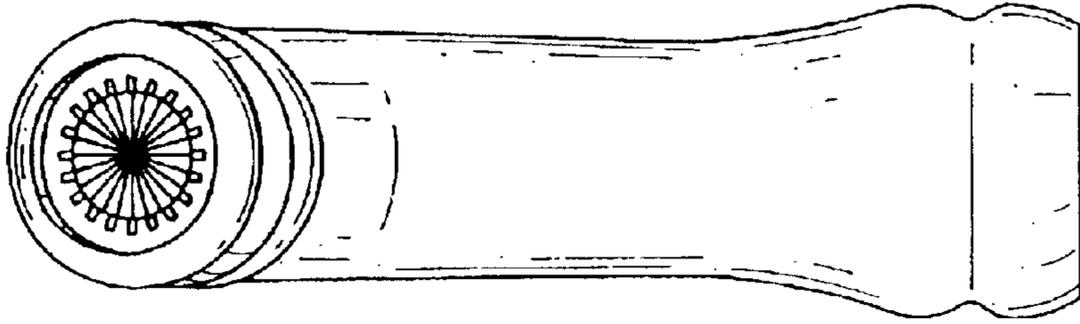


FIG. 2

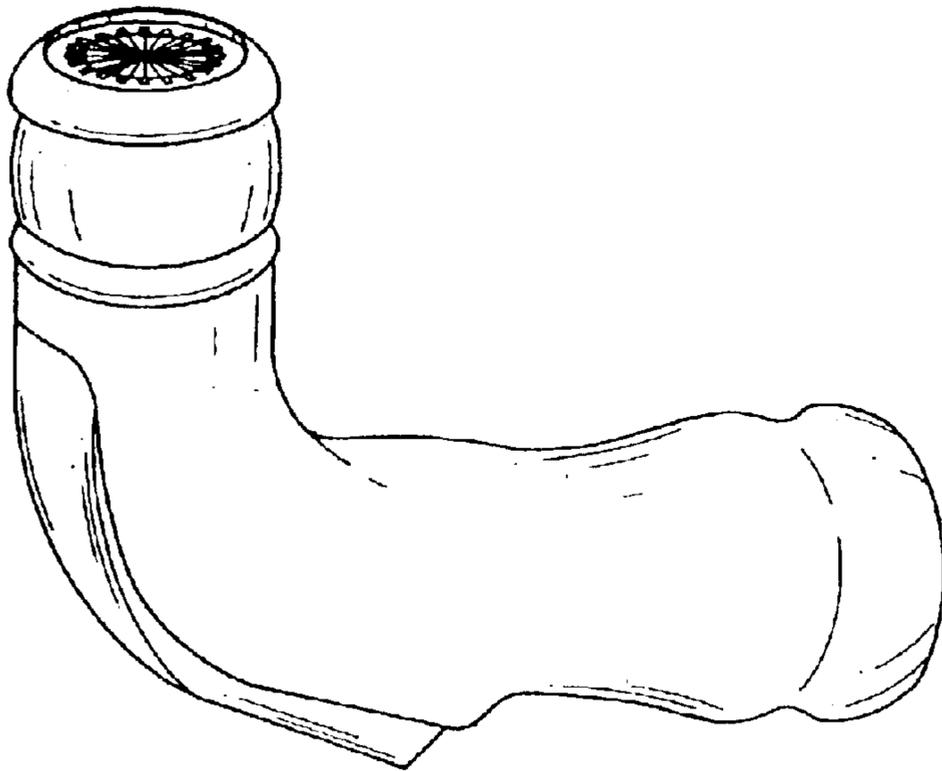


FIG. 1

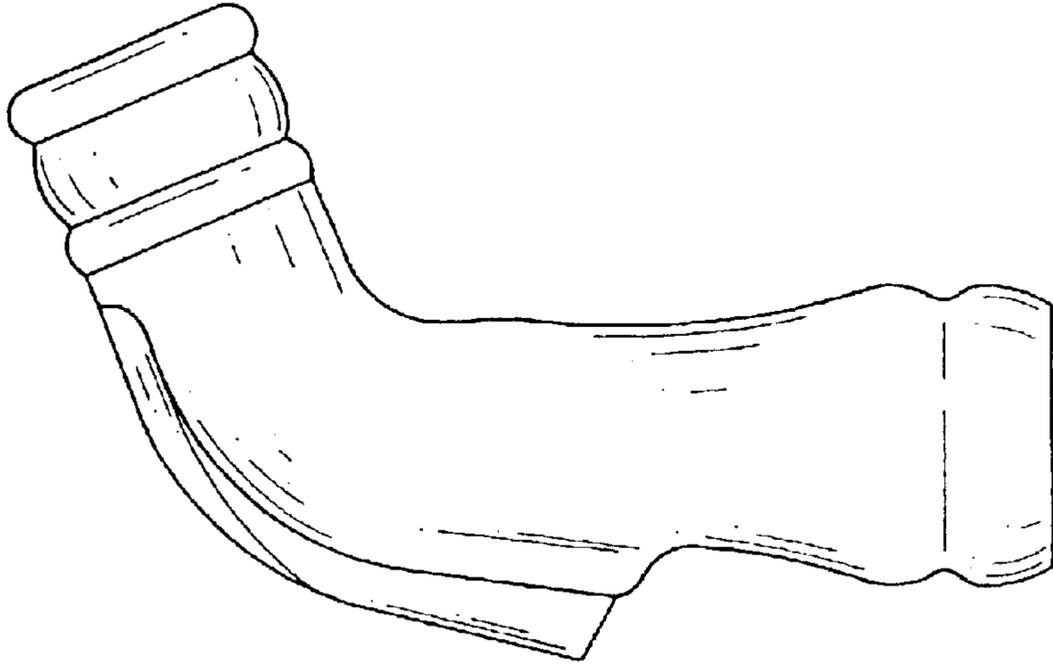


FIG. 4

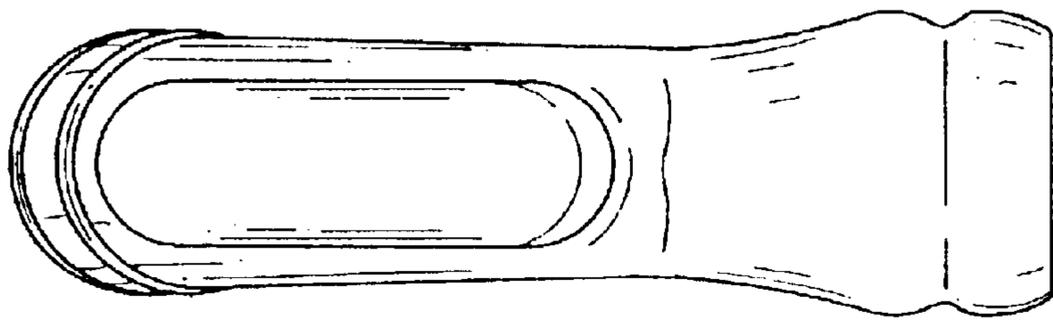


FIG. 3

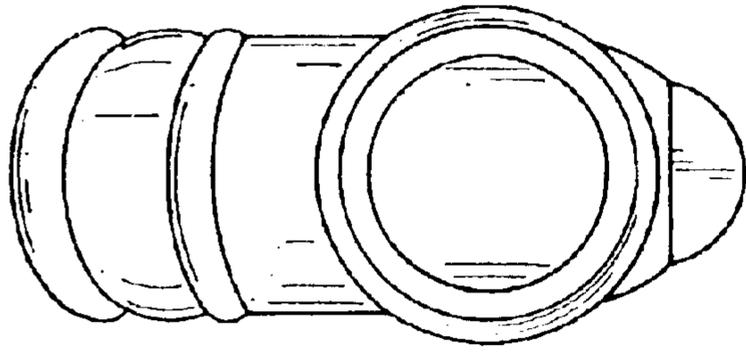


FIG. 6

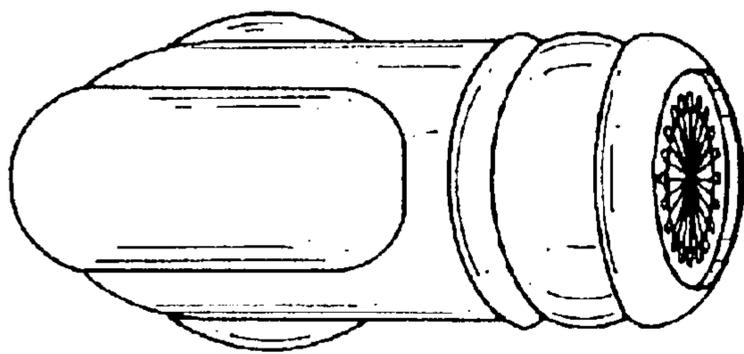


FIG. 5