



US00D487089S

(12) **United States Design Patent**
Inukai et al.

(10) **Patent No.:** **US D487,089 S**

(45) **Date of Patent:** **** Feb. 24, 2004**

(54) **IMAGE SCANNER APPARATUS**

(75) Inventors: **Yoshinori Inukai, Kawssaki (JP);
Yasushi Matsumoto, Kawasaki (JP)**

(73) Assignee: **Canon Kabushiki Kaisha, Tokyo (JP)**

(**) Term: **14 Years**

(21) Appl. No.: **29/171,903**

(22) Filed: **Dec. 3, 2002**

(30) **Foreign Application Priority Data**

Jun. 3, 2002 (JP) 2002-014862

(51) **LOC (7) Cl.** **14-02**

(52) **U.S. Cl.** **D14/425**

(58) **Field of Search** D14/420-425;
358/474-498

(56) **References Cited**

U.S. PATENT DOCUMENTS

D414,753 S	10/1999	Inukai	D14/107
D415,477 S	10/1999	Inukai	D14/107
D415,743 S	10/1999	Inukai	D14/107
D433,415 S	* 11/2000	Itakura	D14/425
D434,039 S	11/2000	Inukai	D14/425
D441,756 S	* 5/2001	Sekine	D14/425
6,271,939 B1	* 8/2001	Hu et al.	358/497

D450,704 S	11/2001	Inukai	D14/425
D450,705 S	11/2001	Inukai	D14/425
D454,128 S	* 3/2002	Yamano et al.	D14/420
D457,886 S	* 5/2002	Sekine	D14/424
D464,655 S	10/2002	Inukai	D14/425
D464,970 S	* 10/2002	Fan	D14/425
D465,494 S	* 11/2002	Lin	D14/425
D475,053 S	* 5/2003	Inukai	D14/425

* cited by examiner

Primary Examiner—Joel Sincavage

(74) *Attorney, Agent, or Firm*—Fitzpatrick, Cella, Harper & Scinto

(57) **CLAIM**

The ornamental design for an image scanner apparatus, as shown and described.

DESCRIPTION

FIG. 1 is a front view of an image scanner apparatus showing our new design;
FIG. 2 is a rear view thereof;
FIG. 3 is a top plan view thereof;
FIG. 4 is a bottom plan view thereof;
FIG. 5 is a left side view thereof;
FIG. 6 is a right side view thereof; and,
FIG. 7 is a perspective view thereof.

1 Claim, 5 Drawing Sheets

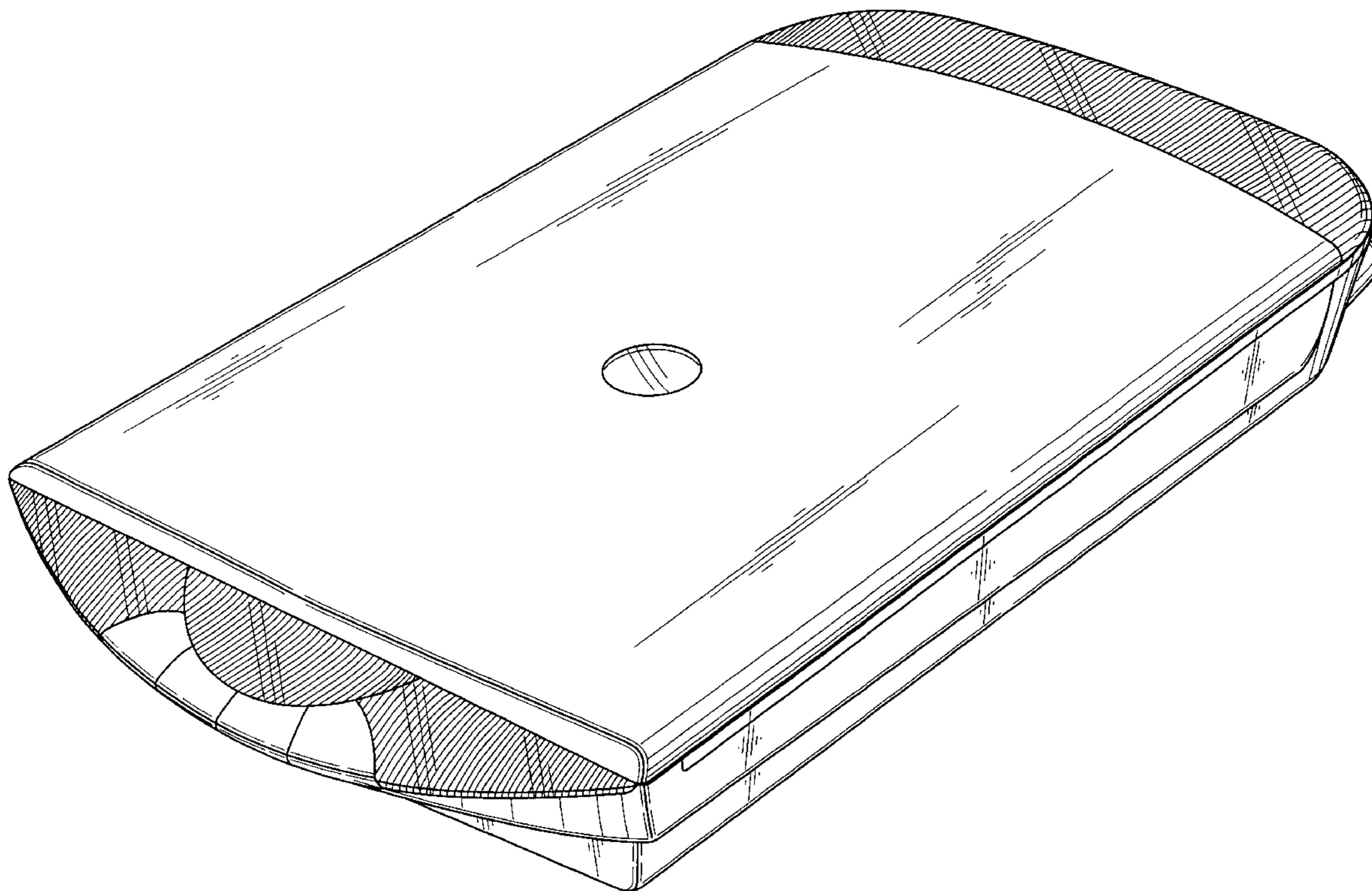


FIG. 1

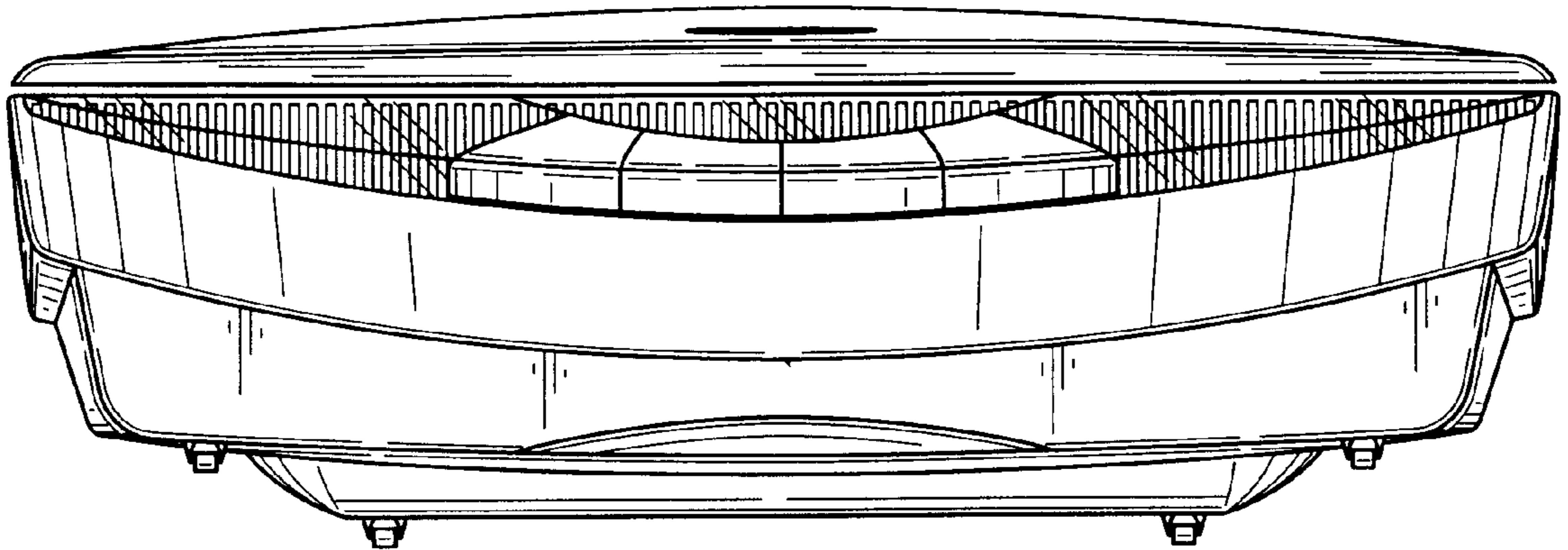


FIG. 2

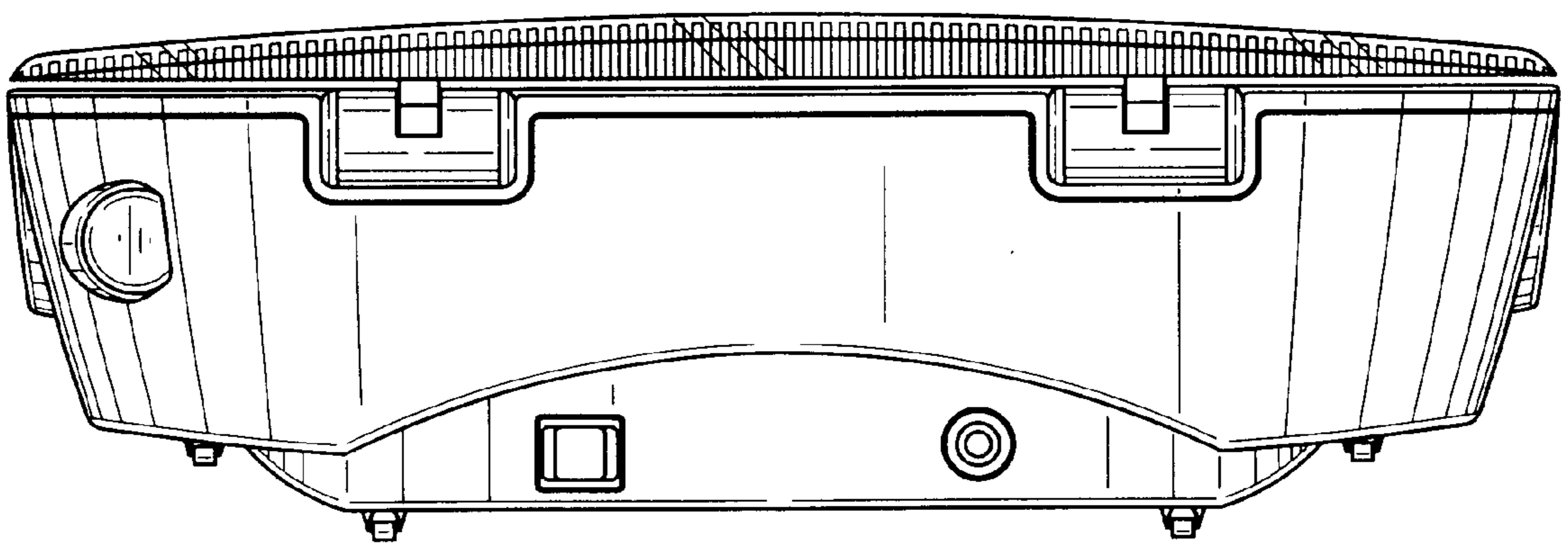


FIG. 3




FIG. 4

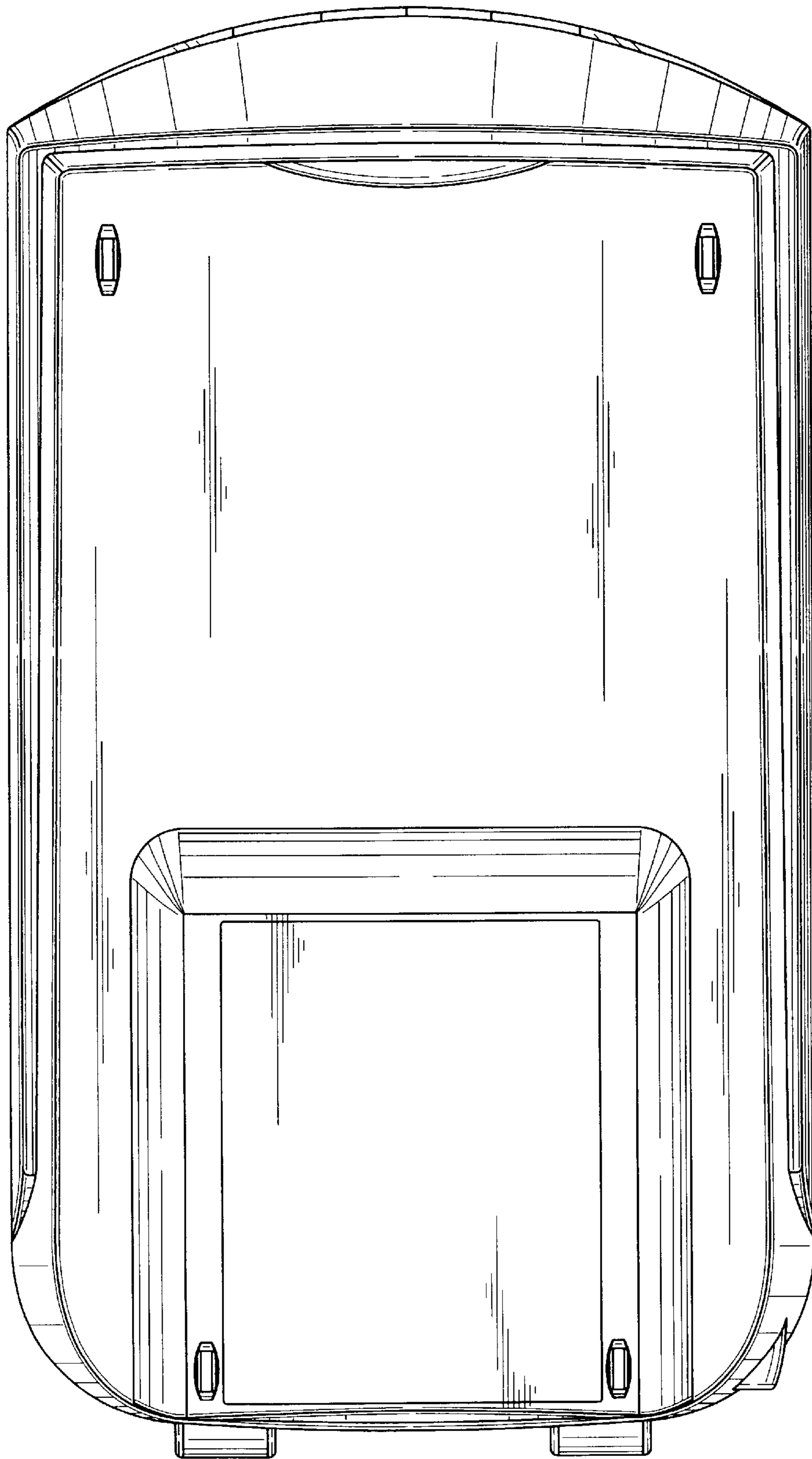


FIG. 5

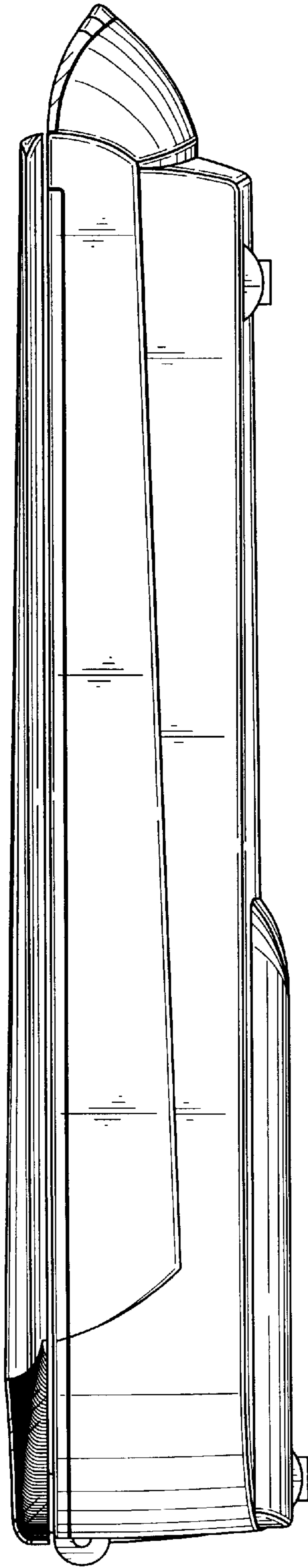


FIG. 6

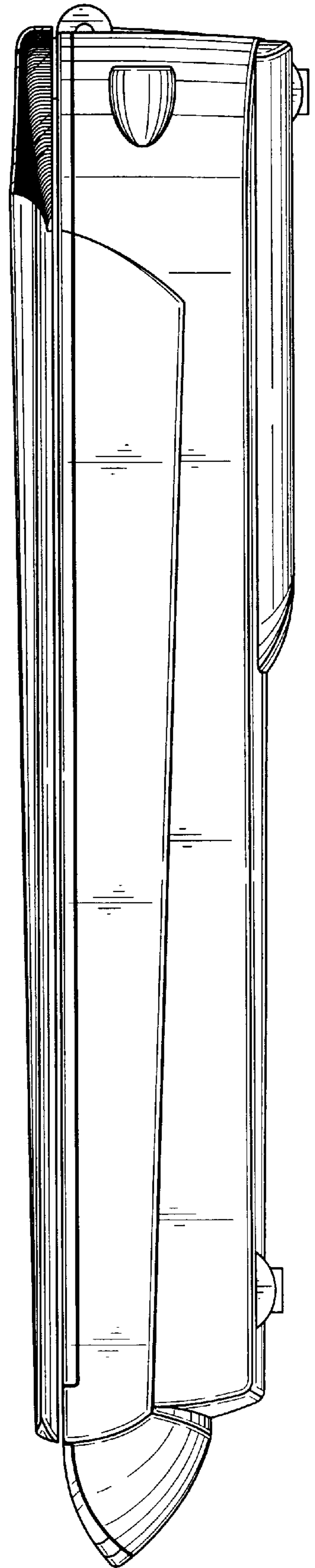


FIG. 7

