



US00D479249S

(12) **United States Design Patent**
Jones et al.

(10) **Patent No.: US D479,249 S**

(45) **Date of Patent: ** Sep. 2, 2003**

(54) **COMPACTOR DOOR AND FRONT PANEL**

(76) Inventors: **Charles L. Jones**, 2937 Sundance Path, Stevensville, MI (US) 49127; **Philip M. Thompson**, 104 Orleans Cir., St. Joseph, MI (US) 49085; **Tania L. Aldous**, 2900 Cleveland Ave., Apt. 204, St. Joseph, MI (US) 49085; **Mark W. Baldwin**, 1517 Nelson Rd., St. Joseph, MI (US) 49085; **Viorel Luminosu**, 920 Tucker Dr., St. Joseph, MI (US) 49085

(**) Term: **14 Years**

(21) Appl. No.: **29/156,921**

(22) Filed: **Mar. 8, 2002**

(51) **LOC (7) Cl. 15-09**

(52) **U.S. Cl. D15/123**

(58) **Field of Search** D15/123; 100/45, 100/100, 48, 52, 215, 229 A, 295, 229 R, 255, 53, 179, 289, 902, 99; 220/495.06; 241/36, 100, 287; 53/527, 530; 312/183

(56) **References Cited**

U.S. PATENT DOCUMENTS

3,929,064 A * 12/1975 MacFarlane 100/229 A

4,432,278 A * 2/1984 Skipworth 100/902
4,478,465 A * 10/1984 Sulcek 312/183
D280,327 S * 8/1985 Wilson D15/123
4,735,136 A * 4/1988 Lee et al. 100/229 A
5,280,227 A * 1/1994 Bashark 100/229 A

* cited by examiner

Primary Examiner—Antoine Duval Davis
(74) *Attorney, Agent, or Firm*—John F. Colligan; Robert O. Rice; Stephen Krefman

(57) **CLAIM**

The ornamental for a compactor door and front panel, as shown and described.

DESCRIPTION

FIG. 1 is a front perspective view of the design of the present invention.


FIG. 2 is a front elevational view thereof;

FIG. 3 is a top plan view thereof,

FIG. 4 is a right side elevational view thereof; and,

FIG. 5 is a left side elevational view thereof.

1 Claim, 3 Drawing Sheets






Fig. 1

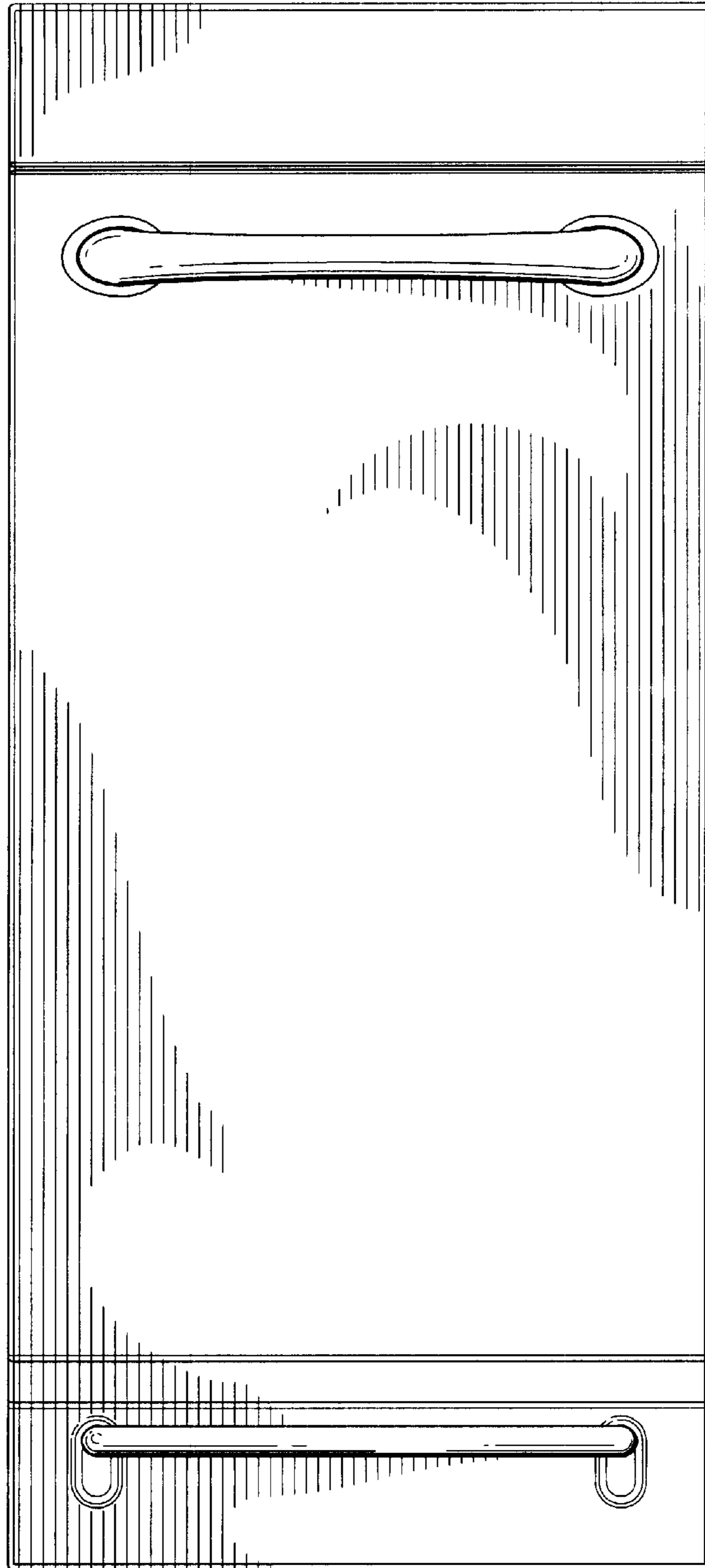


Fig. 2

Fig. 3

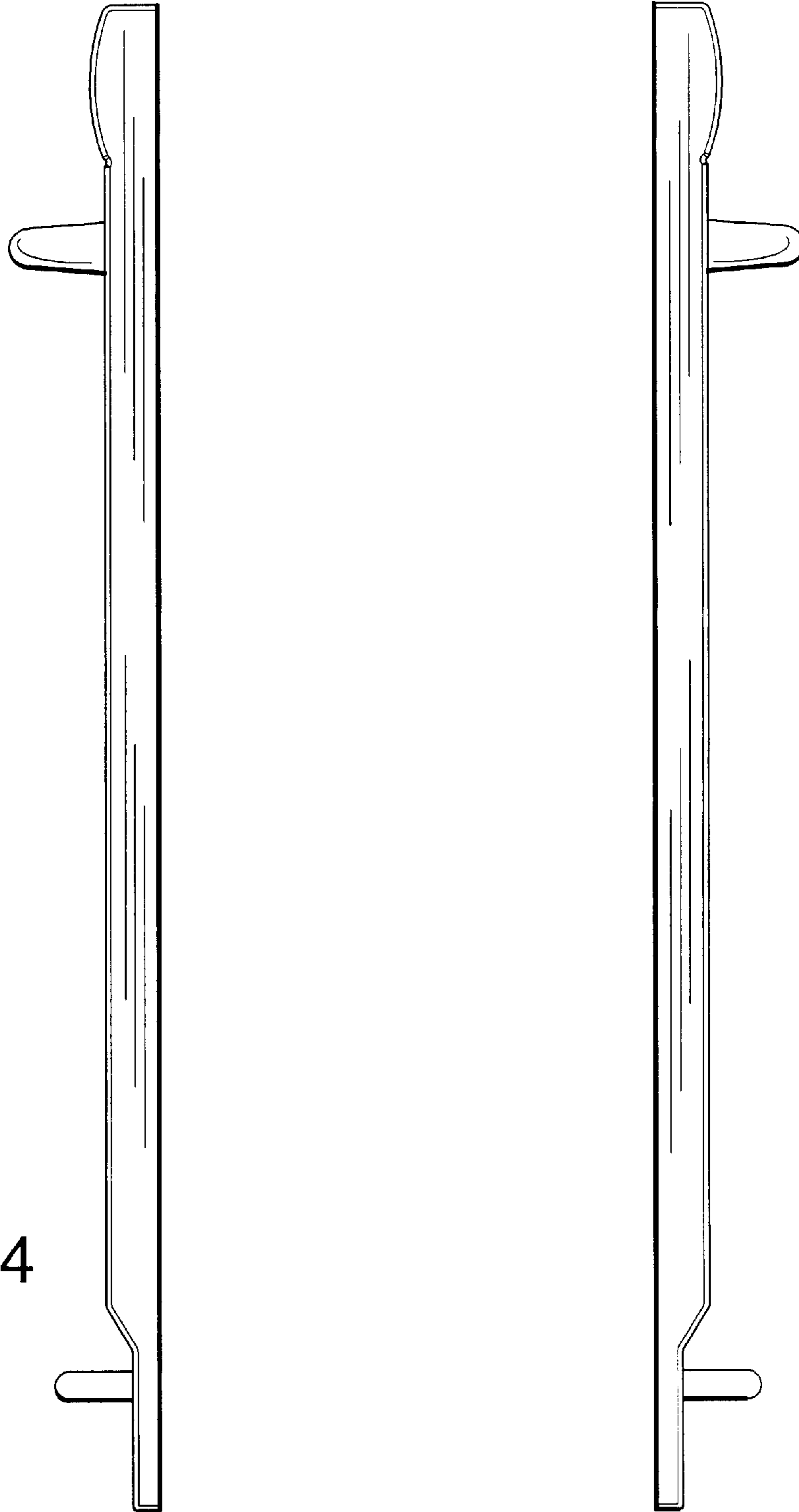
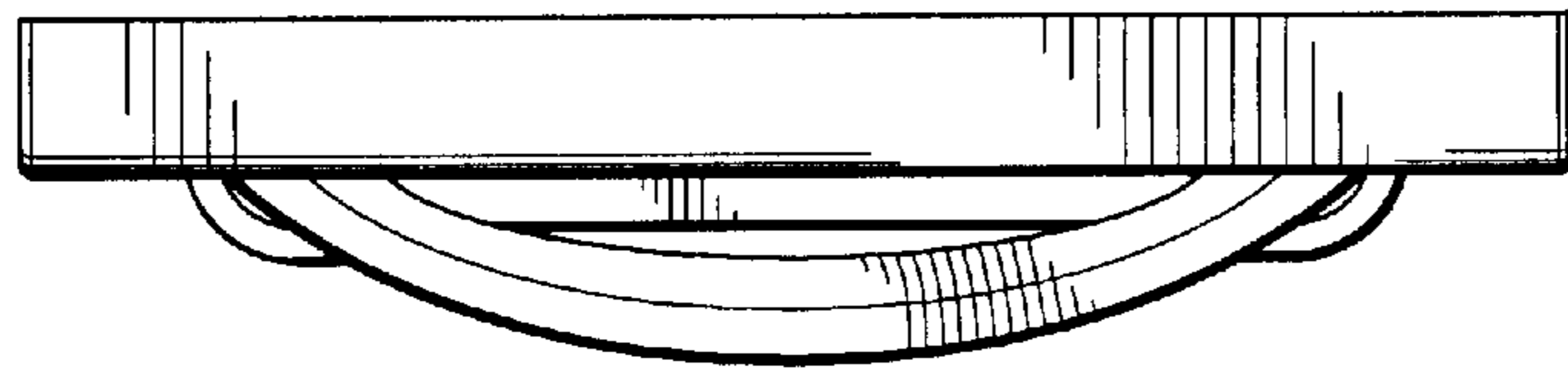


Fig. 4

Fig. 5