



US00D477072S

(12) **United States Design Patent**
Johnson

(10) **Patent No.:** **US D477,072 S**

(45) **Date of Patent:** **** Jul. 8, 2003**

(54) **CEILING FAN BLADE**

(75) Inventor: **Aaron Johnson**, Fort Worth, TX (US)

(73) Assignee: **Quorum International, LP**, Fort Worth, TX (US)

(**) Term: **14 Years**

(21) Appl. No.: **29/170,892**

(22) Filed: **Nov. 12, 2002**

(51) **LOC (7) Cl.** **23-04**

(52) **U.S. Cl.** **D23/413**

(58) **Field of Search** D23/413, 411,
D23/377, 379, 385; 416/5; 392/364

(56) **References Cited**

U.S. PATENT DOCUMENTS

D352,552 S * 11/1994 Oyama et al. D23/377
D454,193 S * 3/2002 Jones et al. D23/413

* cited by examiner

Primary Examiner—Lisa Lichtenstein
(74) *Attorney, Agent, or Firm*—Kenneth C. Hill

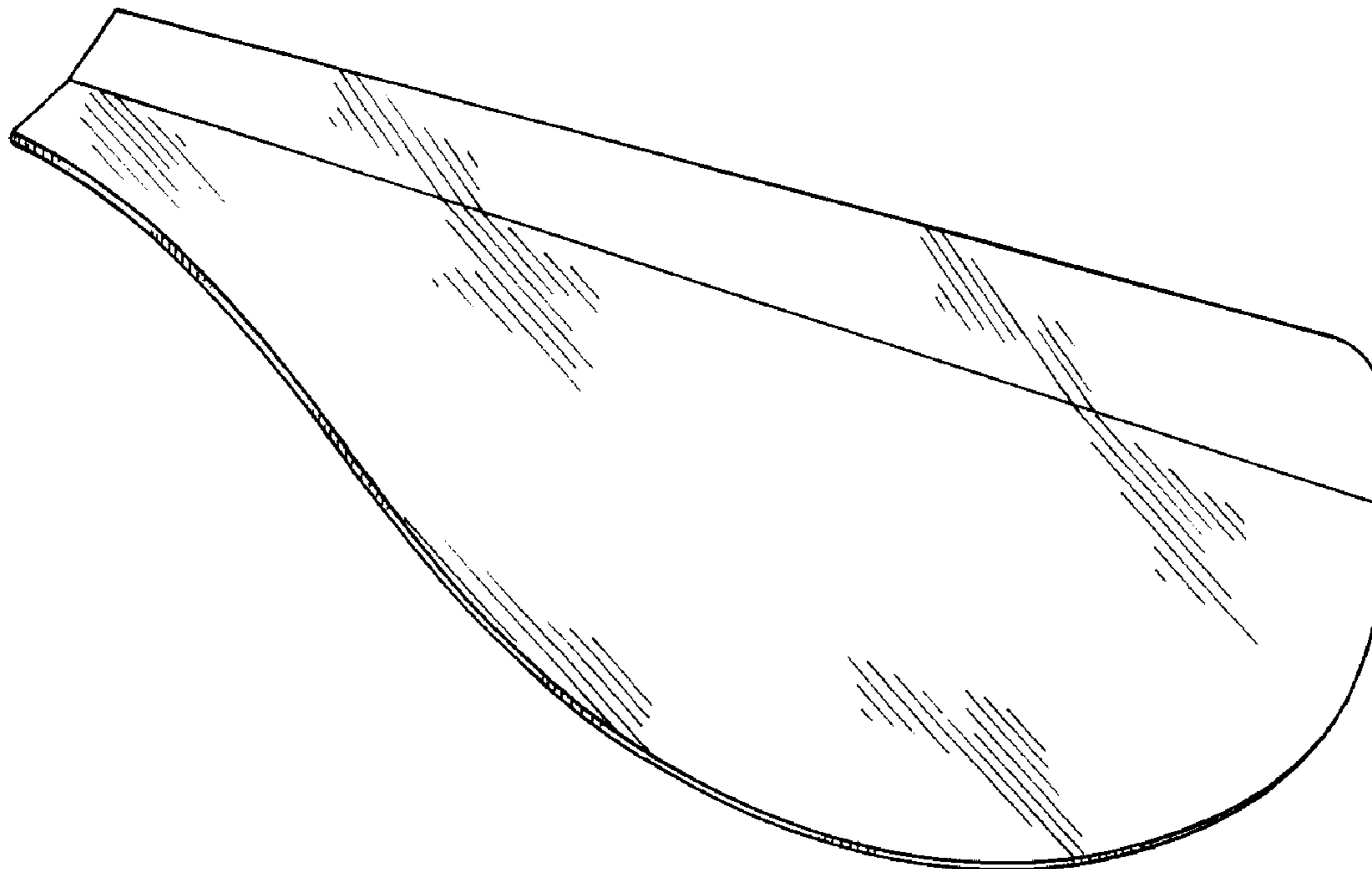
(57) **CLAIM**

The ornamental design for a ceiling fan blade, as shown and described.

DESCRIPTION

FIG. 1 is a perspective view of a ceiling fan blade in accordance with the present invention;
FIG. 2 is a trailing edge view of the ceiling fan blade of FIG. 1;
FIG. 3 is a leading edge view of the ceiling fan blade of FIG. 1;
FIG. 4 is an upper view of the ceiling fan blade of FIG. 1;
FIG. 5 is a lower view of the ceiling fan blade of FIG. 1;
FIG. 6 is a view of the ceiling fan blade of FIG. 1 from the rounded end; and,
FIG. 7 is a view of the ceiling fan blade of FIG. 1 from the narrow end.

1 Claim, 2 Drawing Sheets



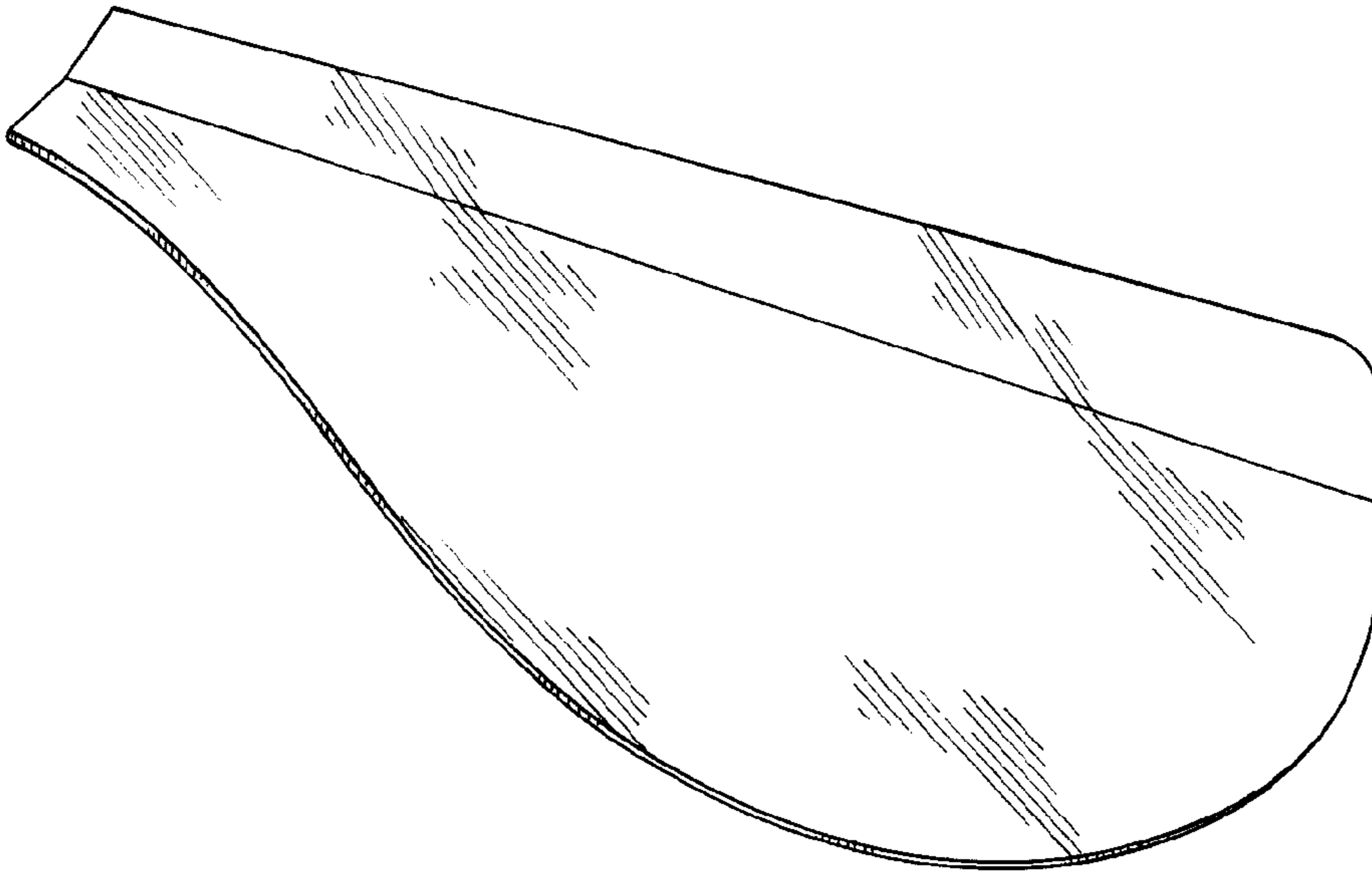


Fig. 1



Fig. 2




Fig. 3

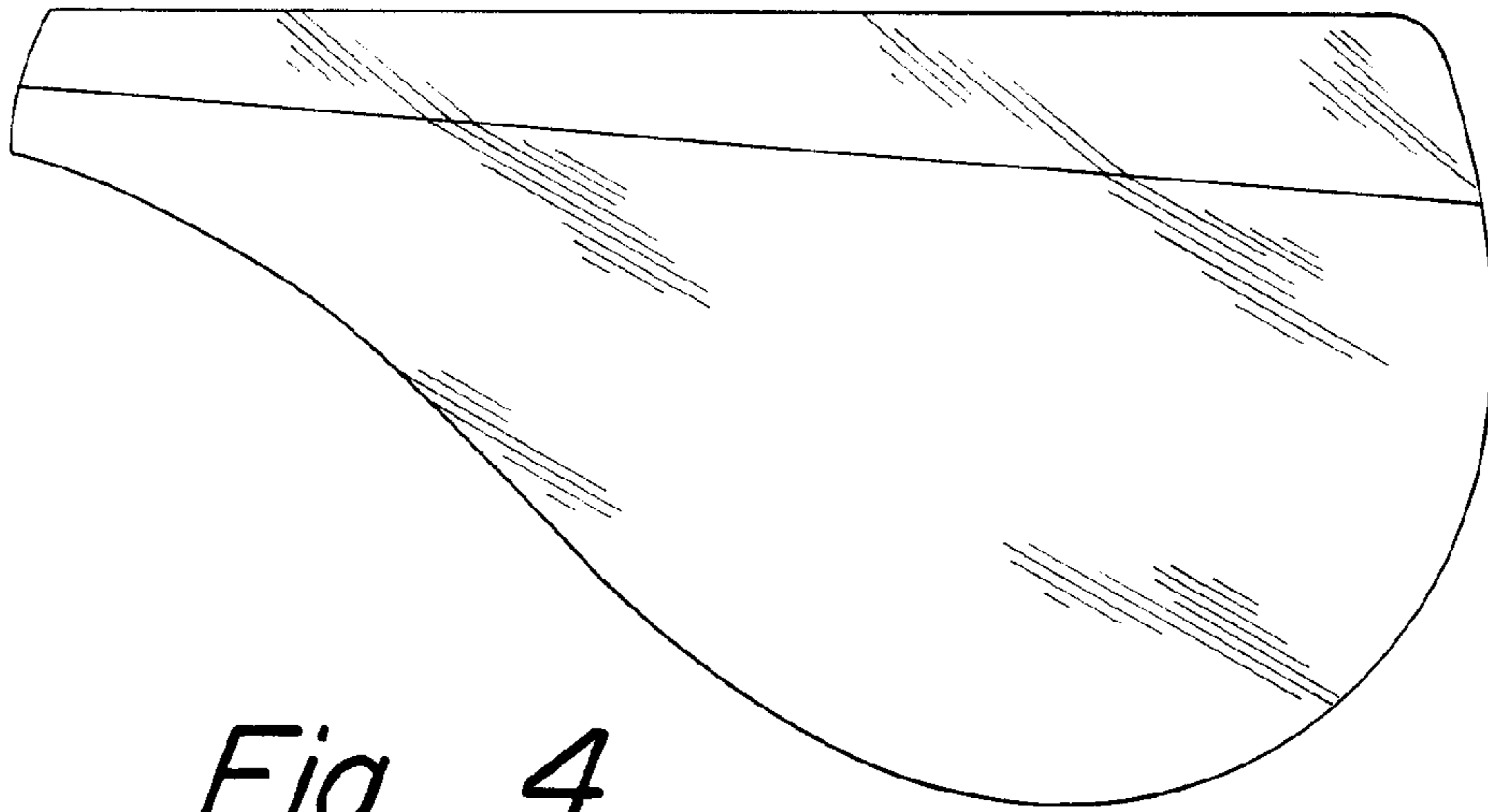


Fig. 4




Fig. 5

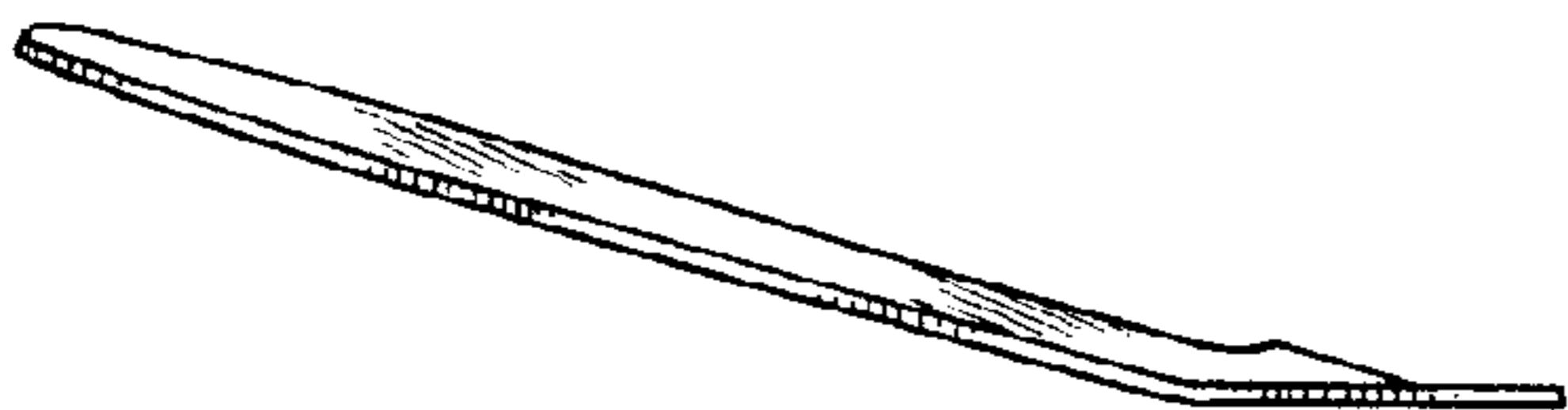


Fig. 6



Fig. 7