



US00D473106S

(12) **United States Design Patent**
Scherer

(10) **Patent No.:** **US D473,106 S**

(45) **Date of Patent:** **** Apr. 15, 2003**

(54) **PLATE**

(75) Inventor: **Bernard Scherer, Luxembourg (LU)**

(73) Assignee: **Villeroy & Boch AG, Mettlach (DE)**

(**) Term: **14 Years**

(21) Appl. No.: **29/164,249**

(22) Filed: **Jul. 19, 2002**

(30) **Foreign Application Priority Data**

Feb. 8, 2002 (GB) 3001342

(51) **LOC (7) Cl.** **07-01**

(52) **U.S. Cl.** **D7/555; D7/587; D7/553.6;**
D7/554.4; D7/550.1; D7/553.1

(58) **Field of Search** D7/503, 545, 558,
D7/562, 565, 584, 586, 587, 601, 553.1,
602, 603, 555, 553.6, 553.7; 220/574, 575,
657, 506, 628, 771; 206/525, 564; 229/938;
211/14; 294/172

(56) **References Cited**

U.S. PATENT DOCUMENTS

D40,240 S * 8/1909 Codman D7/554.2
1,733,838 A * 10/1929 Steiner 294/172
D149,721 S * 5/1948 Zeisel D7/586
D188,731 S * 8/1960 Solowij D7/586

D222,682 S * 11/1971 Douglas D7/554.2
D225,431 S * 12/1972 Gulotta D7/586
D241,105 S * 8/1976 Krieger D7/586
D275,922 S * 10/1984 Weil D7/564
D298,296 S * 11/1988 Washburn, et al. D7/553.8
D303,196 S * 9/1989 Unger D7/586
D412,643 S * 8/1999 Cornelissen D7/586
D416,760 S * 11/1999 Horvat D7/558
D431,161 S * 9/2000 Kaposi et al. D7/586
D437,734 S * 2/2001 Indekeu D7/586
D438,064 S * 2/2001 Indekeu D7/586
D439,475 S * 3/2001 Indekeu D7/586
D440,827 S * 4/2001 Indekeu D7/554.3

* cited by examiner

Primary Examiner—M. N. Pandozzi

(74) *Attorney, Agent, or Firm*—Friedrich Kueffner

(57) **CLAIM**

The ornamental design for a plate, as shown and described.

DESCRIPTION

FIG. 1 is a perspective front view of a plate showing my new design;

FIG. 2 is a side view thereof;

FIG. 3 is a top view thereof;

FIG. 4 is a front view thereof; and,

FIG. 5 is a bottom view thereof.

1 Claim, 2 Drawing Sheets

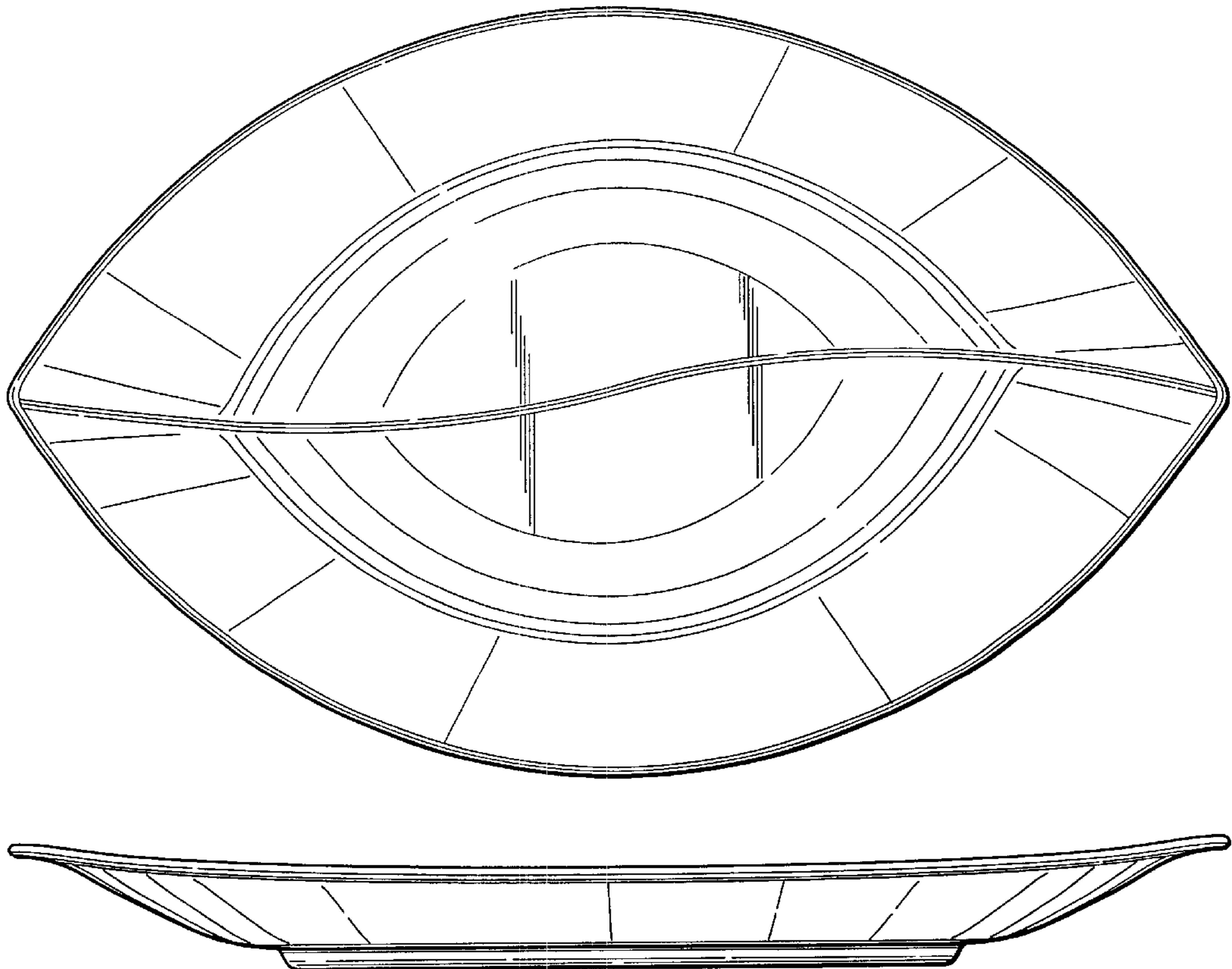


FIG. 1

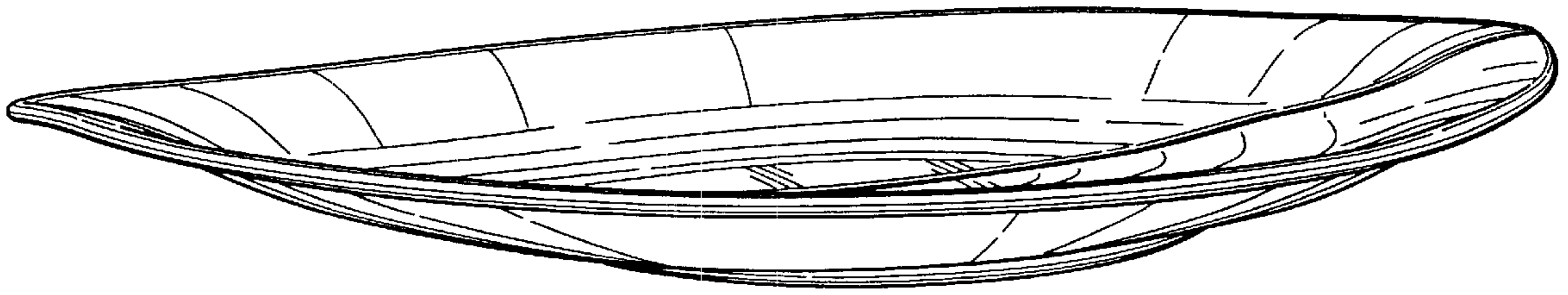


FIG. 2

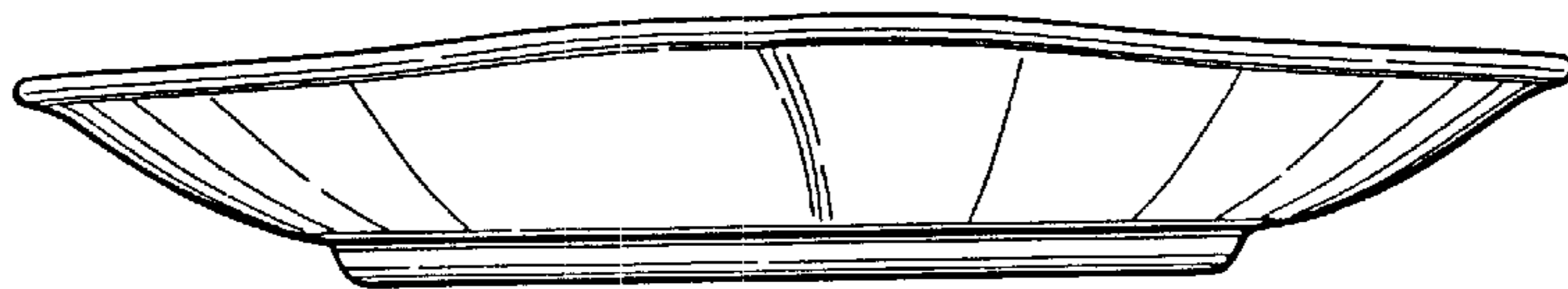


FIG. 3

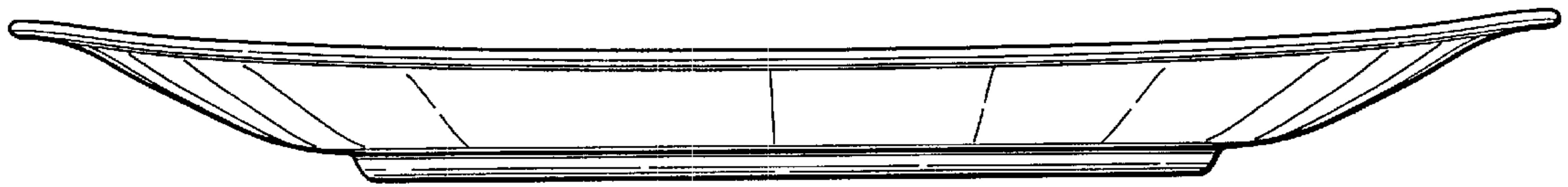
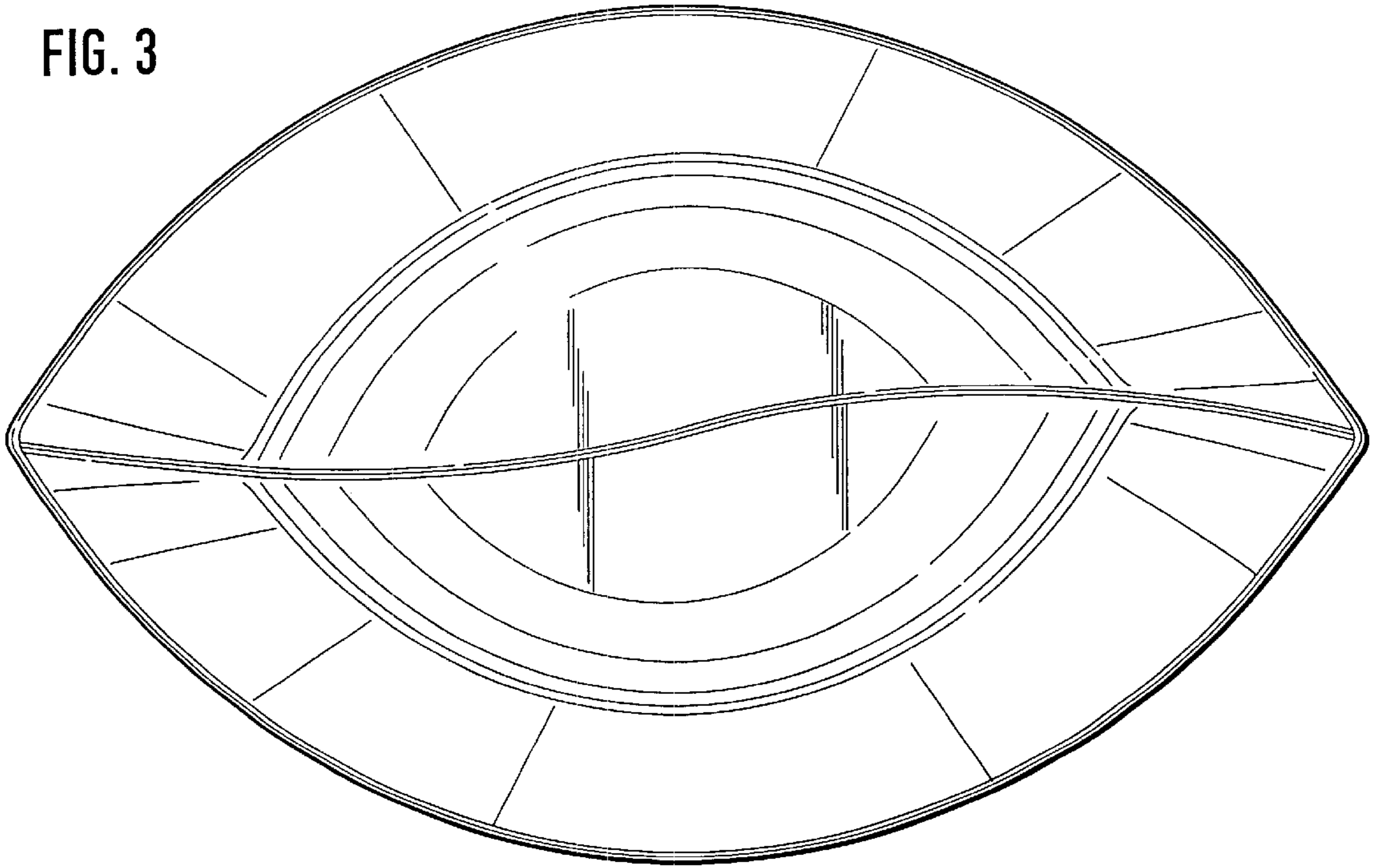


FIG. 4

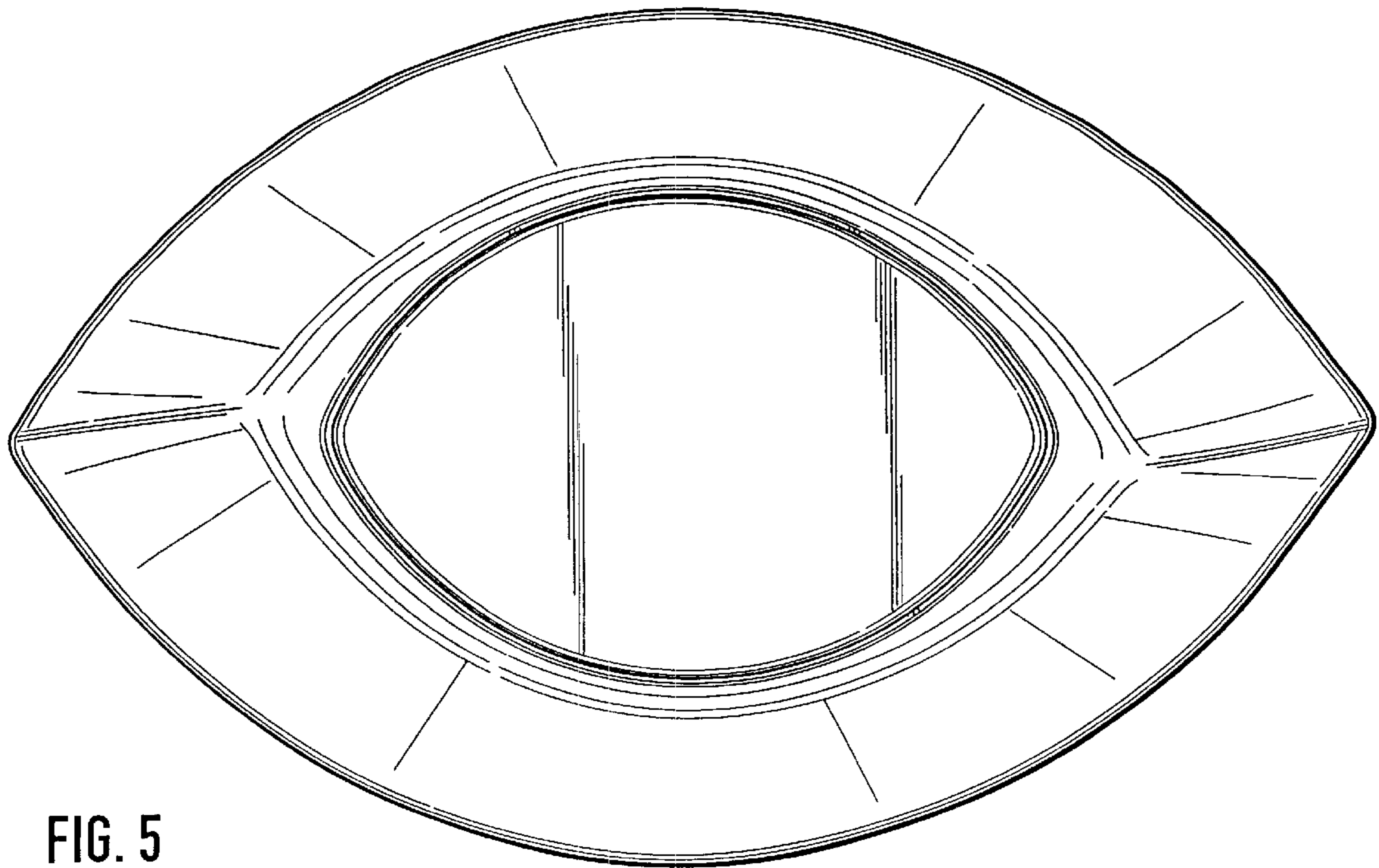


FIG. 5