



US00D472647S

(12) **United States Design Patent**
Suits

(10) **Patent No.:** **US D472,647 S**

(45) **Date of Patent:** **** Apr. 1, 2003**

(54) **WINDOW FRAME ASSEMBLY**

(75) Inventor: **Bevan D. Suits**, Decatur, GA (US)

(73) Assignee: **Perkins & Will, S.E.**, Atlanta, GA (US)

(**) Term: **14 Years**

(21) Appl. No.: **29/136,172**

(22) Filed: **Jan. 25, 2001**

(51) **LOC (7) Cl.** **25-02**

(52) **U.S. Cl.** **D25/52**

(58) **Field of Search** D25/60, 52; 52/204.5;
49/504

(56) **References Cited**

U.S. PATENT DOCUMENTS

2,771,970 A	*	11/1956	Geyser	52/204.5
D248,242 S	*	6/1978	Huelsekopf	D25/52
D394,116 S	*	5/1998	Plummer	D25/52

* cited by examiner

Primary Examiner—Doris Clark

(74) *Attorney, Agent, or Firm*—Sutherland, Asbill & Brennan, LLP

(57) **CLAIM**

The ornamental design for a window frame assembly, as shown and described.

DESCRIPTION


FIG. 1 is a perspective view of my new window frame assembly;

FIG. 2 is a front elevational view thereof; and,

FIG. 3 is a right side elevational view thereof; with the left side elevational view being a mirror image thereof.

The broken lines are for illustrative purposes only and form no part of the claimed design.

1 Claim, 3 Drawing Sheets






Figure 1

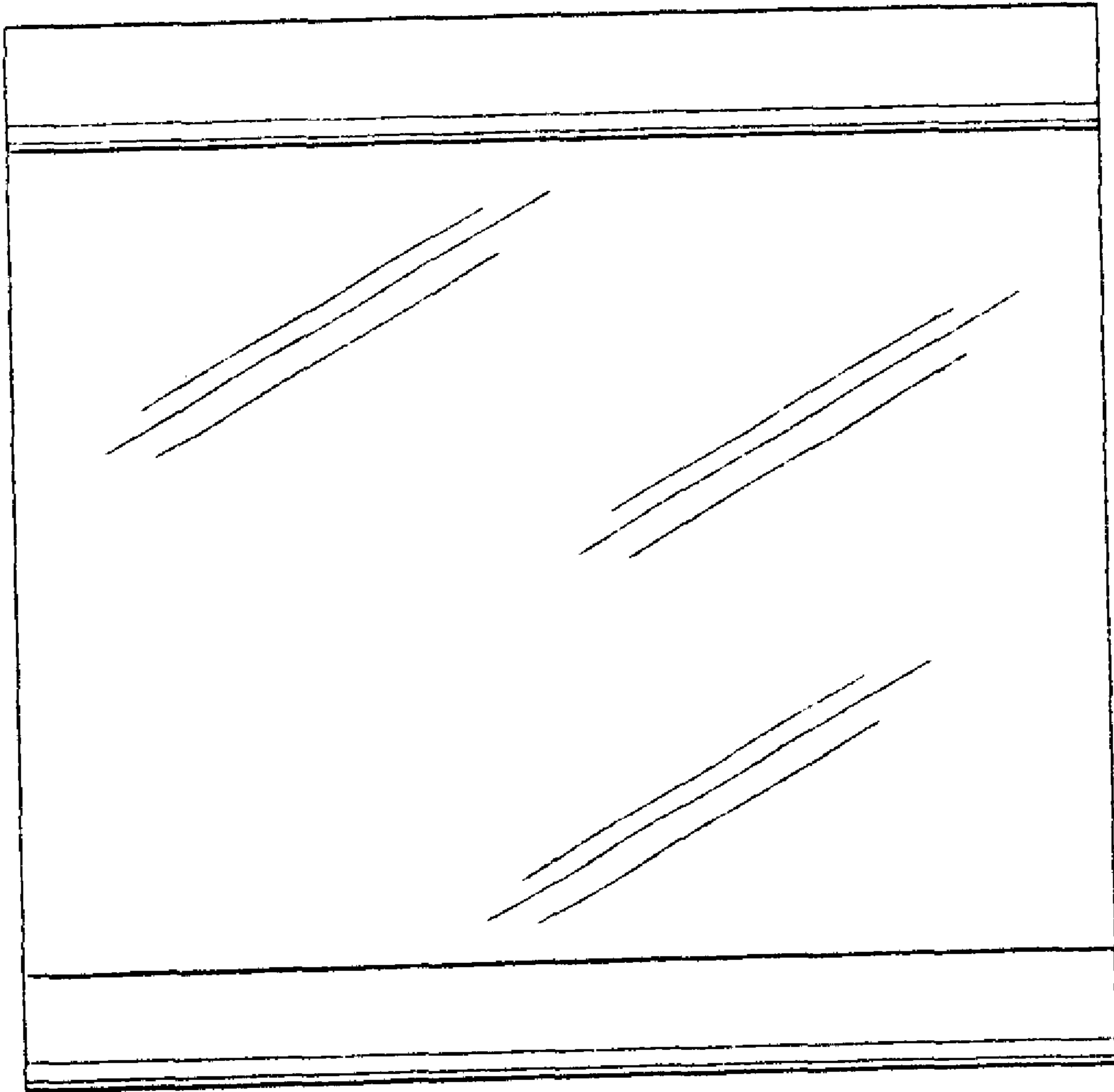


Figure 2

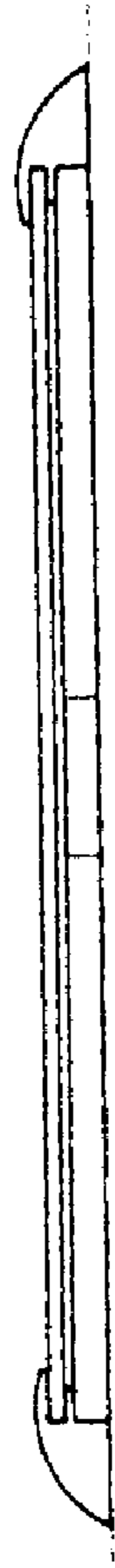


Figure 3