



US00D472460S

(12) **United States Design Patent**
Garcia et al.

(10) **Patent No.:** **US D472,460 S**

(45) **Date of Patent:** **** Apr. 1, 2003**

(54) **FLUID PRODUCT DISPENSER**

(75) Inventors: **Firmin Garcia**, Evreux (FR); **Gerard Cornet**, Blaru (FR)

(73) Assignee: **Valois S.A.**, Le Neubourg (FR)

(**) Term: **14 Years**

(21) Appl. No.: **29/158,461**

(22) Filed: **Apr. 5, 2002**

(30) **Foreign Application Priority Data**

Oct. 30, 2001 (FR) 01 6372

(51) **LOC (7) Cl.** **09-05**

(52) **U.S. Cl.** **D9/300**

(58) **Field of Search** D9/300; 239/333;
222/212, 321.6, 321.8, 321.9, 402.1-402.15,
385

(56) **References Cited**

U.S. PATENT DOCUMENTS

3,474,939 A * 10/1969 O'Donnell et al. 222/320
D218,552 S * 9/1970 Nigre D9/300

D220,941 S * 6/1971 Usen D9/300
4,264,038 A * 4/1981 Nozawa 239/333
D277,549 S * 2/1985 Martinez D9/300
5,918,777 A * 7/1999 Flak 222/212
D430,793 S * 9/2000 Baron D9/300

* cited by examiner

Primary Examiner—Paula A. Mortimer

(74) *Attorney, Agent, or Firm*—Sughrue Mion, PLLC

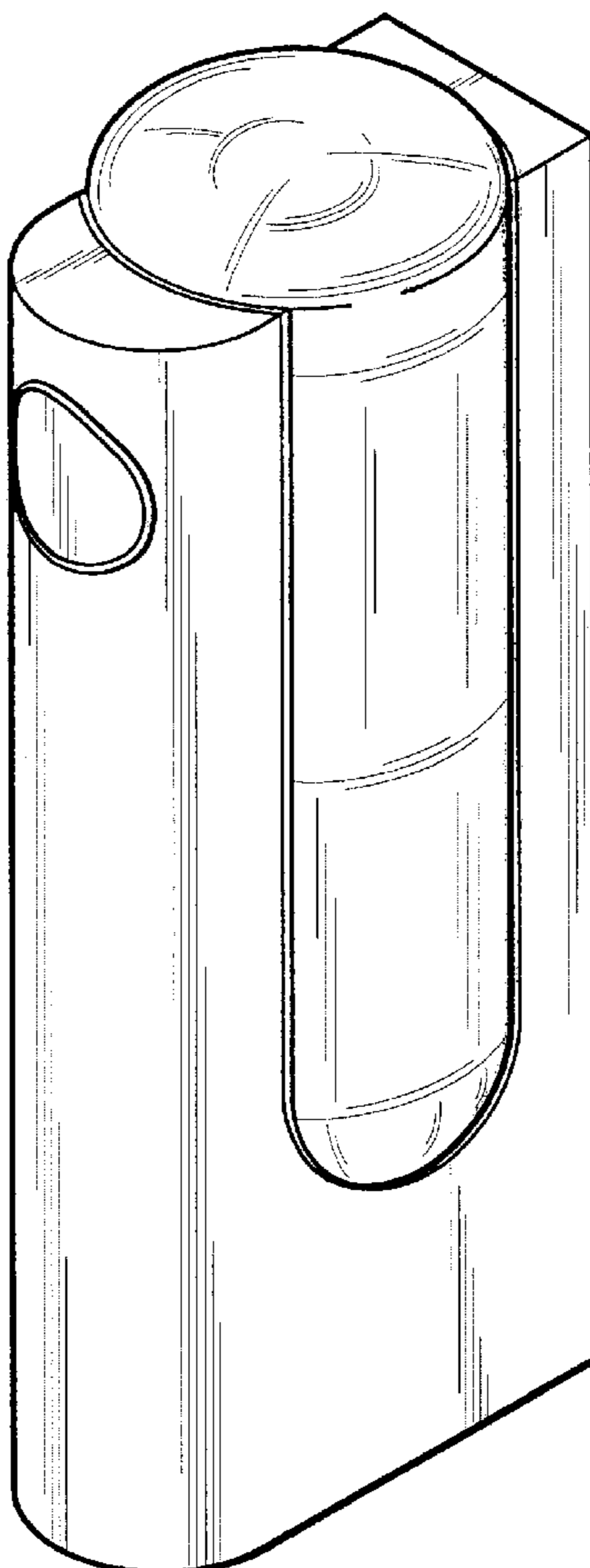
(57) **CLAIM**

The ornamental design for a fluid product dispenser, as shown and described.

DESCRIPTION

FIG. 1 is a prospective view of our fluid product dispenser design from the front, top and right sides;
FIG. 2 is a top view of our design;
FIG. 3 is a bottom view thereof;
FIG. 4 is an elevation view from the right side;
FIG. 5 is an elevation view from the left side;
FIG. 6 is a rear elevation view; and,
FIG. 7 is a front elevation view.

1 Claim, 7 Drawing Sheets



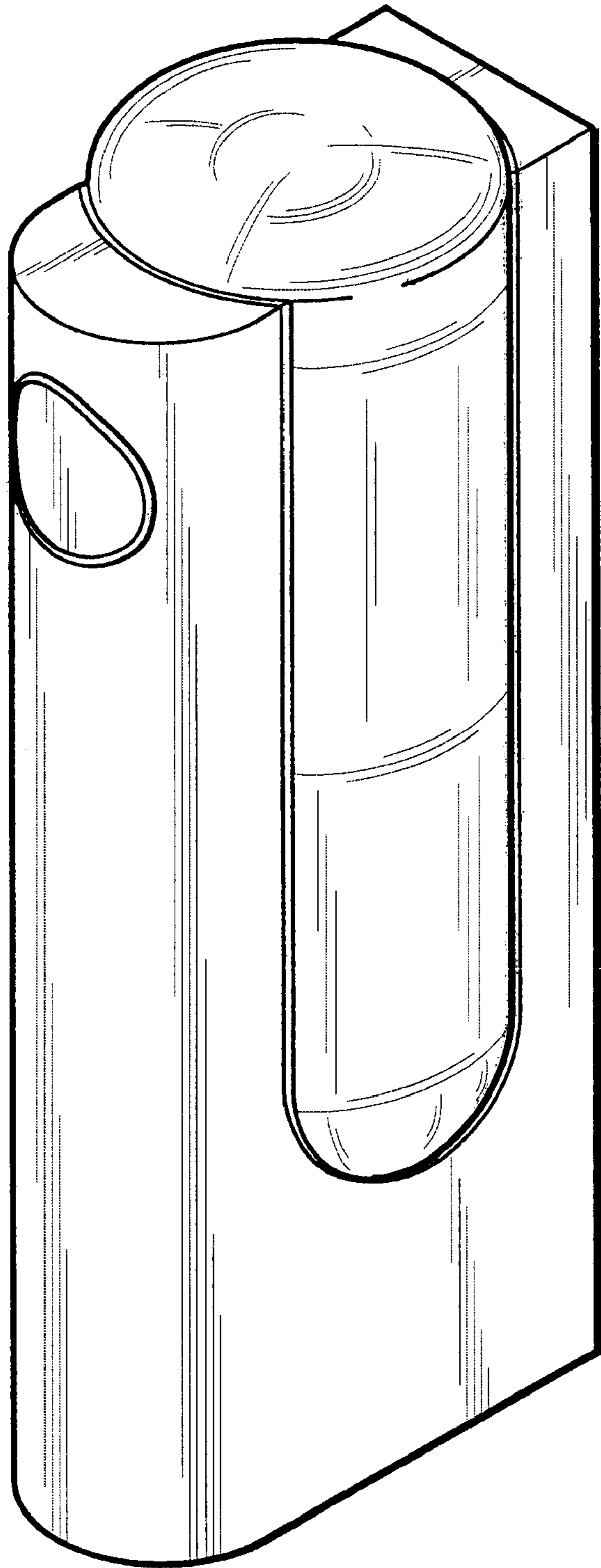


Fig. 1




Fig. 2

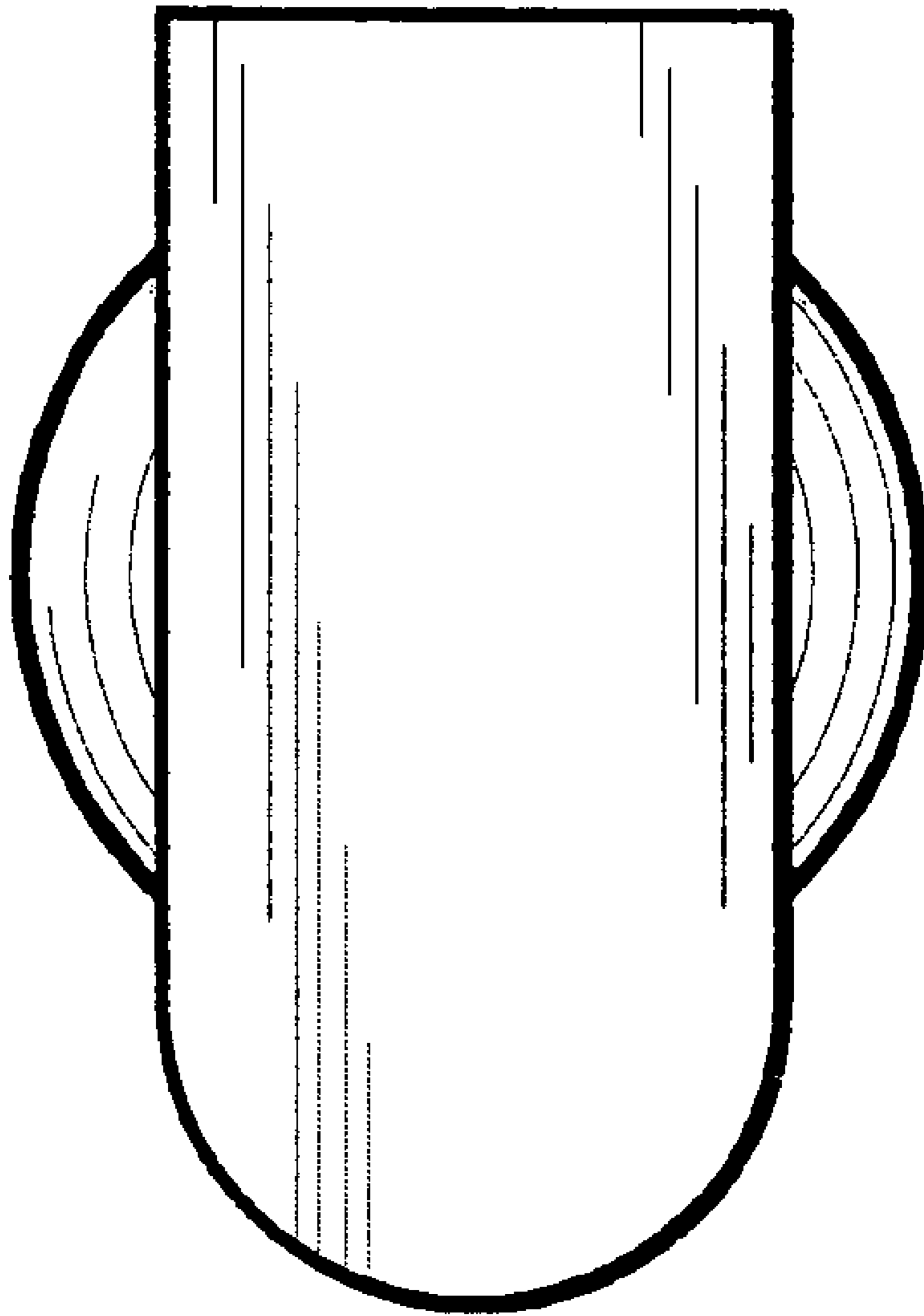


Fig. 3




Fig. 4




Fig. 5




Fig. 6




Fig. 7