



US00D472268S

(12) **United States Design Patent**
van Dijk et al.

(10) **Patent No.:** **US D472,268 S**

(45) **Date of Patent:** **** Mar. 25, 2003**

(54) **COLOR FAN**

4,992,050 A * 2/1991 Edwards 434/98
5,174,758 A * 12/1992 Abramson 434/98

(75) Inventors: **Mattheus Bernardus van Dijk**,
Amsterdam (NL); **Marinus Jacobus**
Konings, Amsterdam (NL)

OTHER PUBLICATIONS

(73) Assignee: **Akzo Nobel N.V.**, Arnhem (NL)

European Search Report, EP 99 20 4332, dated May 16, 2000.

(**) Term: **14 Years**

Visual Systems Co., Inc., 1979, p. 25, see circled color sample books, right side.*

(21) Appl. No.: **29/125,092**

Visual Systems Co., Inc., 1986, p. 19, see circled color sample book, lower left.*

(22) Filed: **Jun. 16, 2000**

Adcom, Inc., 1989, p. 13, see circled color sample book, page center.*

(30) **Foreign Application Priority Data**

* cited by examiner

Dec. 16, 1999 (XH) DM/050 685

Primary Examiner—Martie K. Holtje

(51) **LOC (7) Cl.** **19-06**

(74) *Attorney, Agent, or Firm*—Joan M. McGillicuddy

(52) **U.S. Cl.** **D19/35**

(57) **CLAIM**

(58) **Field of Search** D3/299; D19/35,
D19/36, 59; 434/81, 84, 96, 97, 98, 101,
102, 103, 104; 206/1.7, 1.8, 1.9, 472

The ornamental design for a color fan, as shown and described.

(56) **References Cited**

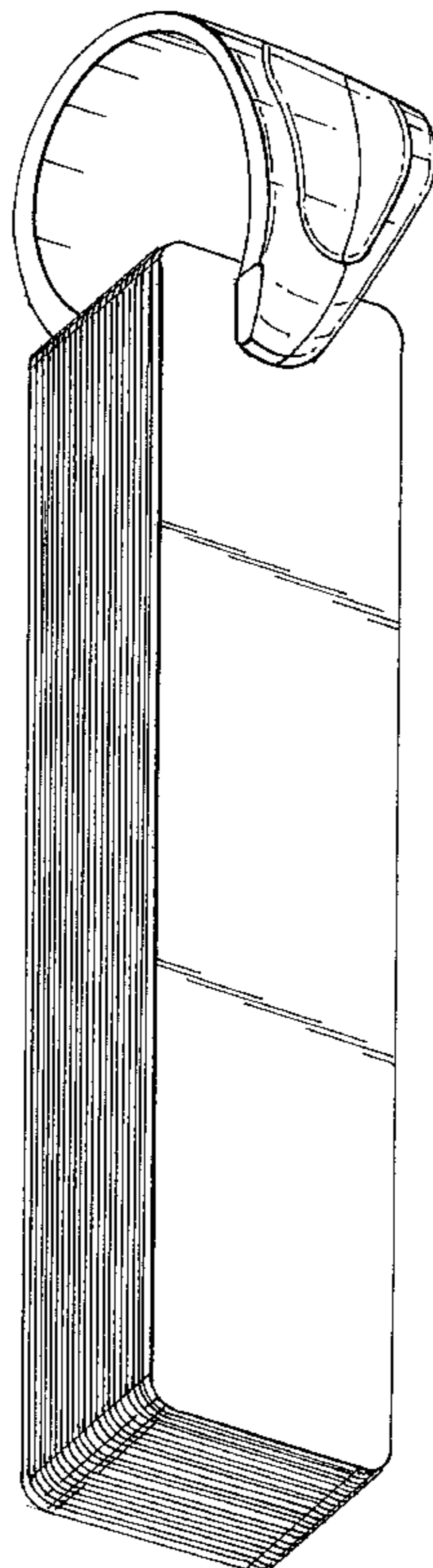
DESCRIPTION

U.S. PATENT DOCUMENTS

- 1,363,709 A 12/1920 Bernier
- 2,670,844 A * 3/1954 Steintaal 206/472
- 3,070,905 A * 1/1963 Gaudier-Pons 434/98
- 3,798,798 A * 3/1974 Shore 434/98
- 4,104,809 A * 8/1978 Day et al. 434/104
- 4,377,232 A 3/1983 Reiss 206/44.11
- D275,337 S * 9/1984 Forcan D3/299
- D275,817 S * 10/1984 Keyser D3/299

- FIG. 1 is a front view of a colour fan;
- FIG. 2 is a left side view of the colour fan;
- FIG. 3 is a rear view of the colour fan;
- FIG. 4 is a right side view of the colour fan;
- FIG. 5 is a top view of the colour fan;
- FIG. 6 is a bottom view of the colour fan; and,
- FIG. 7 is a perspective view of the colour fan.

1 Claim, 4 Drawing Sheets






Fig. 1




Fig. 2




Fig. 3




Fig. 4

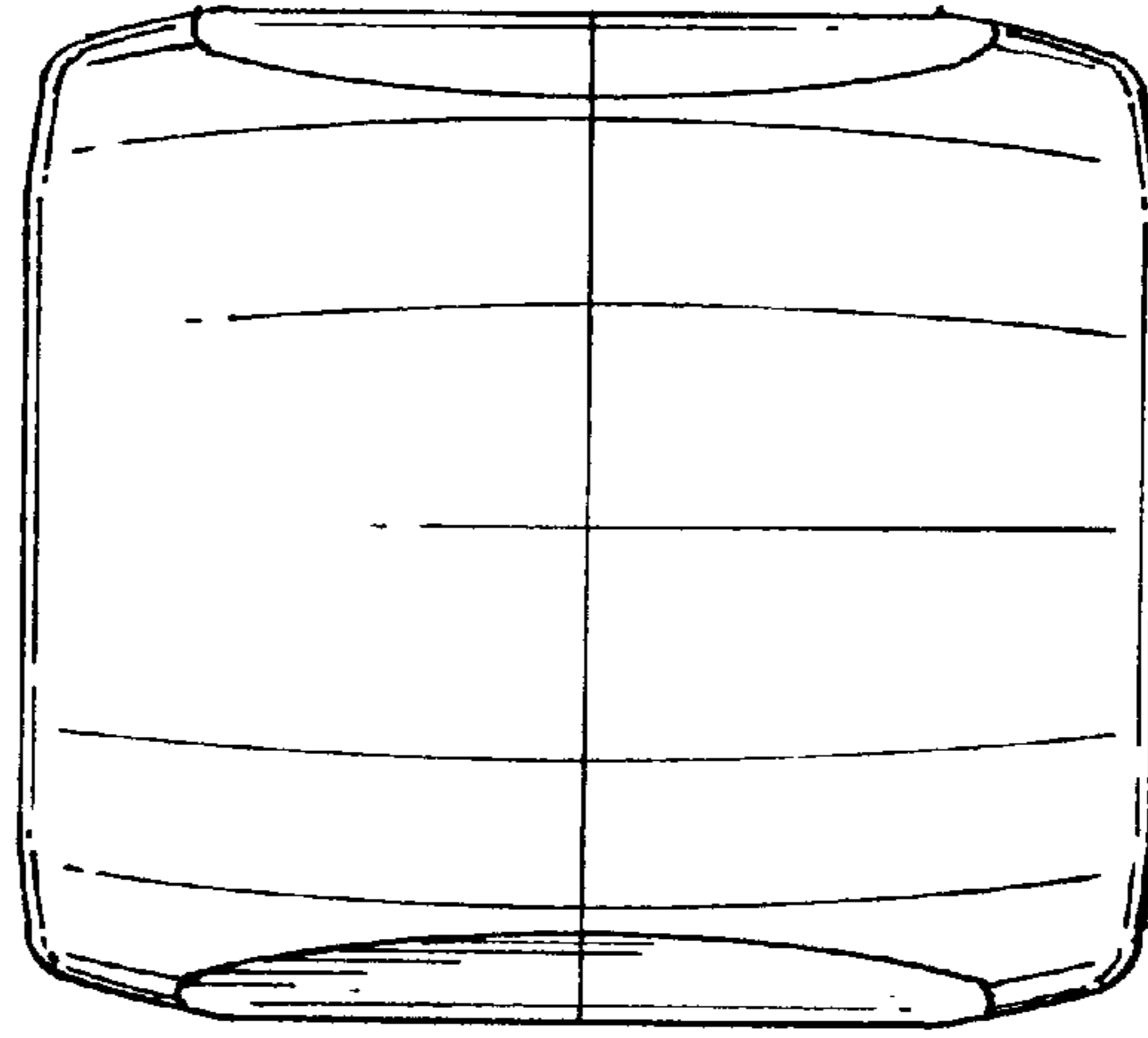


Fig. 5

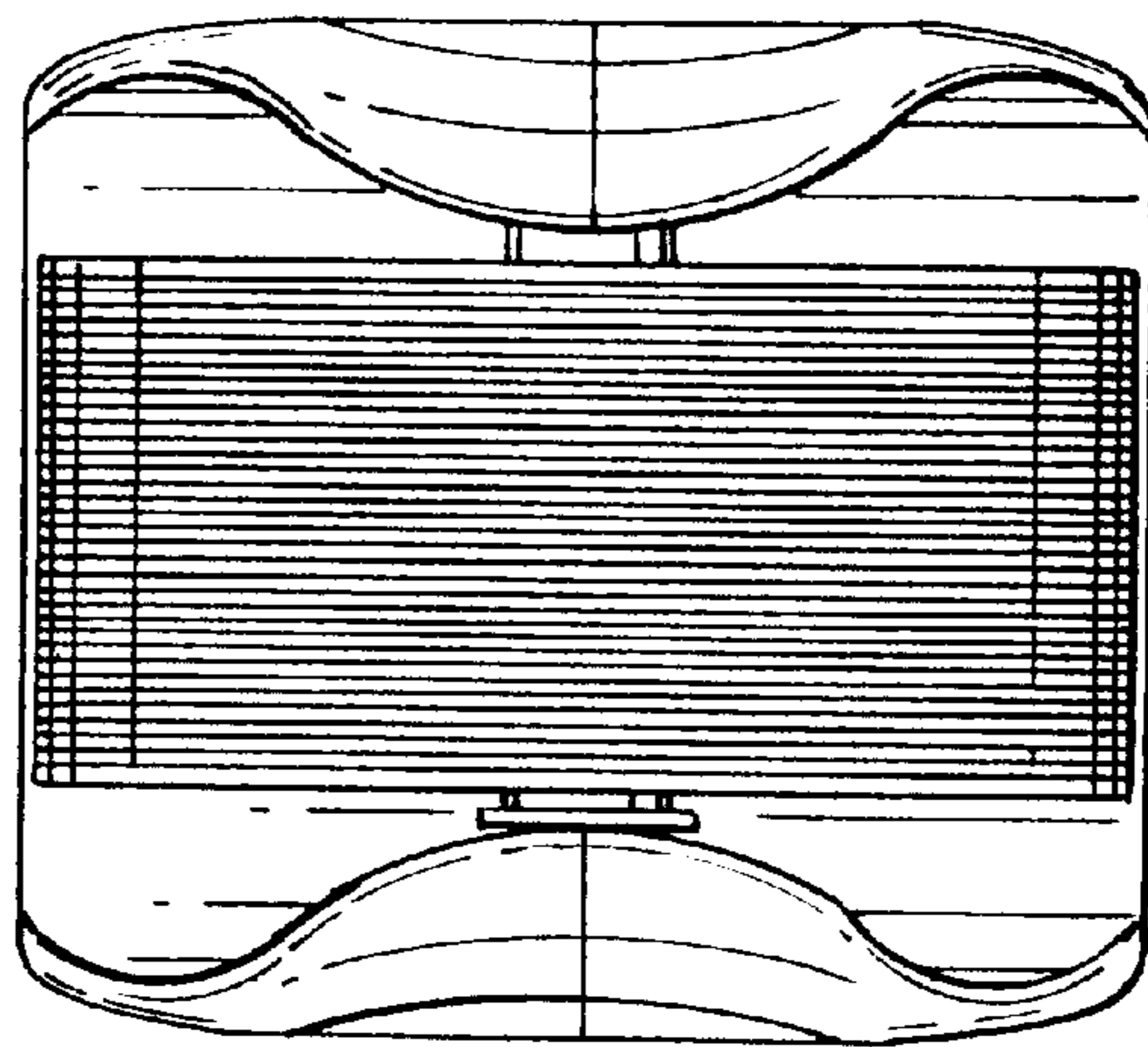


Fig. 6

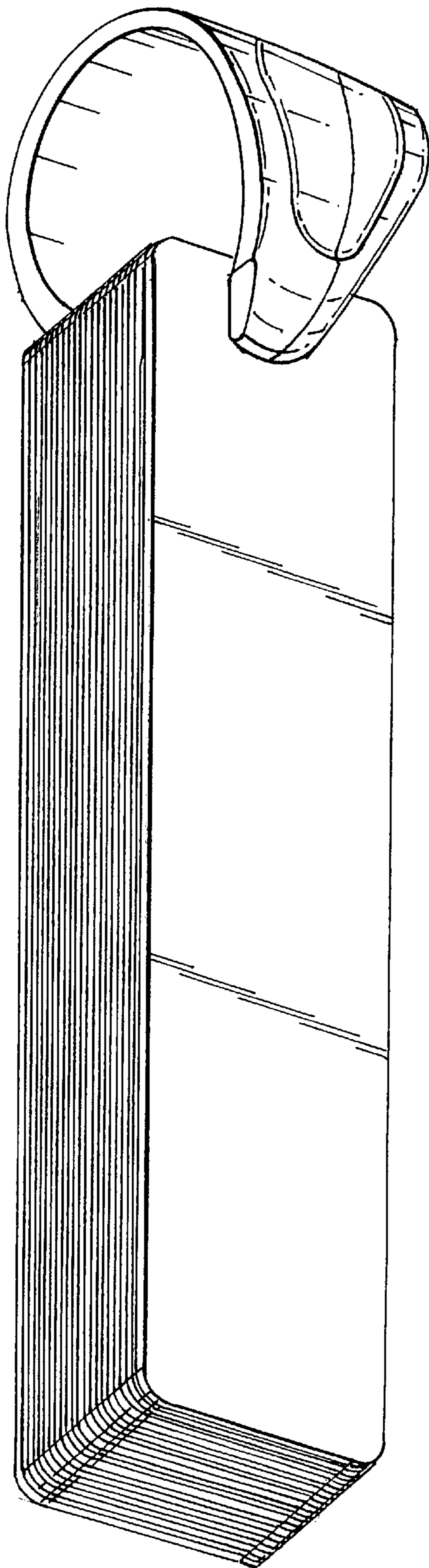


Fig. 7