



US00D471632S

(12) **United States Design Patent**
Dunshee et al.

(10) **Patent No.:** **US D471,632 S**

(45) **Date of Patent:** **** Mar. 11, 2003**

(54) **MEDICAL ARTICLE**

(75) Inventors: **Wayne K. Dunshee**, Maplewood, MN (US); **Mark A. Schonewill**, Bloomington, MN (US)

(73) Assignee: **3M Innovative Properties Company**, St. Paul, MN (US)

(**) Term: **14 Years**

(21) Appl. No.: **29/165,634**

(22) Filed: **Aug. 14, 2002**

Related U.S. Application Data

(62) Division of application No. 29/141,272, filed on May 2, 2001.

(51) **LOC (7) Cl.** **24-04**

(52) **U.S. Cl.** **D24/189**

(58) **Field of Search** D24/189; 602/41-48, 602/30, 52, 54, 57, 58, 59; 128/DIG. 26

(56) **References Cited**

U.S. PATENT DOCUMENTS

- 2,054,768 A * 9/1936 Gale, Jr. 602/59
- 2,321,363 A 6/1943 Crowley
- 2,442,111 A 5/1948 Beardsley
- 2,748,766 A 6/1956 Coates

- 2,875,758 A 3/1959 Fuzak et al.
- 3,303,842 A * 2/1967 Horlacher 602/30
- 3,529,597 A * 9/1970 Fuzak 602/58
- 4,534,342 A * 8/1985 Pexa 602/74

OTHER PUBLICATIONS

Curad, Extreme Shapes™, Bandages for fingertip, elbow/knee, or knuckle, Beiersdorf Inc., Wilton, CT 06897 (2000) Photocopy of Packaging—2 pgs).

* cited by examiner

Primary Examiner—Stella Reid

(74) *Attorney, Agent, or Firm*—John A. Burtis

(57) **CLAIM**

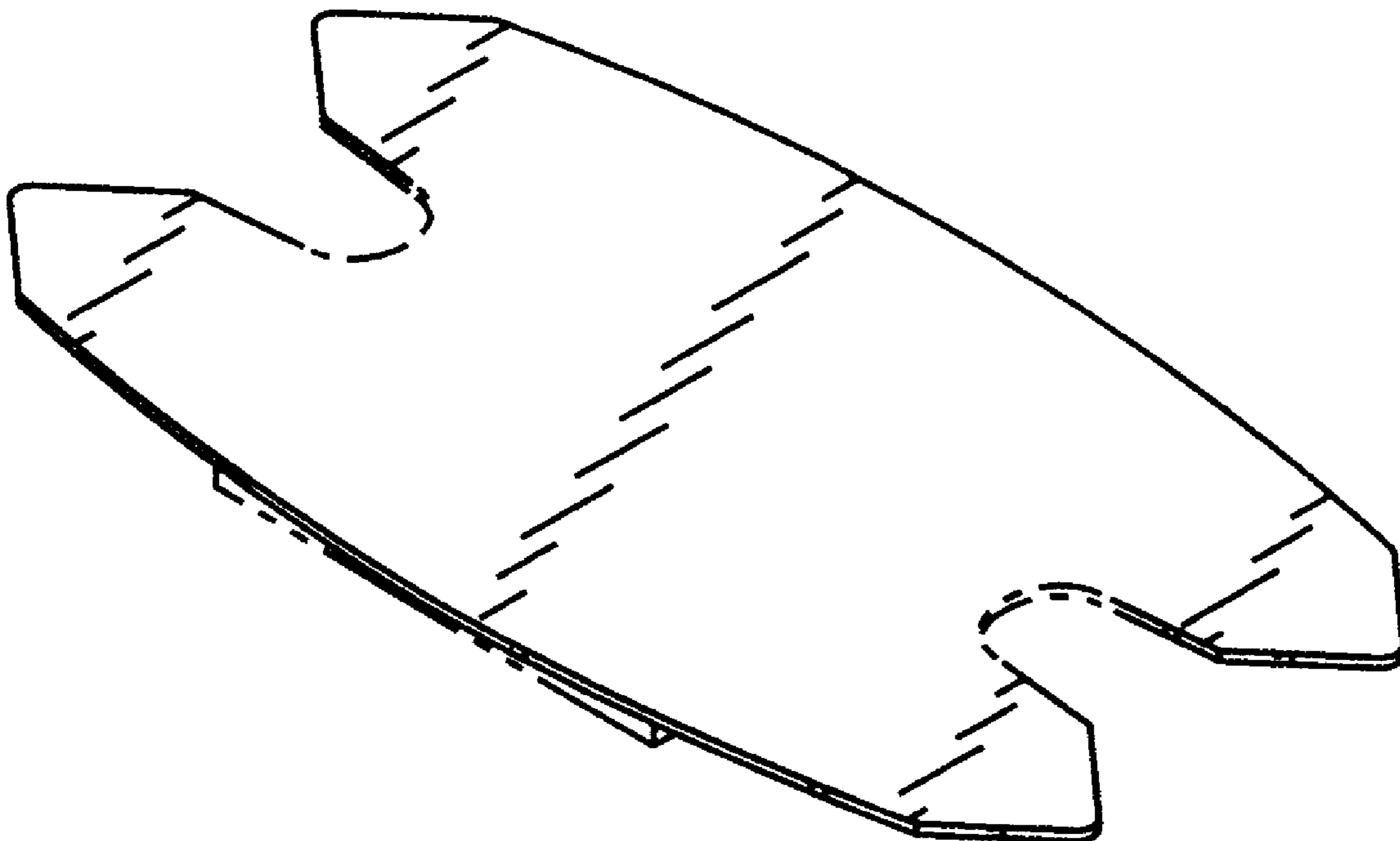
The ornamental design for a medical article, as shown and described.

DESCRIPTION

FIG. 1 is a perspective view of a medical article showing the new design;
FIG. 2 is a top plan view thereof;
FIG. 3 is a bottom plan view thereof;
FIG. 4 is an end view thereof; and,
FIG. 5 is a side view thereof.

The broken lines in the figures are for illustrative purposes only and do not form a part of the claimed design.

1 Claim, 1 Drawing Sheet



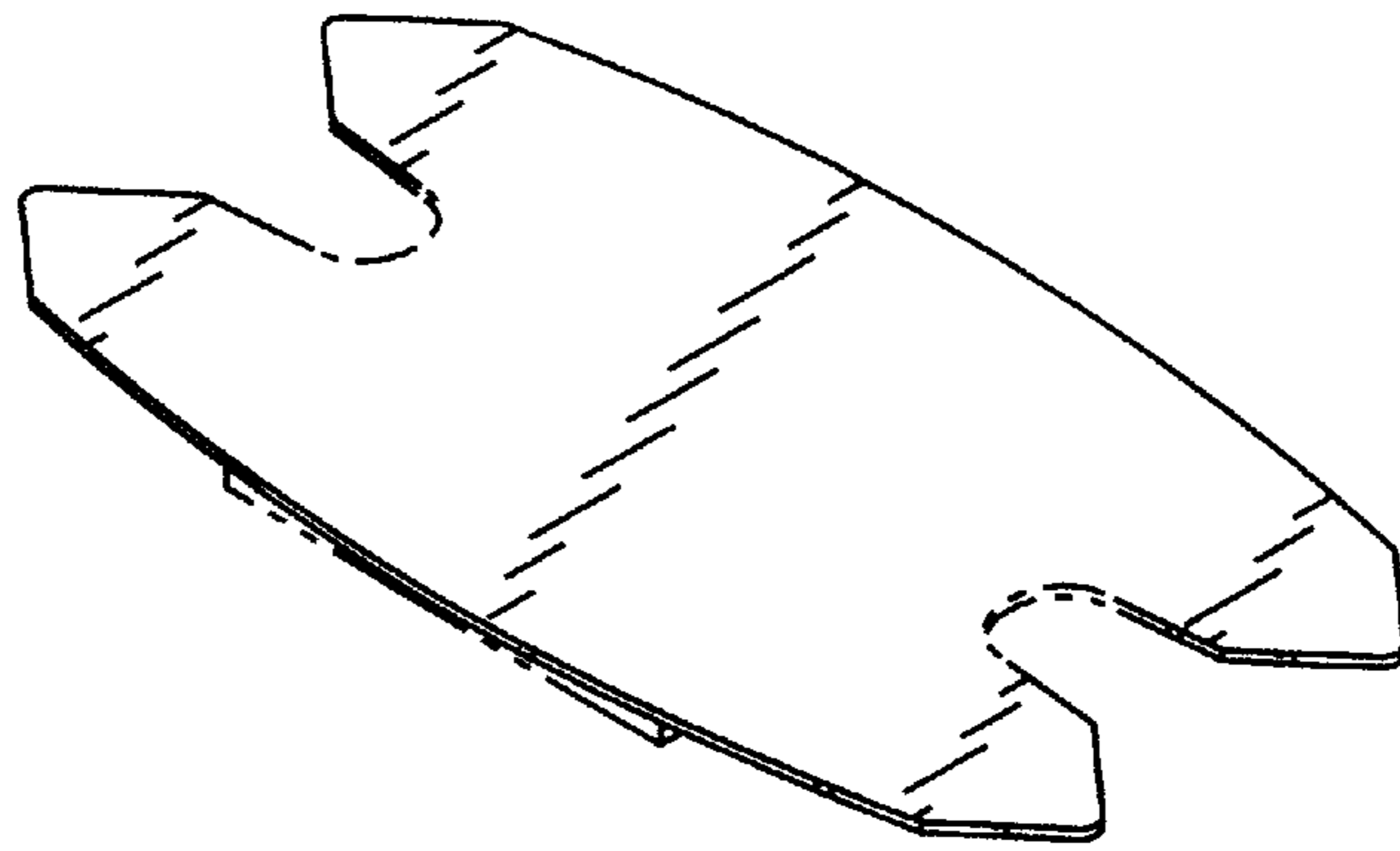


Fig. 1

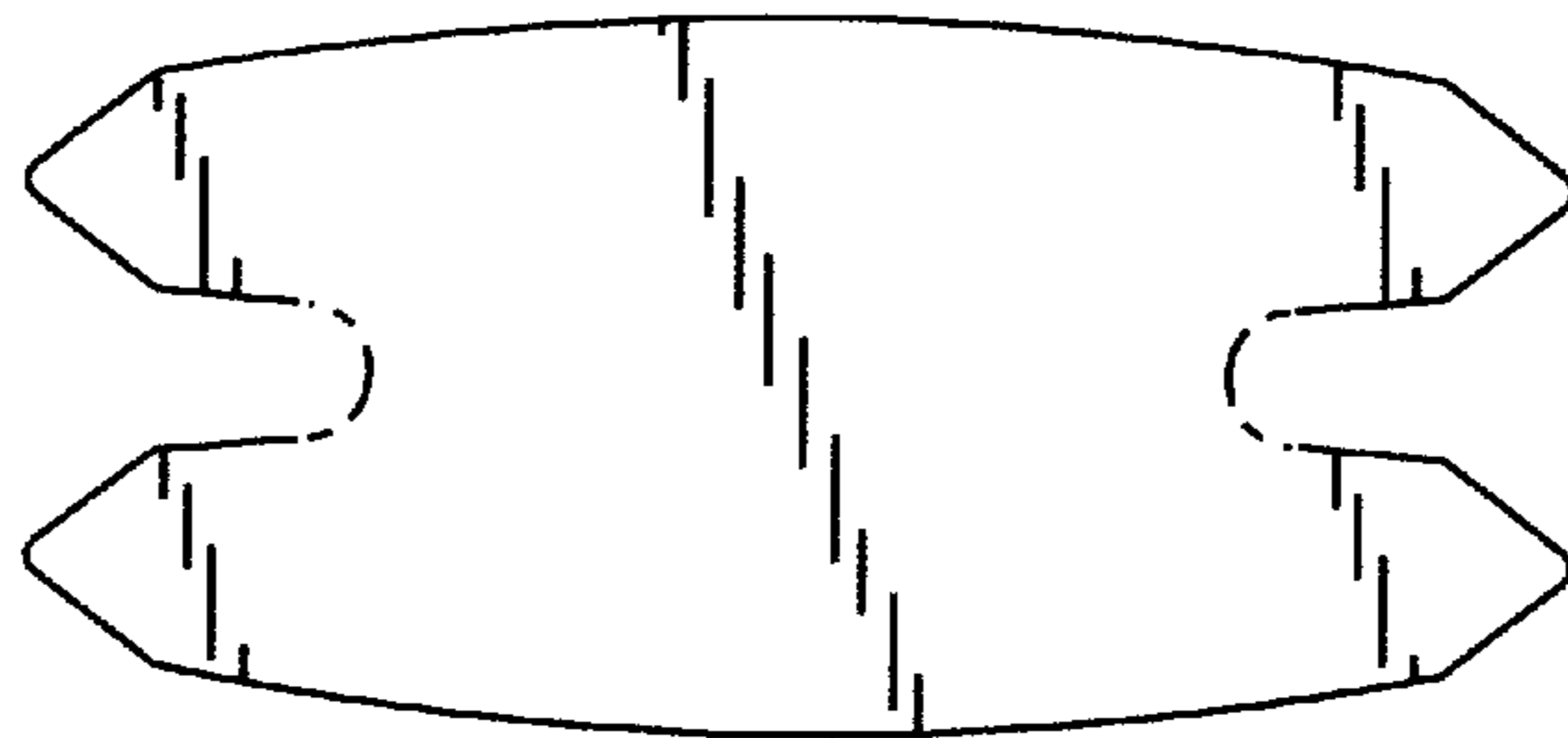


Fig. 2

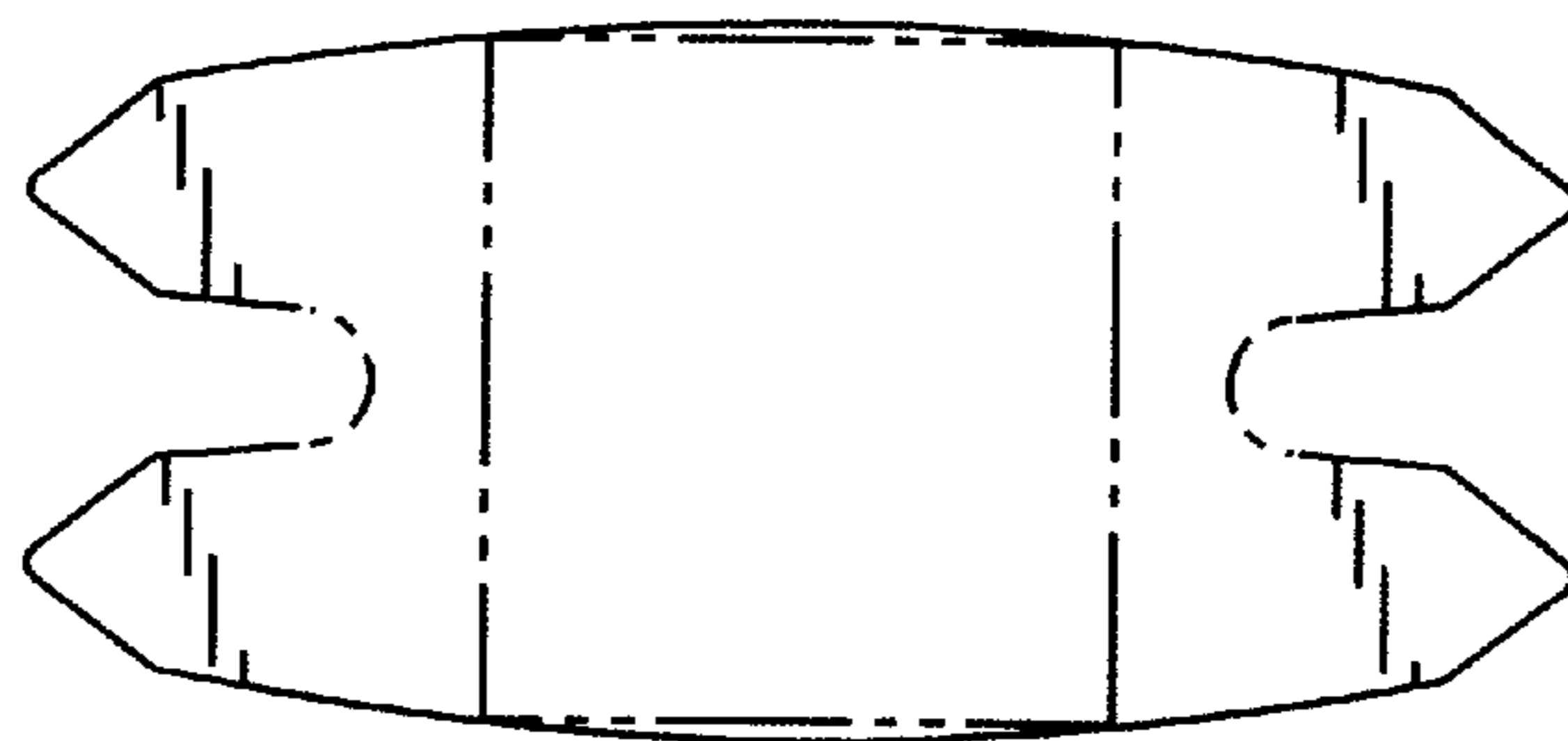


Fig. 3




Fig. 4



Fig. 5