



US00D471481S

(12) **United States Design Patent**
Waldman

(10) **Patent No.:** **US D471,481 S**

(45) **Date of Patent:** **** Mar. 11, 2003**

(54) **COMBINED NAVEL RING AND LOGO PORTION**

6,425,268 B1 * 7/2002 Anderson 63/12

* cited by examiner

(75) Inventor: **Cheryl Gruber Waldman**, Elkhart, IN (US)

Primary Examiner—Ralf Seifert

(74) *Attorney, Agent, or Firm*—Thomas E. Watson

(73) Assignee: **Ring Barers L.L.C.**, Seattle, WA (US)

(57) **CLAIM**

(**) Term: **14 Years**

An ornamental design for a combined navel ring and logo portion, as shown.

(21) Appl. No.: **29/161,646**

DESCRIPTION

(22) Filed: **May 31, 2002**

(51) **LOC (7) Cl.** **11-01**

(52) **U.S. Cl.** **D11/1**

(58) **Field of Search** D11/1, 2, 26, 43,
D11/75; 63/3, 12, 13, 29.1

FIG. 1 is a front view of a combined navel ring and logo portion suited to the positioning of a logo or the like; FIG. 2 is a rear view of the navel ring shown in FIG. 1; FIG. 3 is a first side view of the navel ring shown in FIG. 1; and, FIG. 4 is a second side view of the navel ring shown in FIG. 1.

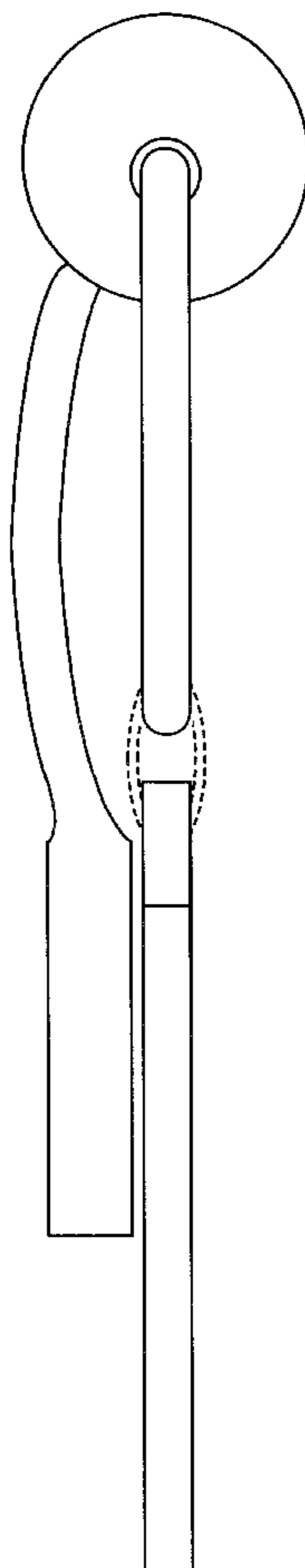
(56) **References Cited**

U.S. PATENT DOCUMENTS

D206,346 S	*	11/1966	Steinman	D11/75
D265,894 S	*	8/1982	Barr	D11/43
6,026,659 A	*	2/2000	Kaping, Jr.	63/12
6,244,073 B1	*	6/2001	Kaping, Jr.	63/12
D447,715 S	*	9/2001	Wilkinson	D11/1
D455,096 S	*	4/2002	Wilkinson	D11/1
D456,732 S	*	5/2002	Wilkinson	D11/1

The dashed lines are shown in the views for illustrative purposes only and form no part of the claimed design, because they (1) represent non-statutory functional subject matter, (2) represent environment for the navel ring and/or (3) they are non-limiting, and therefore disclaimed aspects of the design. The uppermost solid line defines the upper boundary of the claimed design, and the lowermost solid line defines the lower boundary of the claimed design.

1 Claim, 4 Drawing Sheets



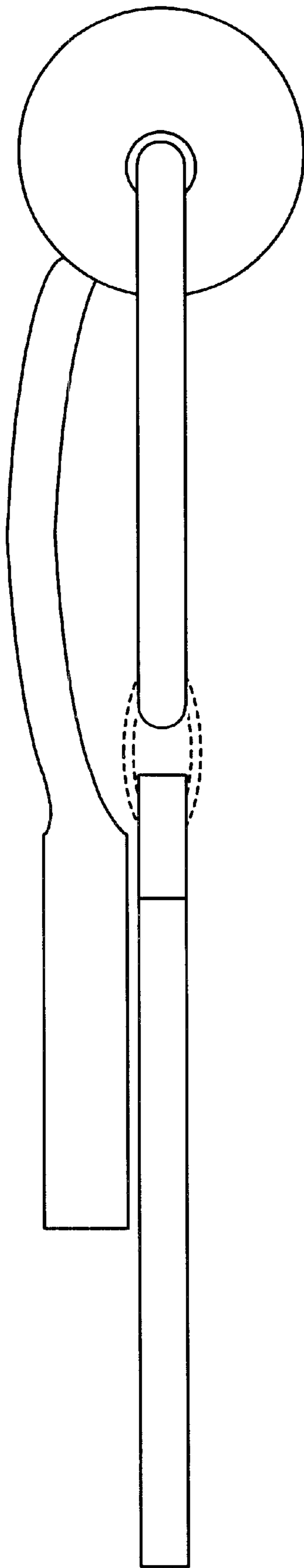
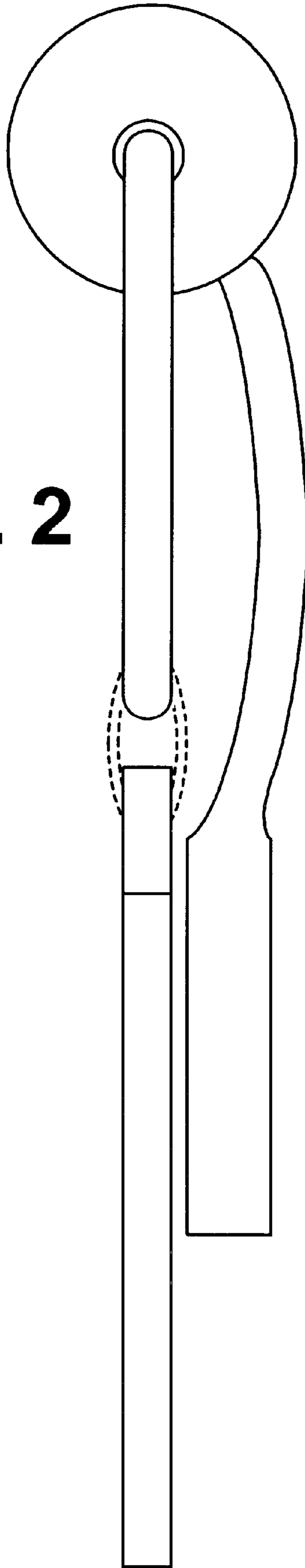


FIG. 1

FIG. 2



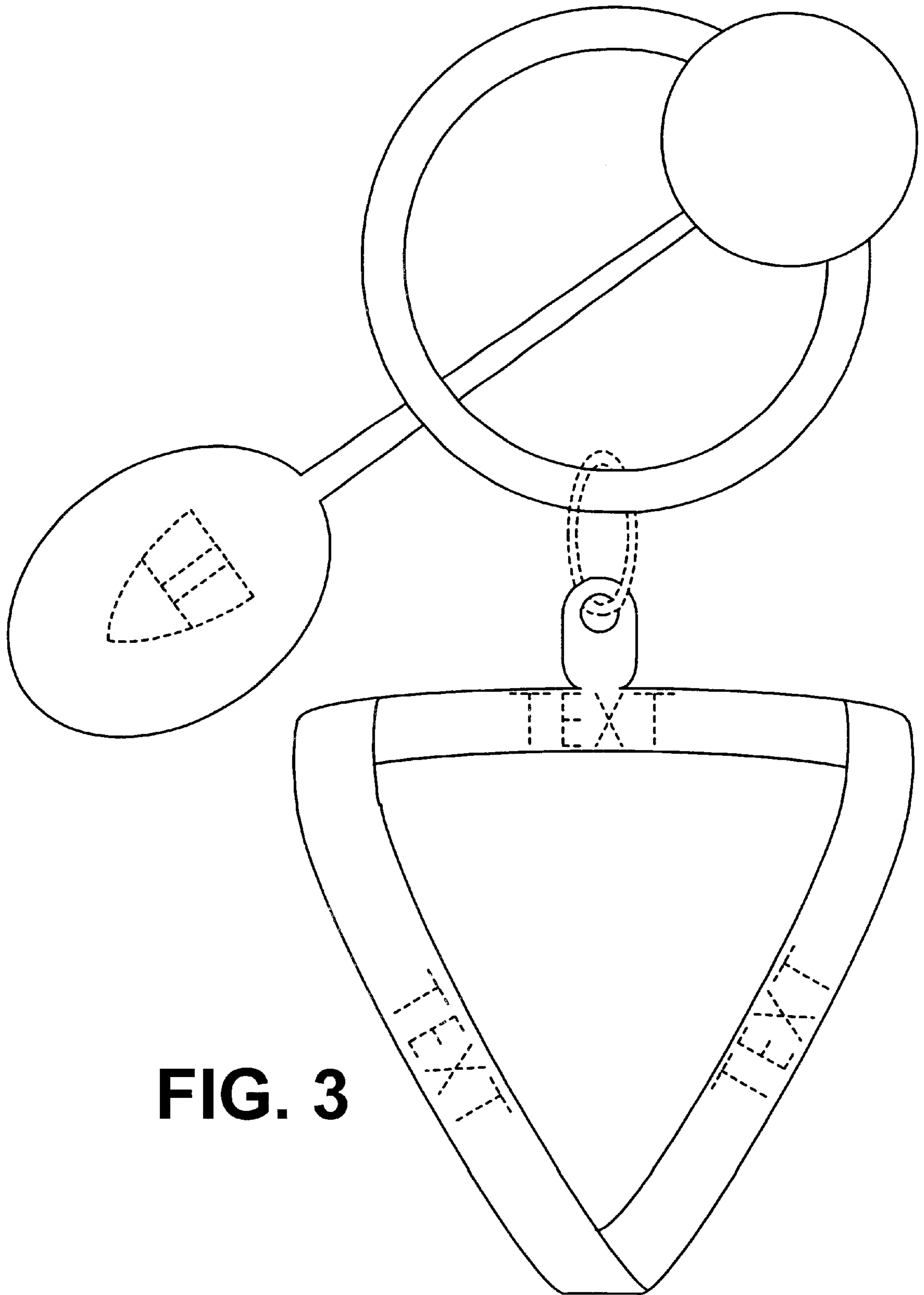


FIG. 3

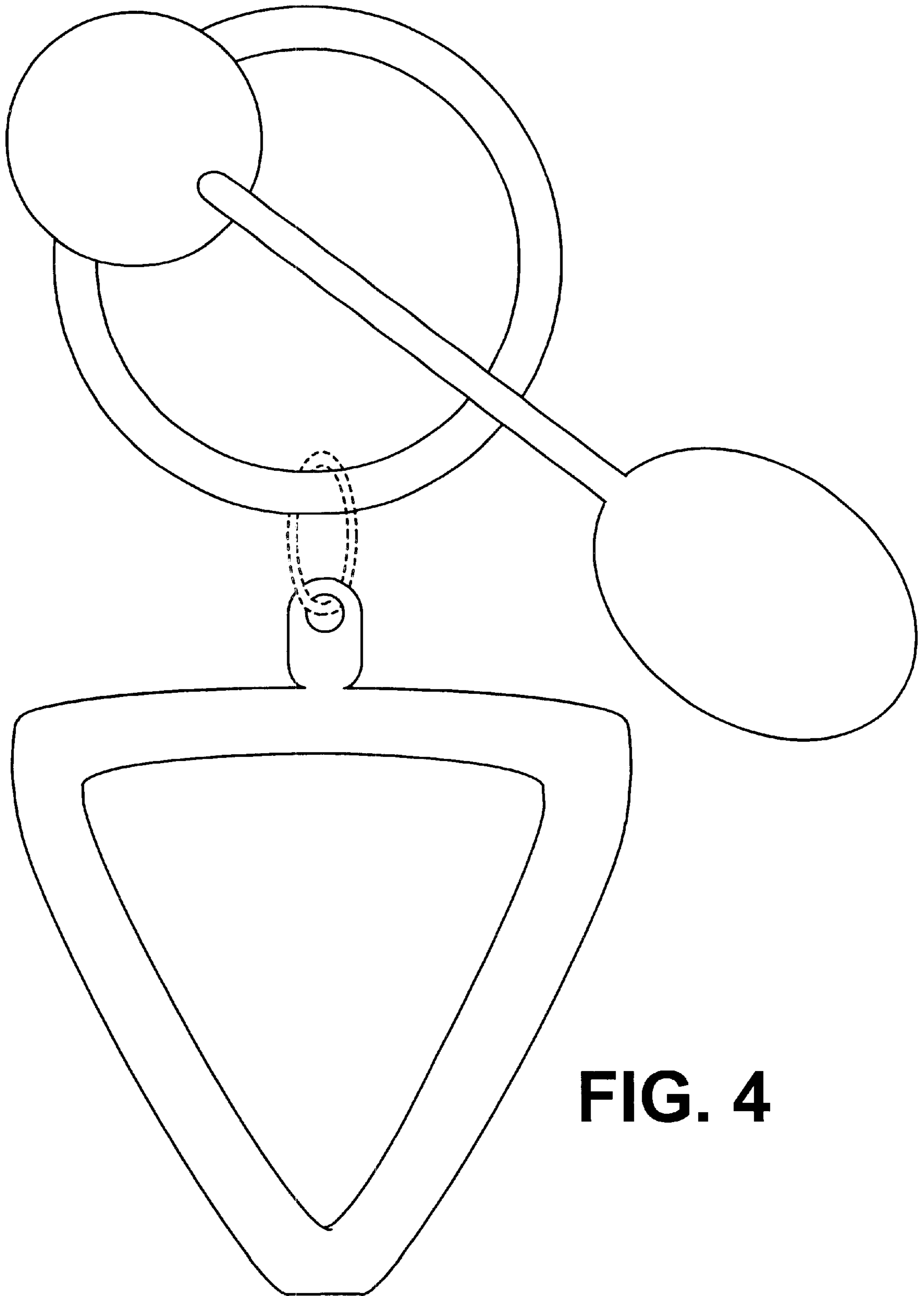


FIG. 4