



US00D469834S

(12) **United States Design Patent**
Saraie

(10) **Patent No.:** **US D469,834 S**

(45) **Date of Patent:** **** Feb. 4, 2003**

(54) **GOLF CLUB HEAD**

(75) Inventor: **Mamoru Saraie, Osaka (JP)**

(73) Assignee: **Mizuno Corporation, Osaka (JP)**

(**) Term: **14 Years**

(21) Appl. No.: **29/146,283**

(22) Filed: **Aug. 7, 2001**

(51) **LOC (7) Cl.** **21-02**

(52) **U.S. Cl.** **D21/749**

(58) **Field of Search** **D21/747-751;**
473/324, 327-331, 350

(56) **References Cited**

U.S. PATENT DOCUMENTS

D328,322 S	*	7/1992	Antonious	D21/747
D362,041 S	*	9/1995	Takahashi et al.	D21/749
D383,819 S	*	9/1997	Takahashi et al.	D21/749
D383,820 S	*	9/1997	Watanabe	D21/749
D428,634 S	*	7/2000	Nagai et al.	D21/759
D428,635 S	*	7/2000	Nagai et al.	D21/759
D444,195 S	*	6/2001	Wahl et al.	D21/748
D445,157 S	*	7/2001	Jones et al.	D21/749
D449,086 S	*	10/2001	Nagai et al.	D21/759

FOREIGN PATENT DOCUMENTS

JP E3-35291 10/1992

JP	1043031	7/1999
JP	1062791	* 3/2000
JP	1087349	10/2000
JP	1087514	10/2000
JP	1087516	10/2000
TW	279731	6/1996
TW	291397	11/1996

* cited by examiner

Primary Examiner—Mitchell Siegel

(74) *Attorney, Agent, or Firm*—Troutman Sanders LLP;
Gerald R. Boss

(57) **CLAIM**

The ornamental design of a golf club head, as shown in the accompanying photographs.

DESCRIPTION

FIG. 1 is a perspective view of a golf club head embodying the present design;
FIG. 2 is a back view of FIG. 1;
FIG. 3 is a front view of FIG. 1;
FIG. 4 is a left side view of FIG. 1;
FIG. 5 is a right side view of FIG. 1;
FIG. 6 is a top plan view of FIG. 1; and,
FIG. 7 is a bottom plan view of FIG. 1.

1 Claim, 2 Drawing Sheets



FIG. 1




FIG. 2




FIG. 3

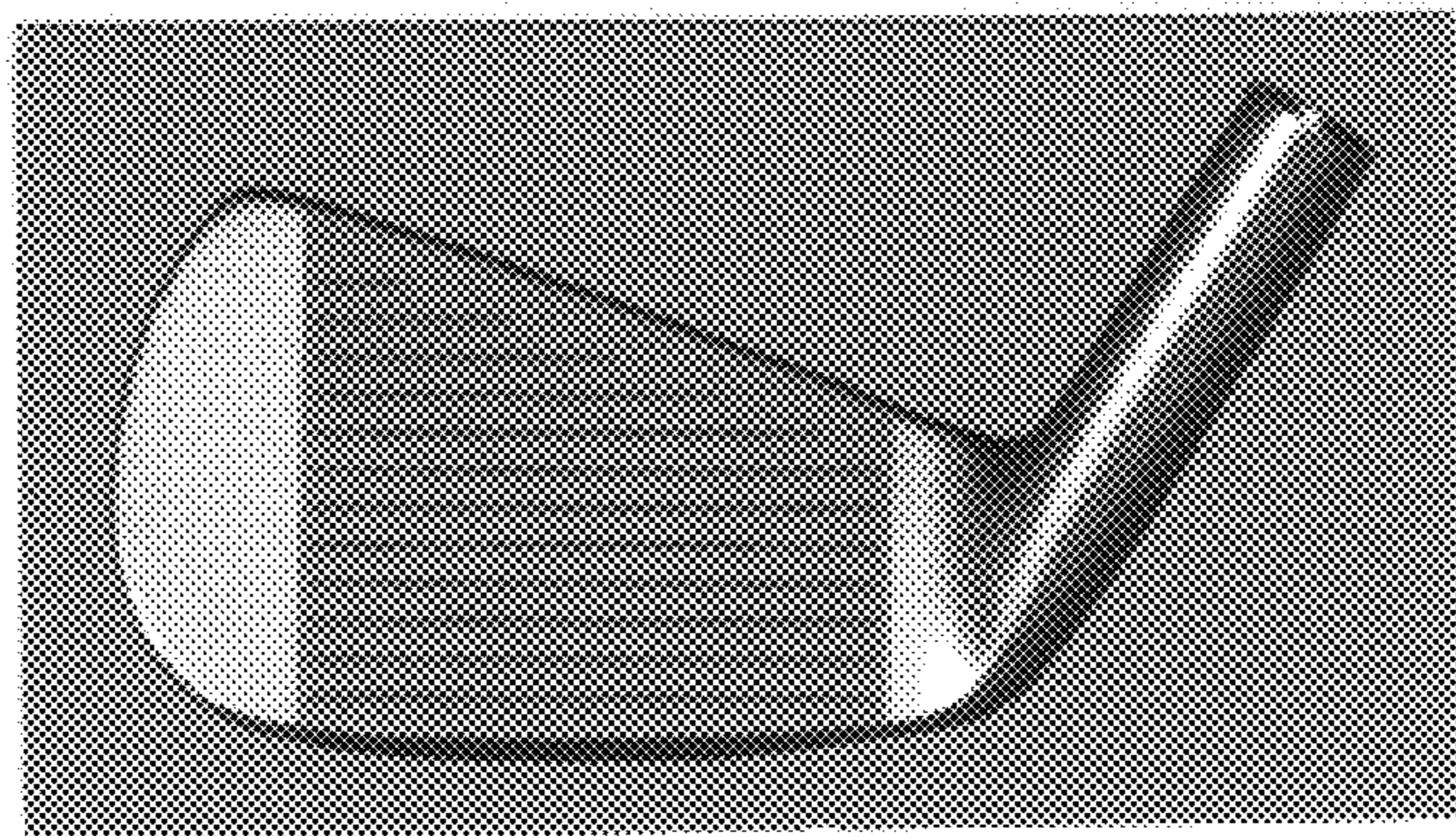


FIG.4




FIG.5




FIG.6




FIG.7

