



US00D468019S

(12) **United States Design Patent**
Slutterback

(10) **Patent No.:** **US D468,019 S**

(45) **Date of Patent:** **** Dec. 31, 2002**

(54) **STAY SUPPORT FOR LIMITING THE MOTION OF A HAND OR A WRIST**

(75) **Inventor:** **E. Gerald Slutterback**, Coral Springs, FL (US)

(73) **Assignee:** **FLA Orthopedics, Inc.**, Miramar, FL (US)

(**) **Term:** **14 Years**

(21) **Appl. No.:** **29/150,857**

(22) **Filed:** **Nov. 30, 2001**

Related U.S. Application Data

(62) Division of application No. 29/140,497, filed on Apr. 19, 2001.

(51) **LOC (7) Cl.** **24-04**

(52) **U.S. Cl.** **D24/190**

(58) **Field of Search** D24/190; 602/20, 602/21, 22

(56) **References Cited**

U.S. PATENT DOCUMENTS

4,561,122 A * 12/1985 Stanley et al. 2/20
4,850,341 A * 7/1989 Fabry et al. 601/40

5,214,799 A * 6/1993 Fabry 2/161.6
5,404,591 A * 4/1995 Brinnand et al. 2/20
5,766,141 A * 6/1998 Gould 602/21
5,826,276 A * 10/1998 Garceau-Verbeck 2/161.1
6,006,751 A * 12/1999 Spitzer 128/878
D438,625 S * 3/2001 Kellogg D24/190
6,199,211 B1 * 3/2001 Franzolino 2/161.6

* cited by examiner

Primary Examiner—Stella Reid

(74) *Attorney, Agent, or Firm*—Dougherty & Clements LLP

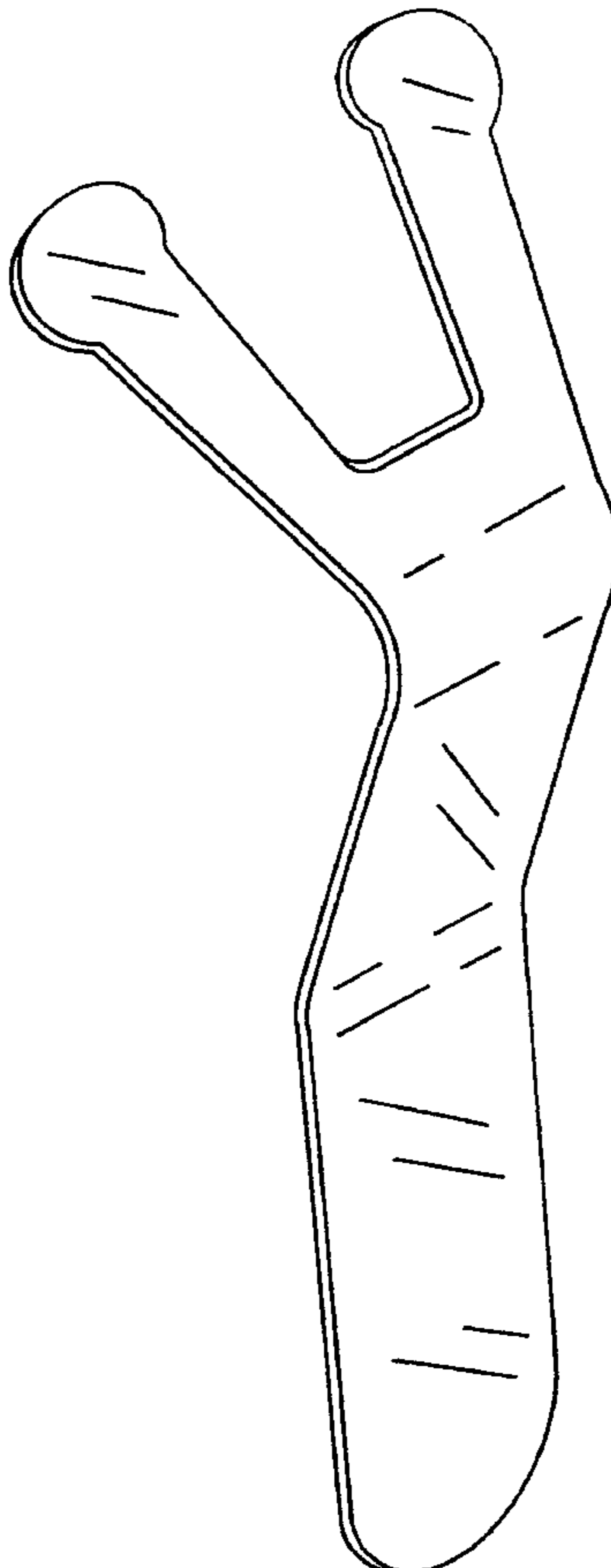
(57) **CLAIM**

The ornamental design for a stay support for limiting the motion of a hand or a wrist, as shown and described.

DESCRIPTION

FIG. 1 is a front view of a stay support for limiting the motion of a hand or a wrist showing my new design; FIG. 2 is a left side view of the stay support for limiting the motion of a hand or a wrist of FIG. 1 on a larger scale; the right side view being a mirror image; FIG. 3 is a perspective view of the stay support for limiting the motion of a hand or a wrist of FIG. 1; and, FIG. 4 is a top view thereof.

1 Claim, 2 Drawing Sheets



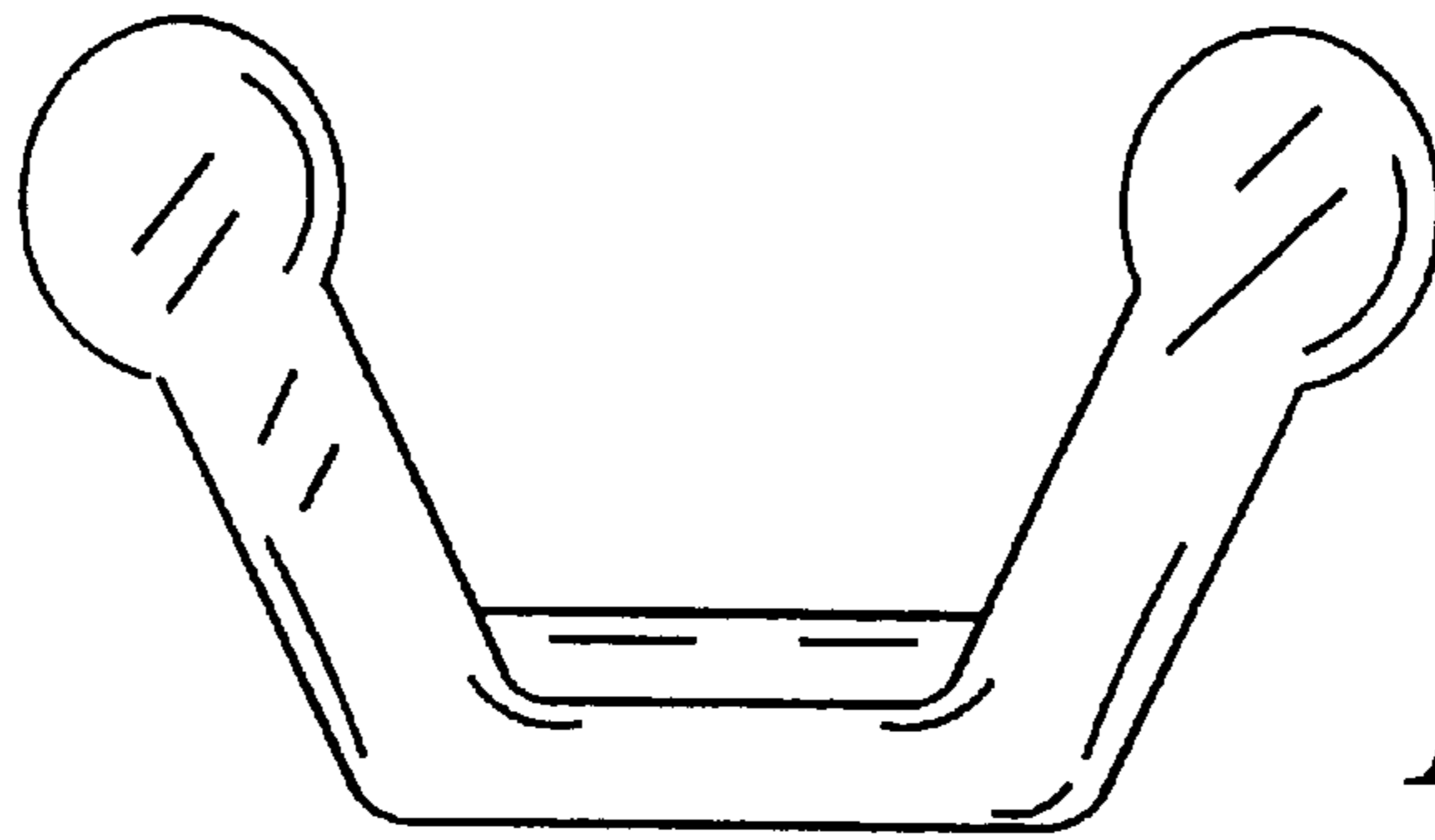


Fig. 4

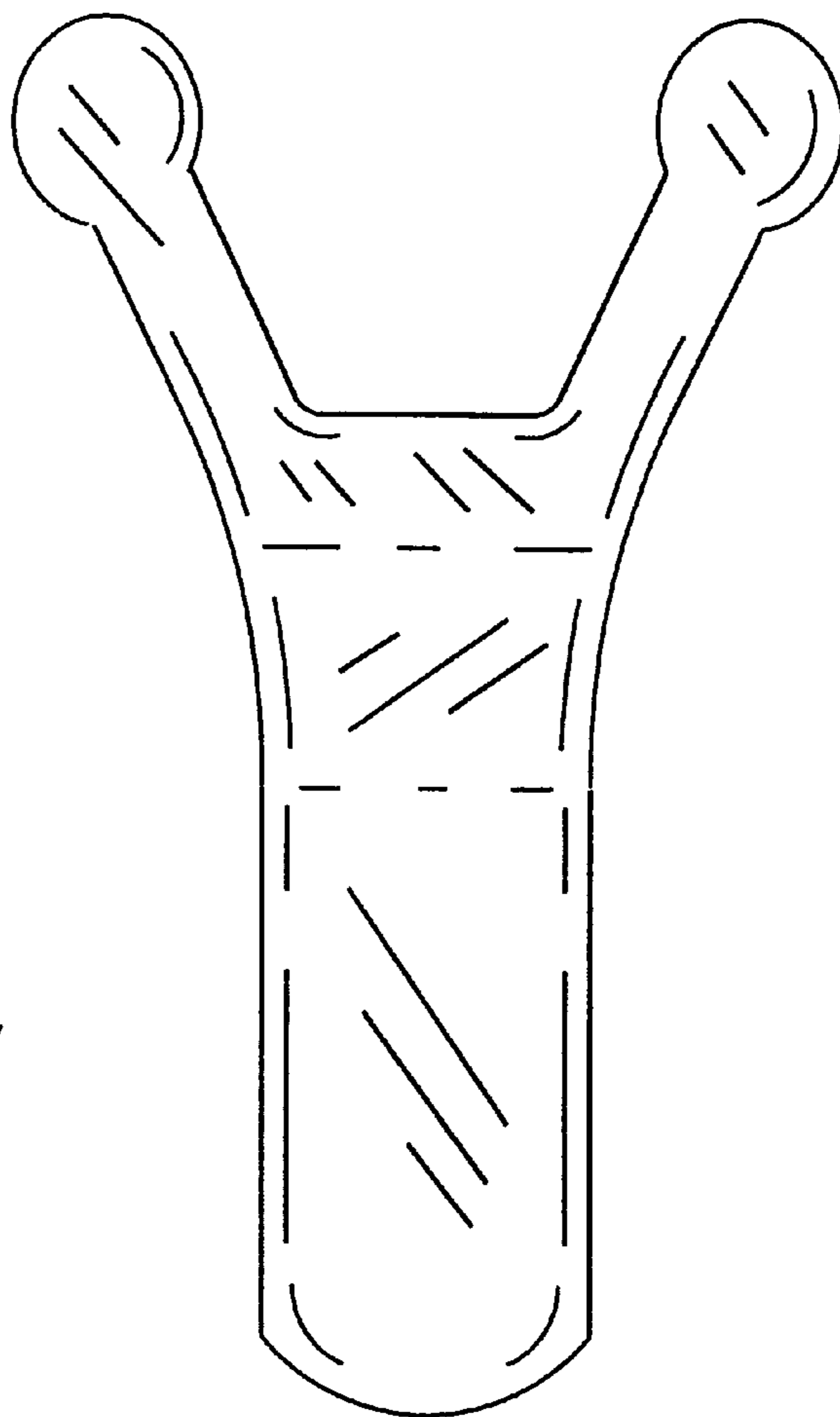


Fig. 1

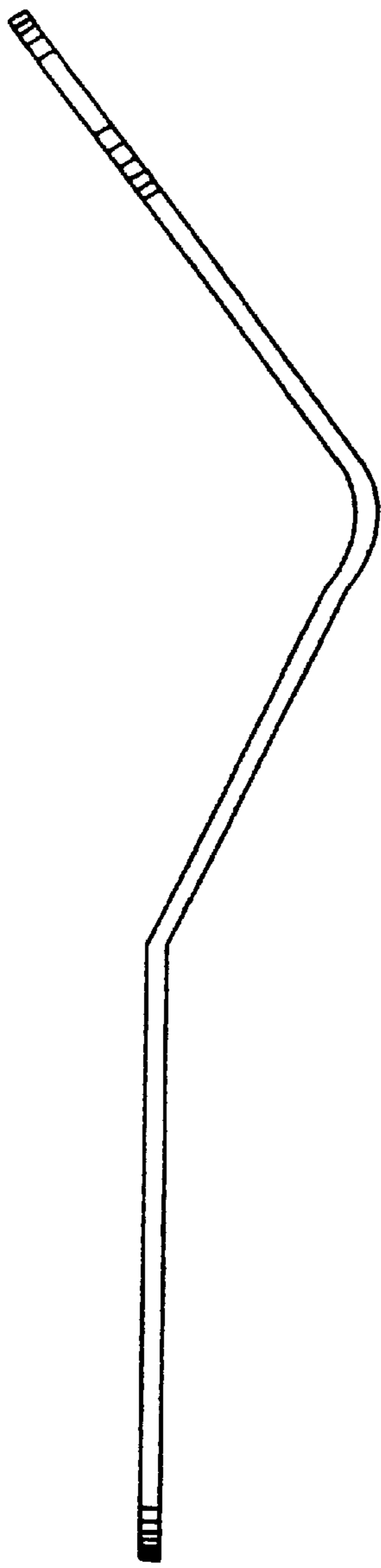


Fig. 2

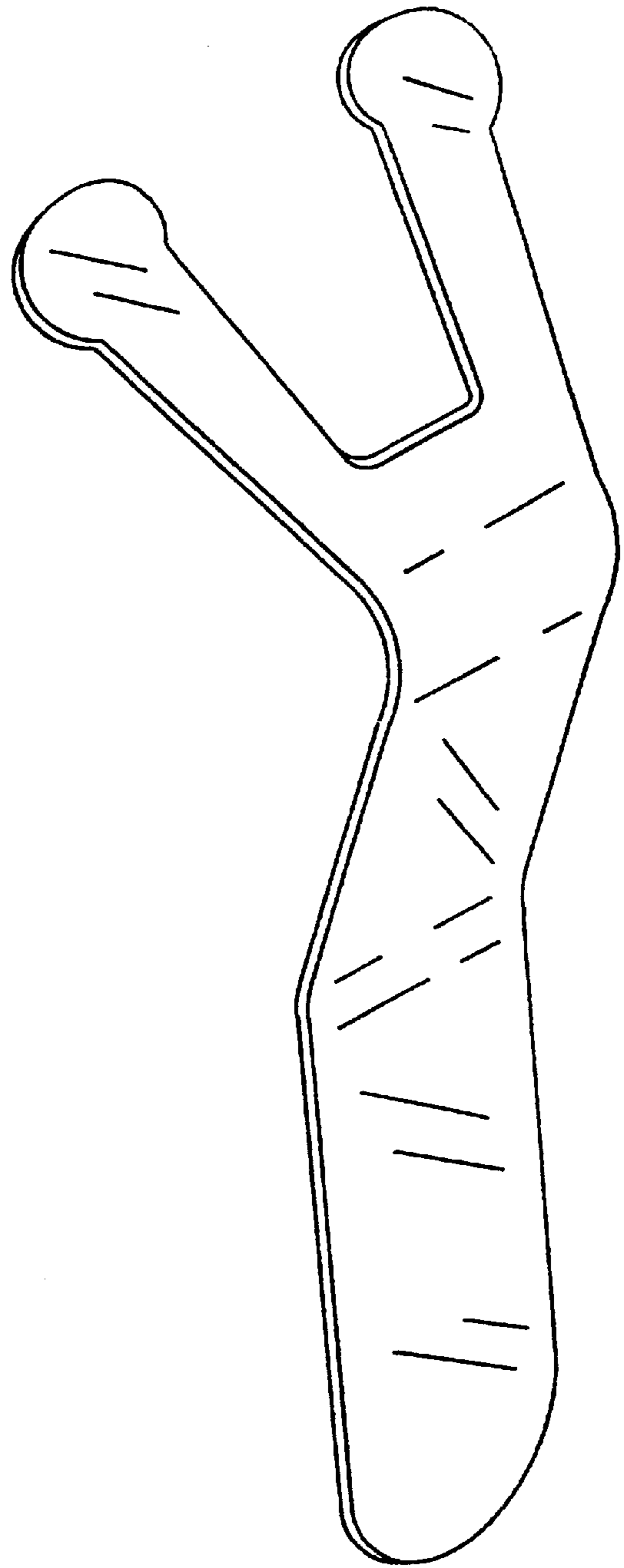


Fig. 3